

Overview of Sales Report 2014 - 2017

Record Count

337

↑ 17.0%

Total Sale

103.7K

↑ 9.6%

Total Profit

24.6K

↑ 20.9%

% Profit

23.72%

↑ 10.3%

Total Quantity

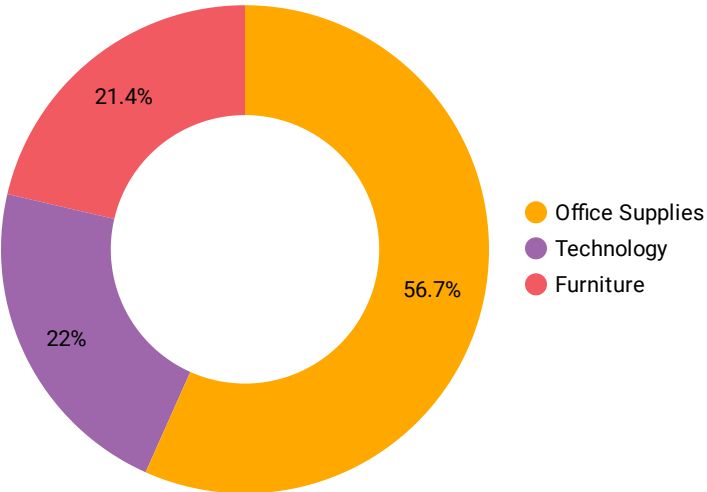
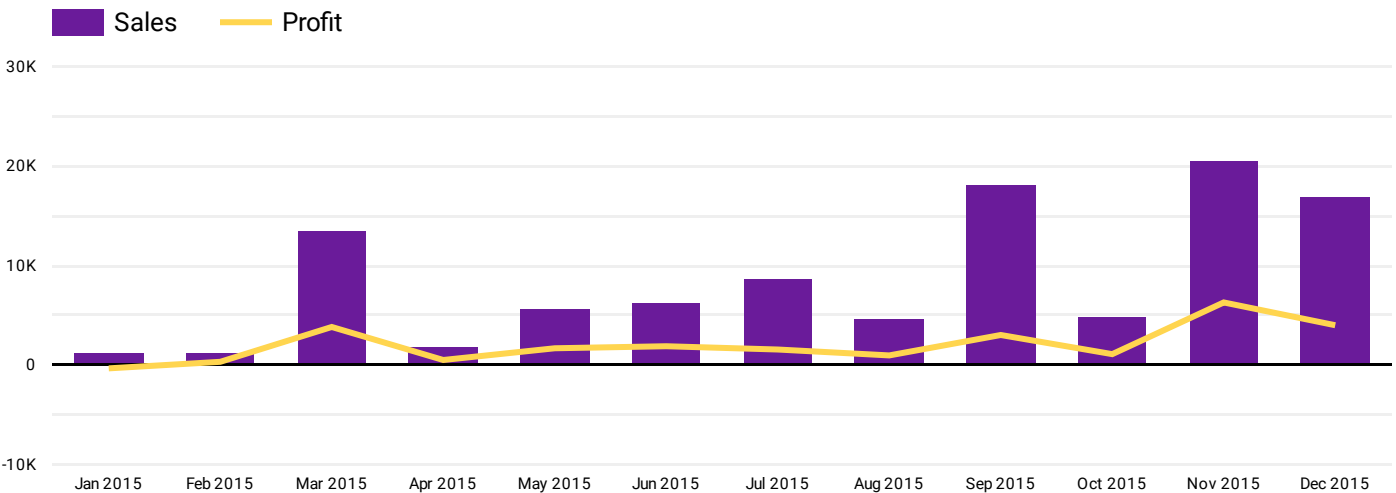
1,241

↑ 13.1%

Jan 1, 2015 - Dec 31, 2015

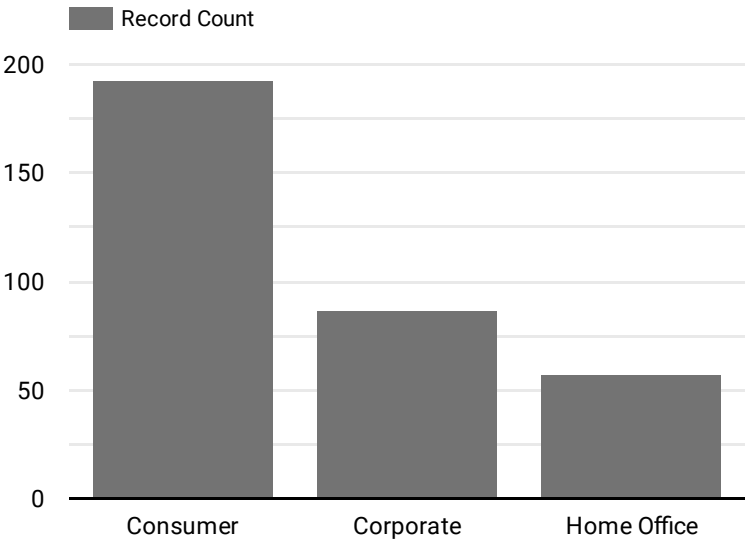
State: Washington, New York

(2)



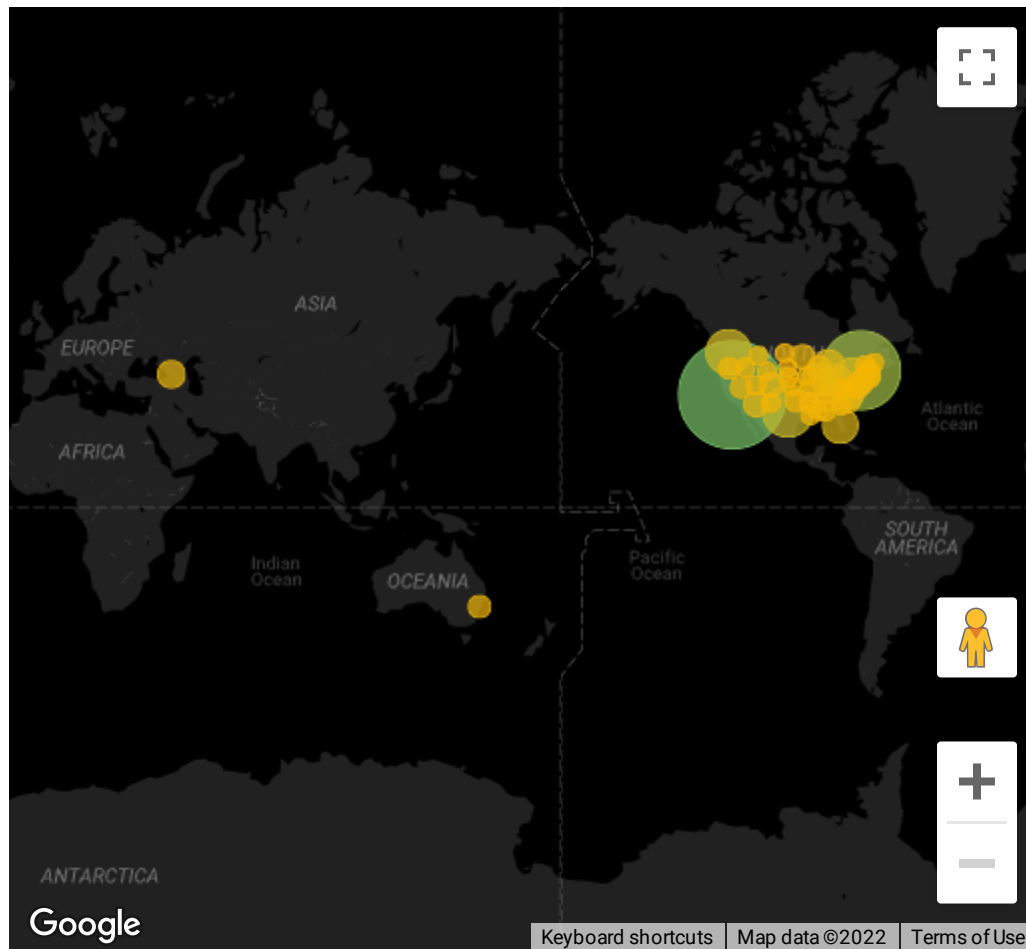
	Custo...	Po...	Sta...	City	Record Count ▾	Avg ...	Avg P...
1.	Naresj ...	100...	New...	New ...	10	338.56	80.01
2.	Peter Fu...	100...	New...	New ...	10	767.82	54.33
3.	Tamara ...	130...	New...	Aubu...	6	32.21	7.46
4.	Tamara ...	981...	Was...	Seattle	5	842.13	119.62
5.	Dave H...	100...	New...	New ...	5	289.13	91.31
6.	Andy Ge...	100...	New...	New ...	5	130.95	-16.14
7.	Valerie ...	100...	New...	New ...	5	444.01	168.39

1 - 100 / 172



Overview of Sales Report 2014 - 2017

Segment



Sales 919.91 • ● 457,687.63

Sales 919.91 457,687.63

