

GEZİNOMİ ÖZET RAPOR

Yıl

Seasons

2007

High

3.63M

Toplam Ödeme

59K

Toplam Checkin Sayısı

2016

Low

2017

2018

2019

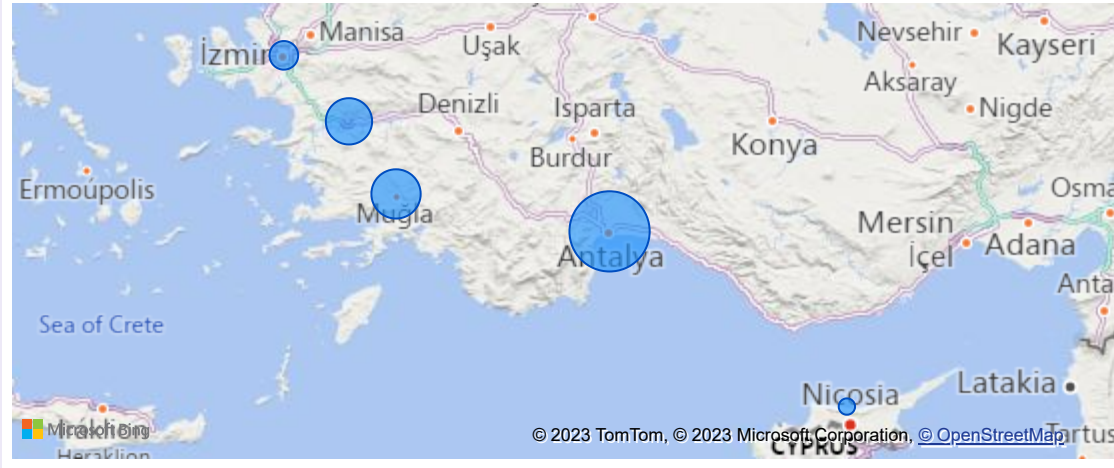
2020

2021

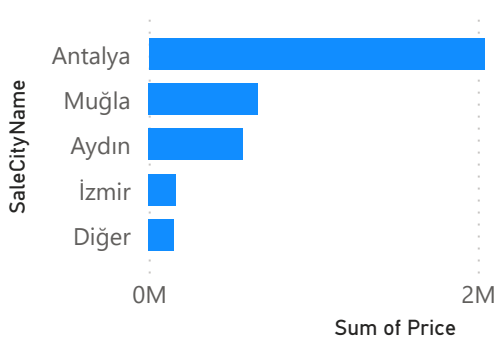
2022

2023

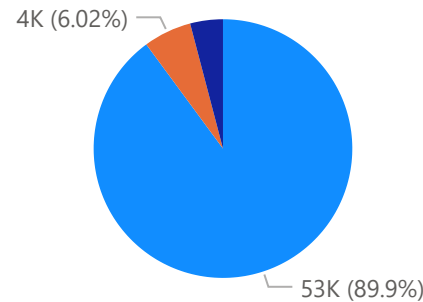
Şehirlere göre toplam ödeme



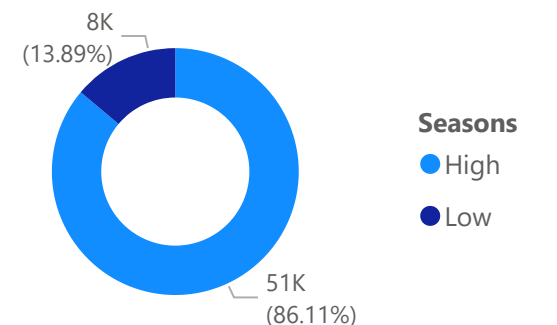
Şehirlere göre Toplam Fiyat



Konsepte göre checkin sayısı



Sezona göre checkin sayısı



SaleCityName	2007	2016	2017	2018	2019	2020	2021	2022	2023	Total
Antalya	0.05	71.40	72.63	66.99	82.84	55.41	62.45	65.08	117.45	64.52
Aydın		73.07	53.52	42.17	51.64	26.69	56.68	56.42	125.43	53.86
Diğer		60.26	50.22	47.56	62.75	44.77	43.22	36.51	70.79	47.71
Girne		68.25	58.53	56.85	54.57	40.24		94.24		59.48
İzmir		72.01	59.81	54.63	68.71	68.87	52.66	71.12	45.31	66.27
Muğla		83.27	73.29	63.63	83.46	65.93	65.83	53.78	93.66	62.46
Total	0.05	71.55	67.32	60.66	76.38	52.44	60.97	60.93	85.63	61.35

Günlere göre Ortalama Fiyat ve Checkin Sayısı

