

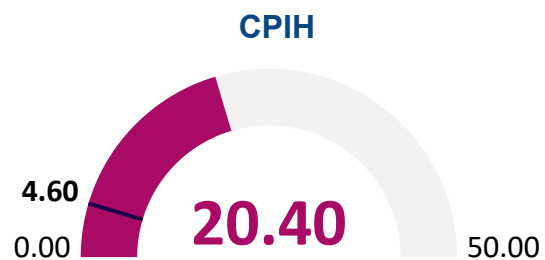
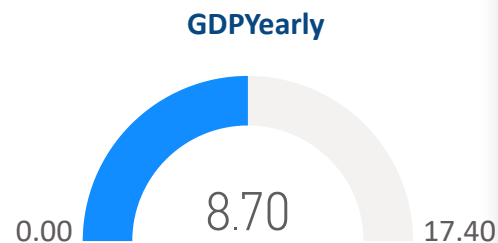
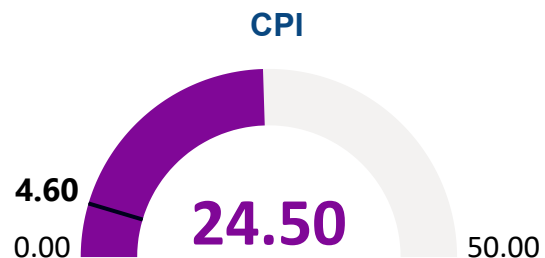
ANALYSING INFLATION AND RECESSION IN THE UK

Year

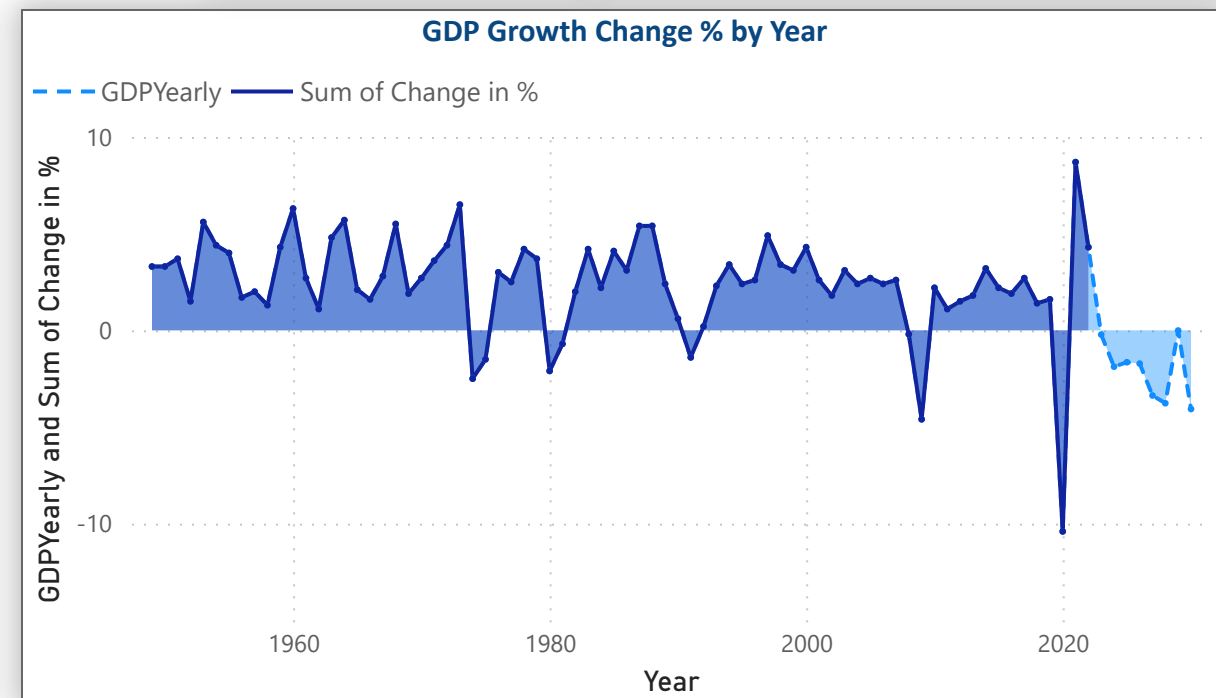
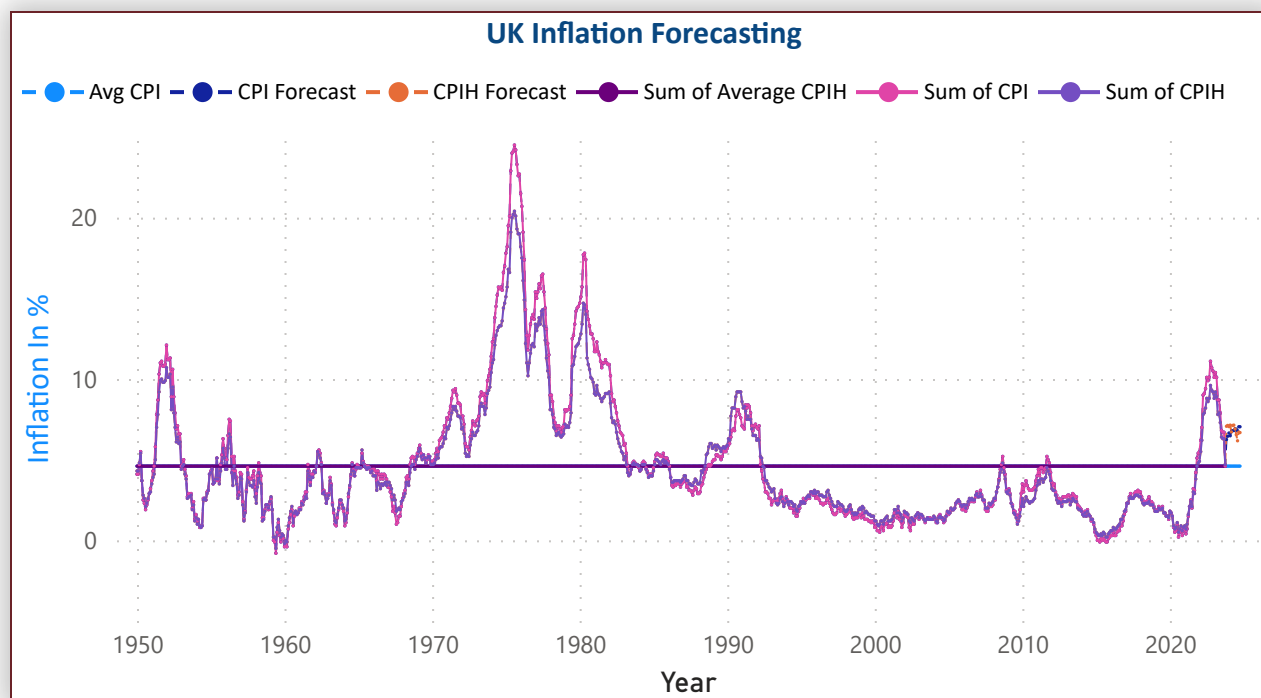
CPI

CPIH

GDP Growth %



GDP Yearly Growth		UK Inflation from 1950			
Year	GDPYearly	Year	CPI %	CPIH %	Avg CPI
	-1.40	1950	5.50	5.40	4.60
1949	3.30	1951	11.10	10.00	4.60
1950	3.30	1952	12.10	10.70	4.60
1951	3.70	1953	5.00	4.70	4.60
1952	1.50	1954	4.10	4.10	4.60
1953	5.60	1955	6.30	5.70	4.60
1954	4.40	1956	7.50	6.60	4.60
		1957	4.50	4.20	4.60
Average	8.70	Average	24.50	20.40	4.60



ANALYSING INFLATION AND RECESSION IN THE UK

Year

All

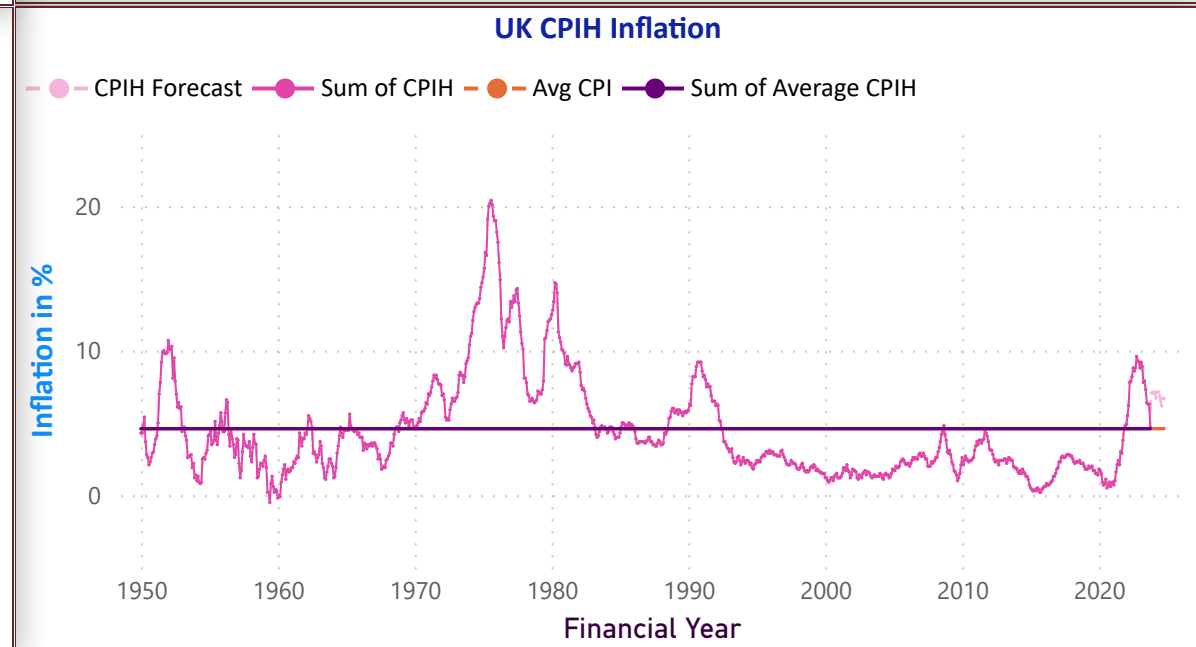
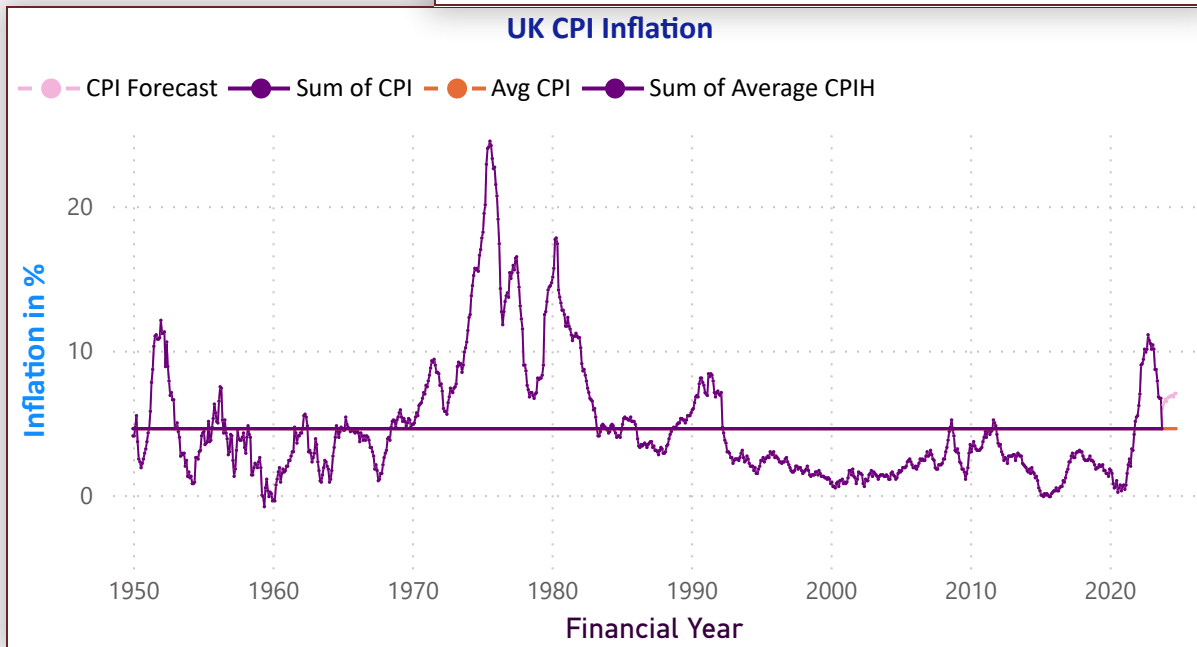
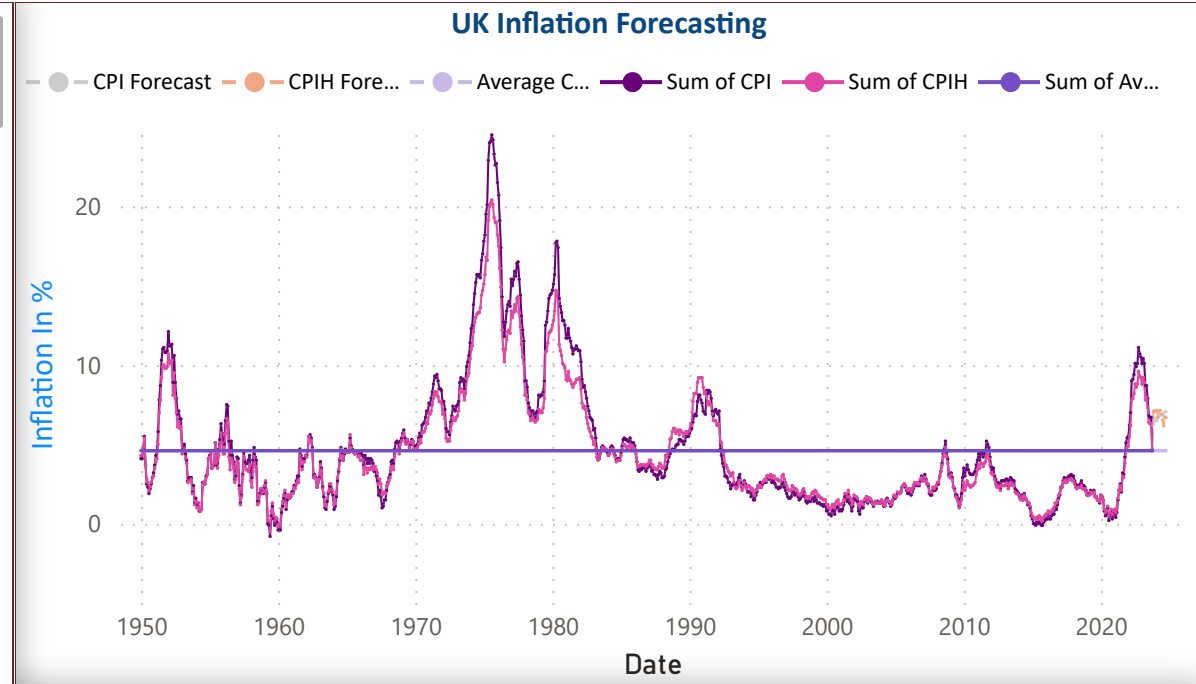
CPI

All

CPIH

All

Year	CPI %	CPIH %	AvgCPI
1950	5.50	5.40	4.60
1951	11.10	10.00	4.60
1952	12.10	10.70	4.60
1953	5.00	4.70	4.60
1954	4.10	4.10	4.60
1955	6.30	5.70	4.60
1956	7.50	6.60	4.60
1957	4.50	4.20	4.60
1958	4.80	4.20	4.60
1959	2.60	2.70	4.60
1960	1.90	2.10	4.60
1961	4.70	4.30	4.60
1962	5.60	5.50	4.60
Average	24.50	20.40	4.60



ANALYSING INFLATION AND RECESSION IN THE UK

Years ▼

All ▼

Quarter ▼

All ▼

GDP Growth % ▼

All ▼



Yearly GDP Growth		Quarterly GDP Growth	
Year	GDPYearly	Year	GDPQuarterly
	-1.40	1955	2.00
1949	3.30	1956	1.10
1950	3.30	1957	1.90
1951	3.70	1958	2.20
1952	1.50	1959	2.50
1953	5.60	1960	2.50
1954	4.40	1961	1.60
1955	4.00	1962	0.90
1956	1.70	1963	4.30
Average	8.70	Total	16.80

