

# Cucumber Report

Jan 14, 2024, 6:34:50 PM

Start : Jan 14, 6:34:44.608 PM

End : Jan 14, 6:34:44.814 PM

Duration : 0.206 s

Features

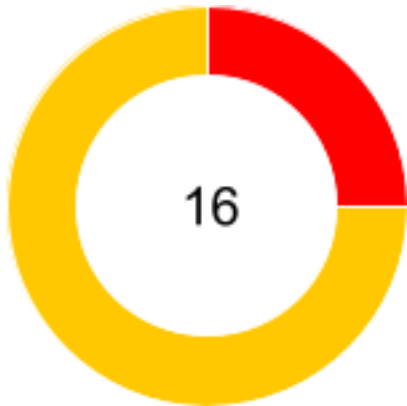
Scenarios

Steps

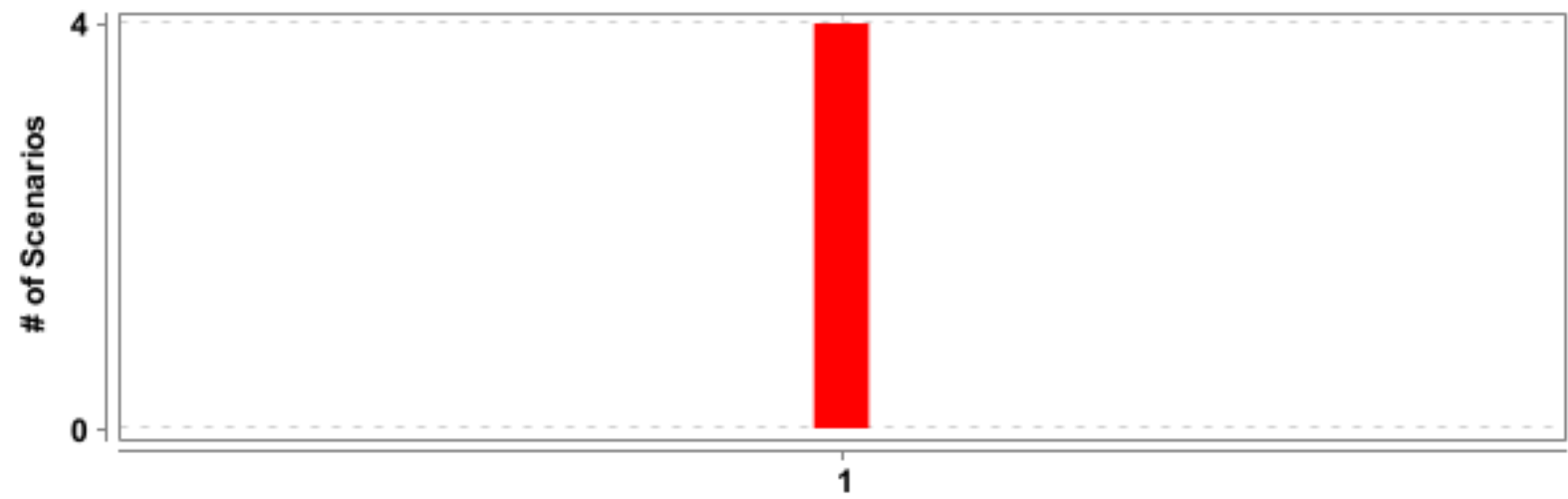
PASSED - 0  
FAILED - 1  
SKIPPED - 0

PASSED - 0  
FAILED - 4  
SKIPPED - 0

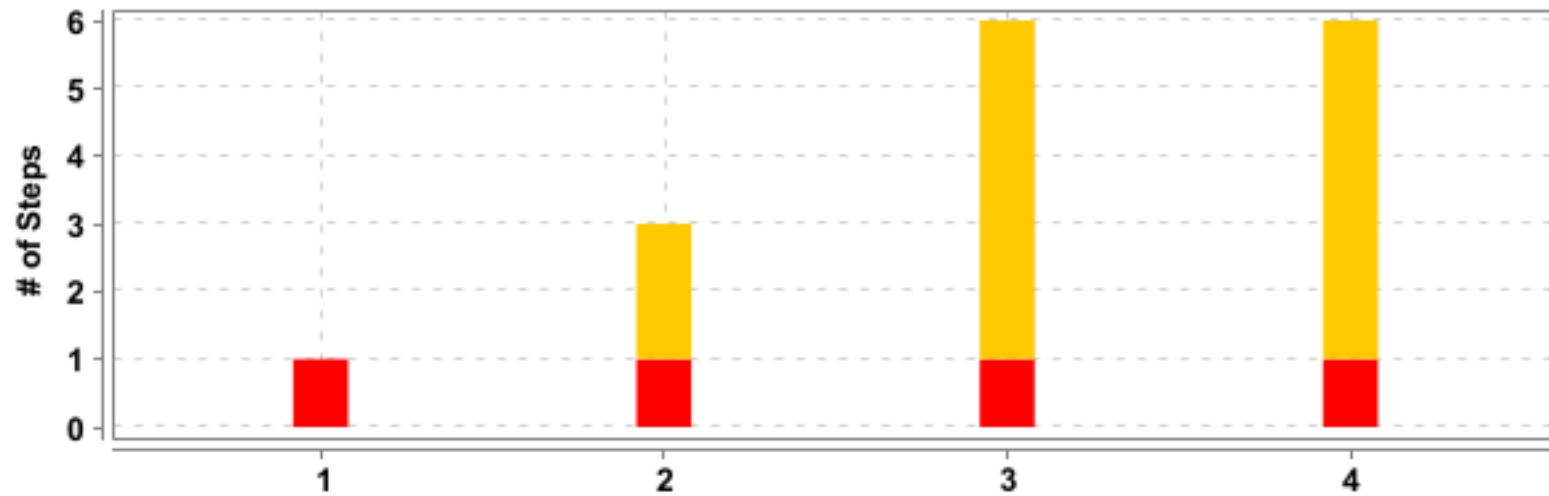
PASSED - 0  
FAILED - 4  
SKIPPED - 12



Feature		Scenario				Step			
Name	Duration	T	P	F	S	T	P	F	S
<u>Test the HRM Application</u>	0.206 s	4	0	4	0	16	0	4	12


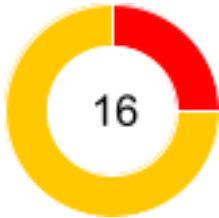


#	Feature Name	T	P	F	S	Duration
1	<u>Test the HRM Application</u>	4	0	4	0	0.206 s

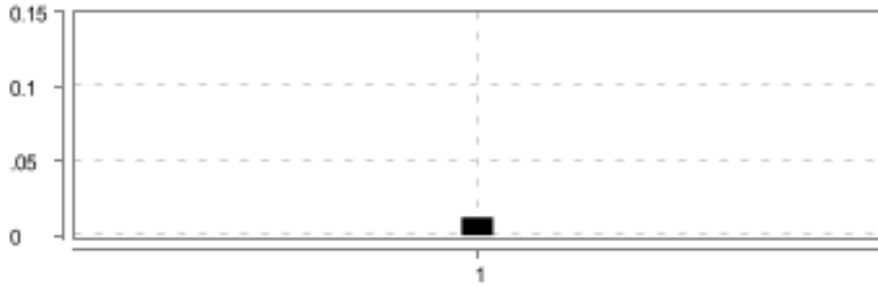



#	Feature Name	Scenario Name	T	P	F	S	Duration
1	<u>Test the HRM Application</u>	<u>Test The Brower Functionality</u>	1	0	1	0	0.027 s
2	<u>Test the HRM Application</u>	<u>Test The Login Functionality</u>	3	0	1	2	0.010 s
3	<u>Test the HRM Application</u>	<u>PIM Page Functionality</u>	6	0	1	5	0.013 s
4	<u>Test the HRM Application</u>	<u>PIM Page Functionality</u>	6	0	1	5	0.015 s

## Test the HRM Application

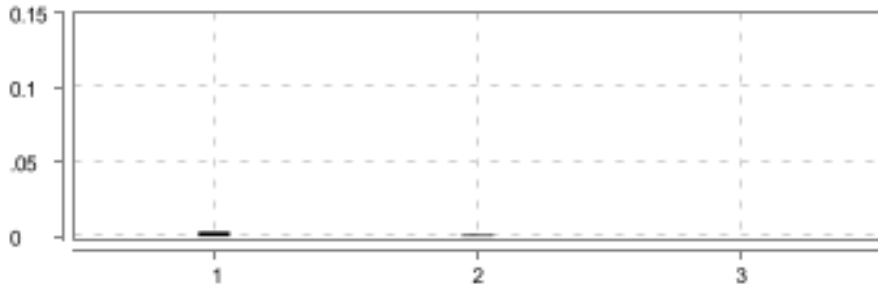

<b>FAILED</b>	DURATION - 0.206 s	Scenarios Total - 4 Pass - 0 Fail - 4 Skip - 0		Steps Total - 16 Pass - 0 Fail - 4 Skip - 12	
/ 6:34:44.608 PM // 6:34:44.814 PM /					

## Test The Brower Functionality

<b>FAILED</b>	DURATION - 0.027 s		Steps Total - 1 Pass - 0 Fail - 1 Skip - 0	
/ 6:34:44.620 PM // 6:34:44.647 PM /				
Test the HRM Application				

#	Step / Hook Details	Status	Duration
1	Given user enter the "chrome" browser and open login url	FAILED	0.012 s
	Step undefined		

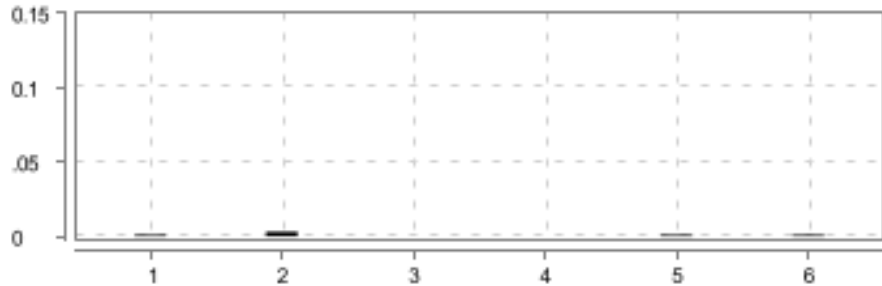
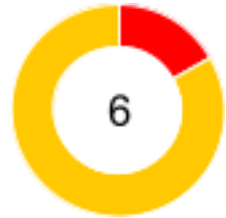
## Test The Login Functionality

<b>FAILED</b>	DURATION - 0.010 s		Steps Total - 3 Pass - 0 Fail - 1 Skip - 2	
/ 6:34:44.692 PM // 6:34:44.702 PM /				
Test the HRM Application				

#	Step / Hook Details	Status	Duration
1	When User Enter The Valid Credential and Login The URL	FAILED	0.003 s

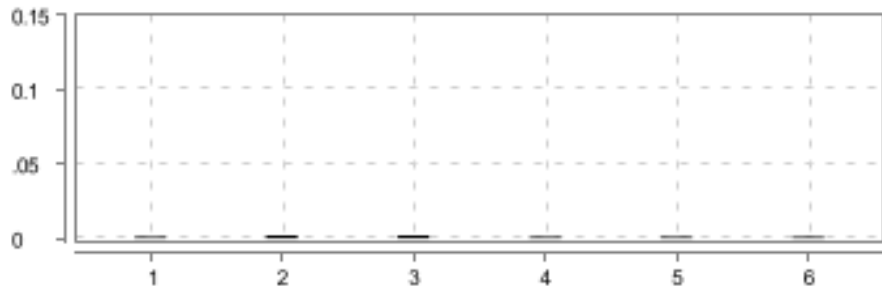

#	Step / Hook Details	Status	Duration
	Step undefined		
2	Then User Validate Title	SKIPPED	0.001 s
3	And User Validate the URL	SKIPPED	0.000 s

### PIM Page Functionality

<div>FAILED</div> <div>DURATION - 0.013 s</div>		<div></div>	<div>Steps</div> <div>Total - 6</div> <div>Pass - 0</div> <div>Fail - 1</div> <div>Skip - 5</div>	<div></div>
/ 6:34:44.747 PM // 6:34:44.760 PM /				
Test the HRM Application				

#	Step / Hook Details	Status	Duration
1	When User Click On PIM Link	FAILED	0.001 s
	Step undefined		
2	And User validate url by using url	SKIPPED	0.003 s
	PIM		
3	And User click on addemployee link and enter "Ganesh","Mahadik" and click on save button	SKIPPED	0.000 s
4	And Capture the Employee ID and Click on Search button	SKIPPED	0.000 s
5	And Select the search search employee and click on delete	SKIPPED	0.001 s
6	And Validate user is Deleted or not	SKIPPED	0.001 s

### PIM Page Functionality

<div>FAILED</div> <div>DURATION - 0.015 s</div>		<div></div>	<div>Steps</div> <div>Total - 6</div> <div>Pass - 0</div> <div>Fail - 1</div> <div>Skip - 5</div>	<div></div>
<div>/ 6:34:44.799 PM // 6:34:44.814 PM /</div>				
<div>Test the HRM Application</div>				

#	Step / Hook Details	Status	Duration
1	When User Click On PIM Link	FAILED	0.001 s
	Step undefined		
2	And User validate url by using url	SKIPPED	0.002 s
	PIM		
3	And User click on addemployee link and enter "Ravi","Shinde" and click on save button	SKIPPED	0.002 s
4	And Capture the Employee ID and Click on Search button	SKIPPED	0.001 s
5	And Select the search search employee and click on delete	SKIPPED	0.001 s
6	And Validate user is Deleted or not	SKIPPED	0.001 s