



Story

Layout

Story 1

Add a caption

New story point

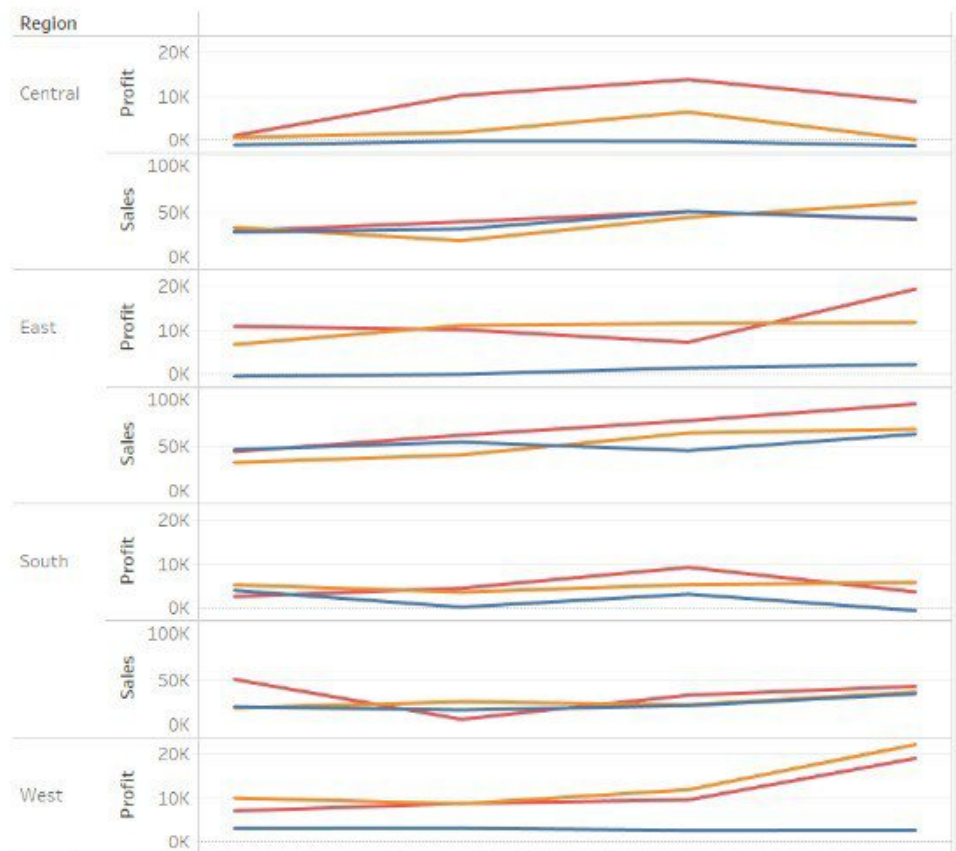
Blank Duplicate

- Sheet 2
- Sheet 3
- Sheet 4
- Sheet 1

Drag to add text

Show title

Size
Story (1016 x 964)



Category
Furniture
Office Supplies
Technology



Story Layout

New story point

Blank

Duplicate

Sheet 2

Sheet 3

Sheet 4

Sheet 1

Drag to add text

Show title

Size

Story (1016 x 964)

Story 2

Add a caption





Add a caption












- Consumer
- Corporate
- Home Office

Profit

45K
40K
35K
30K
25K
20K
15K
10K
5K

A Drag to add text

Size

 Data Source
  Sheet 2
  Sheet 3
  Sheet 4
  Sheet 1
  Story 1
  Story 2
  Story 3
  Story 4
 



Story

Layout

Story 4

Add a caption

New story point

Blank

Duplicate

Sheet 2

Sheet 3

Sheet 4

Sheet 1

Drag to add text

Show title

Size

Story (1016 x 964)

State

California
New York
Washington
Michigan
Virginia
Indiana
Georgia
Kentucky
Minnesota
Delaware
New Jersey
Wisconsin
Rhode Island
Maryland
Massachusetts
Missouri
Alabama
Oklahoma
Arkansas
Connecticut
Nevada
Mississippi
Utah
Vermont
Louisiana
Nebraska
Montana
South Carolina
New Hampshire
Iowa
New Mexico
District of Columbia
Kansas
Idaho
Maine

-25,729

Average

Office Supplies had
lowest profit in
2016
Technology
outperformed in
every year