

# Credit Card Transaction Report

Q4

Q3

Q2

Q1

Week\_Start\_Date

All

Revenue

55M

Intrest Earned

7.8...

Tran Amt

45M

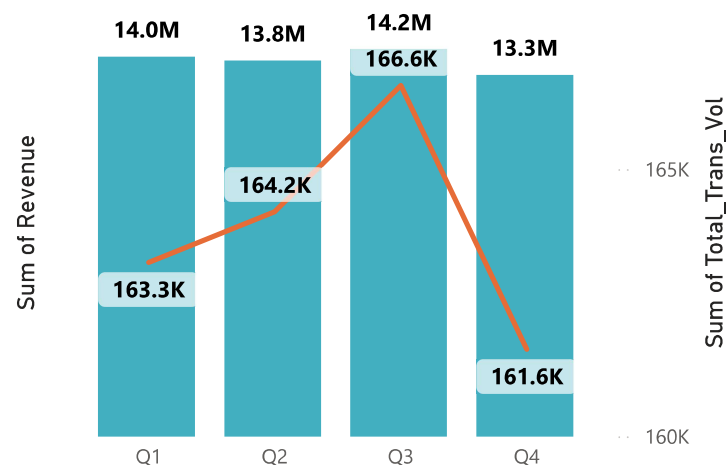
Trans volu

65...

Card_Category	Sum of Revenue	Sum of Total_Trans_Amt	Sum of Interest_Earned
Blue	46139398	36957875	64,95,887.74
Silver	5586332	4586746	8,12,081.28
Gold	2454072	2024078	3,73,784.16
Platinum	1135608	953314	1,61,629.05
Total	55315410	44522013	78,43,382.23

Qtr Revenue and Transaction count

Sum of Revenue Sum of Total\_Trans\_Vol



med

Low

High

Silver

Gold

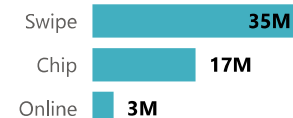
Blue

Platinum

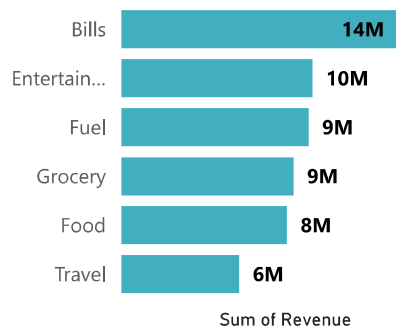
F

M

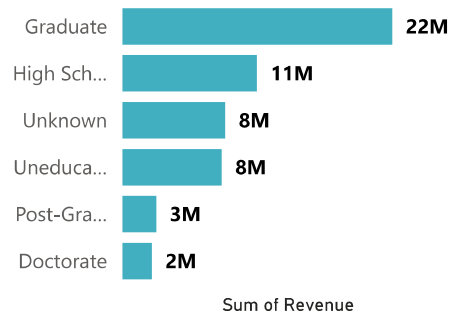
Revenue by Card Uses



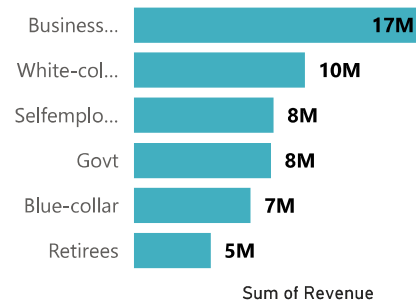
Revenue by Exp Type



Revenue by Education Type



Revenue by Job Type



Revenue by Card Category

