

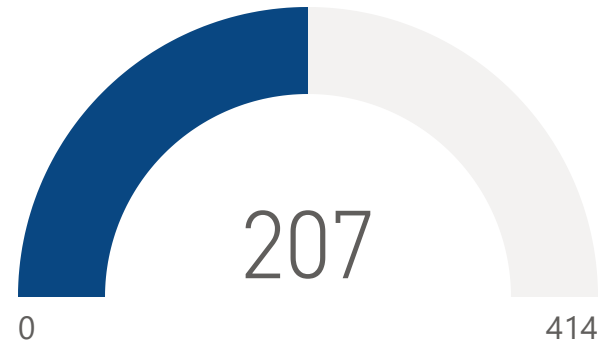
Country of Origin

- ☐ Brazil
- ☐ Colombia
- ☐ Costa Rica
- ☐ El Salvador
- ☐ Ethiopia
- ☐ Guatemala
- ☐ Honduras
- ☐ Indonesia
- ☐ Kenya
- ☐ Laos
- ☐ Madagascar
- ☐ Mexico
- ☐ Myanmar
- ☐ Nicaragua

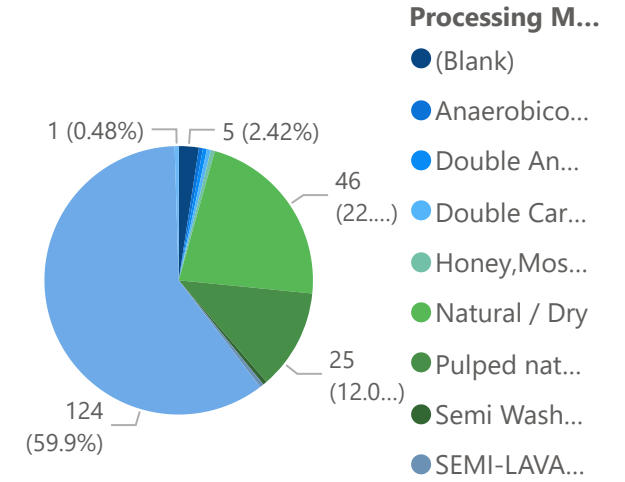
Harvest Year

- ☐ 2017 / 2018
- ☐ 2018 / 2019
- ☐ 2021
- ☐ 2021 / 2022
- ☐ 2022

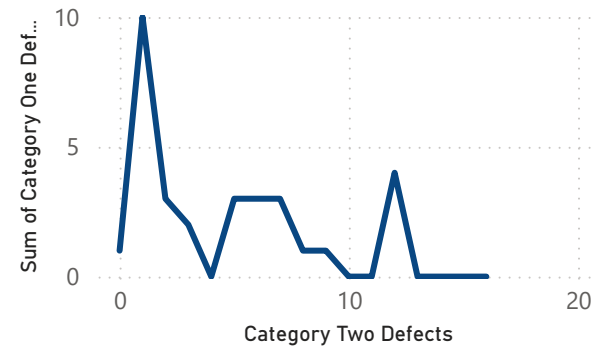
Count of Grading Date and Count of Grading Date



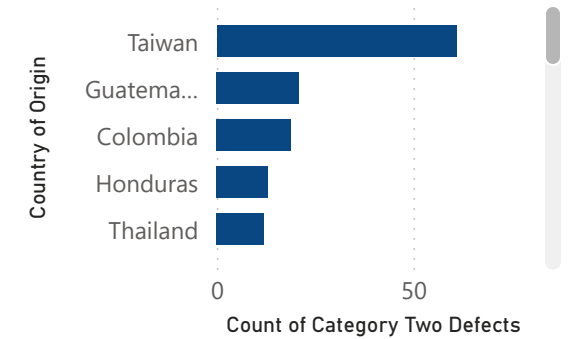
Count of Country of Origin by Processing Method



Sum of Category One Defects by Category Two Defects



Count of Category Two Defects by Country of Origin



8.50

Max of Flavor

28

Sum of Category One Defects

202

Count of Processing Method

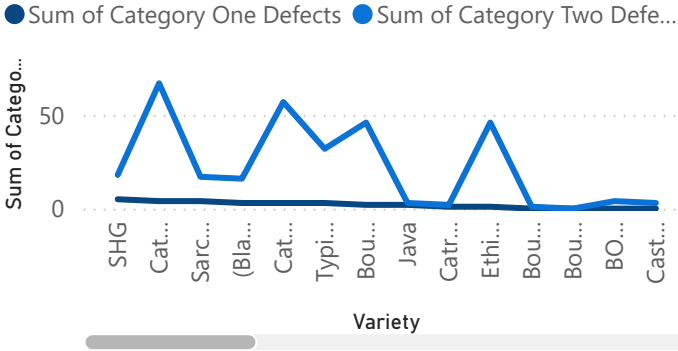
16

Max of Category Two Defects

466

Sum of Category Two Defects

Sum of Category One Defects and Sum of Category Two Defects by Variety



- Harvest Year
- ☐ 2017 / 2018
 - ☐ 2018 / 2019
 - ☐ 2021
 - ☐ 2021 / 2022
 - ☐ 2022
 - ☐ 2022 / 2023

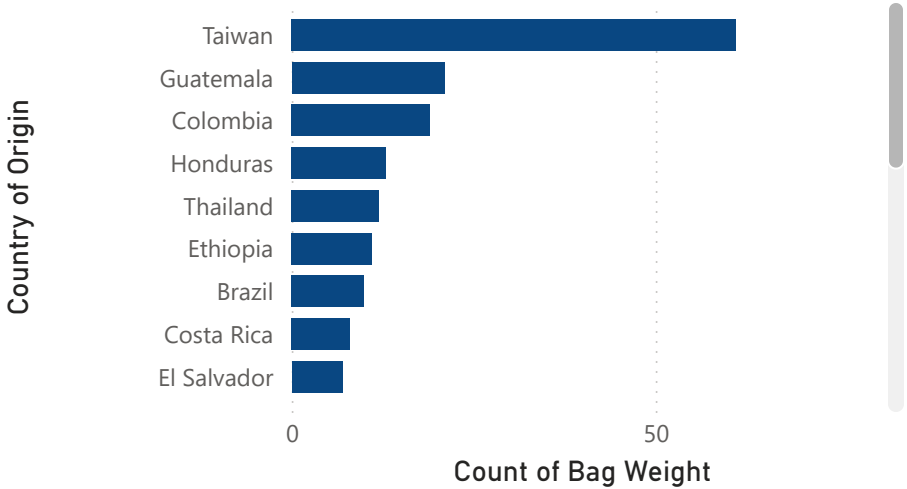
- Country of Ori...
- ☐ Brazil
 - ☐ Colombia
 - ☐ Costa Rica
 - ☐ El Salvador
 - ☐ Ethiopia
 - ☐ Guatemala

- In-Country Partner
- ☐ ASOCIACIÃ“N CO...
 - ☐ AsociaciÃ³n de C...
 - ☐ Asociacion Nacio...
 - ☐ Barista and Coffe...
 - ☐ Blossom Valley In...
 - ☐ Brazil Specialty C...

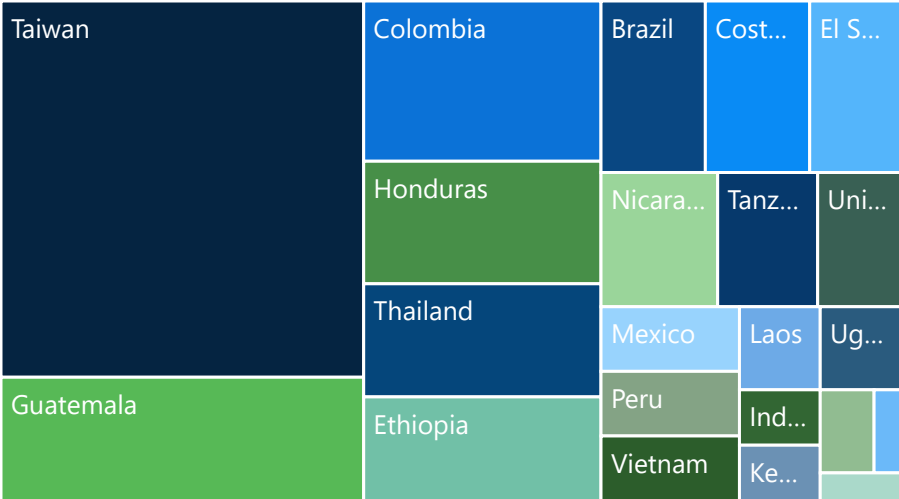
- Color
- ☐ blue-green
 - ☐ bluish-green
 - ☐ brownish-green
 - ☐ brownish
 - ☐ green
 - ☐ greenish

Processing Method	Sum of Total Cup Points	Sum of Acidity	Sum of Aftertaste	Sum of Aroma	Sum of Balance	Sum of Body	Sum of Clean Cup	Sum of Flavor
Washed / Wet	10,372.07	952.19	940.32	955.79	947.45	947.80	1240	958.1
Natural / Dry	3,850.22	353.21	349.84	355.66	351.52	351.35	460	356.1
Pulped natural / honey	2,088.80	191.91	190.16	191.82	190.35	190.43	250	193.1
	422.09	39.33	38.42	39.33	38.66	38.25	50	39.1
Anaerobico 1000h	83.25	7.67	7.58	7.67	7.58	7.58	10	7.1
Double Anaerobic Washed	89.33	8.58	8.42	8.58	8.42	8.25	10	8.1
Double Carbonic Maceration / Natural	84.75	7.92	7.75	7.83	7.83	7.67	10	7.1
Honey,Mossto	87.08	8.25	8.08	8.33	7.92	7.92	10	8.1
Semi Washed	87.42	8.17	8.08	8.33	8.17	7.92	10	8.1
Total	17,327.26	1,591.89	1,573.15	1,598.26	1,582.32	1,581.67	2070	1,603.1

Count of Bag Weight by Country of Origin



Count of Variety by Country of Origin



Count of Bag Weight by Country of Origin

