
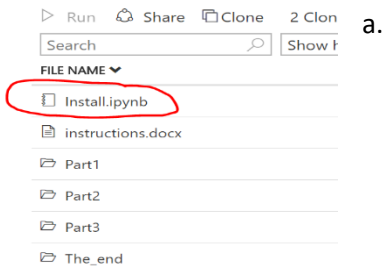


Instructions

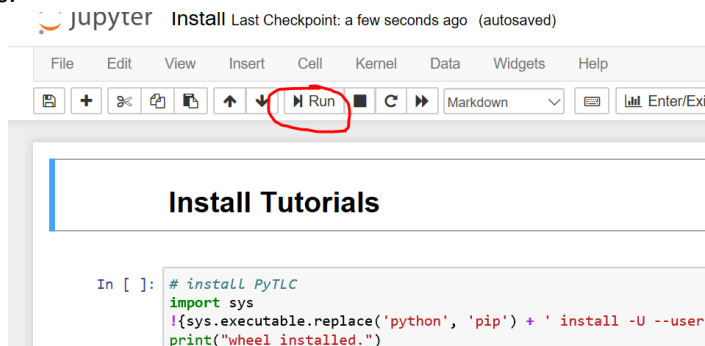
1. Navigate to <https://notebooks.azure.com/pytlc/libraries/mlads2018>
2. Click “Clone” button as in pic below:



3. Follow wizard to create a **free** signin/signup using any Microsoft account (corporate, Outlook , Xbox etc.)
4. Click on “Install.ipynb”



5. This should start your notebook, check its Python 3.6 and run “Install PyTLC” cell. Installation might take few minutes.



- a.
6. Issues? Raise your hand
7. While installation running pls go to folder Part1/ and start intro tutorial:

