



Innovate & Elevate

A Brief Overview of **Next-Gen Solutions**

Presented by: Innovate Ventures Team | 26 December 2025

The Problem: An Urgent Gap

Users currently face **specific difficulty** which leads to **negative outcomes** like lost time and high costs.

Evidence: Market data reveals 85% of businesses report inefficiency in current solutions.



Why Now? The Impact of Innovation

Efficiency Leap

Save up to 40% in operational time and effort.

Economic Value

Unlock potential for 25% revenue growth and significant cost reductions.

Enhanced Experience

Transform daily workflows for superior user satisfaction.



Market Insights & Opportunity

Target Audience

Early adopters, tech-savvy businesses, and enterprise clients seeking scalable solutions.

Market Size

£50 Billion TAM in the next 3 years.



Competitor Analysis

Solution	Feature A	Feature B
Competitor X	Weak	Absent
Competitor Y	Moderate	Limited
Our Solution	Strong	Robust

Key Insight

Our research shows that 70% of users are dissatisfied with current data analytics features.

Exploring Diverse Solutions

1

Automated Processes

Streamlining repetitive tasks for increased efficiency.

2

Mobile-First Platform

Ubiquitous access and on-the-go functionality.

3

AI-Driven Analytics

Intelligent insights for informed decision-making.

4

IoT Integration


Seamless connectivity with physical devices.

5

Cloud Collaboration

Real-time teamwork and secure data sharing.

Our Chosen Path: The Superior Solution



We've selected **AI-Driven Analytics** for its transformative potential.

Unique Selling Point (USP)

Predictive intelligence and actionable insights, unparalleled in the market.

Core Value: This solution leverages AI to precisely address the data bottleneck identified in our problem statement.

Prototype: Bringing the Vision to Life

1

Real-time Dashboard

Instant overview of key metrics.

2

Predictive Modelling

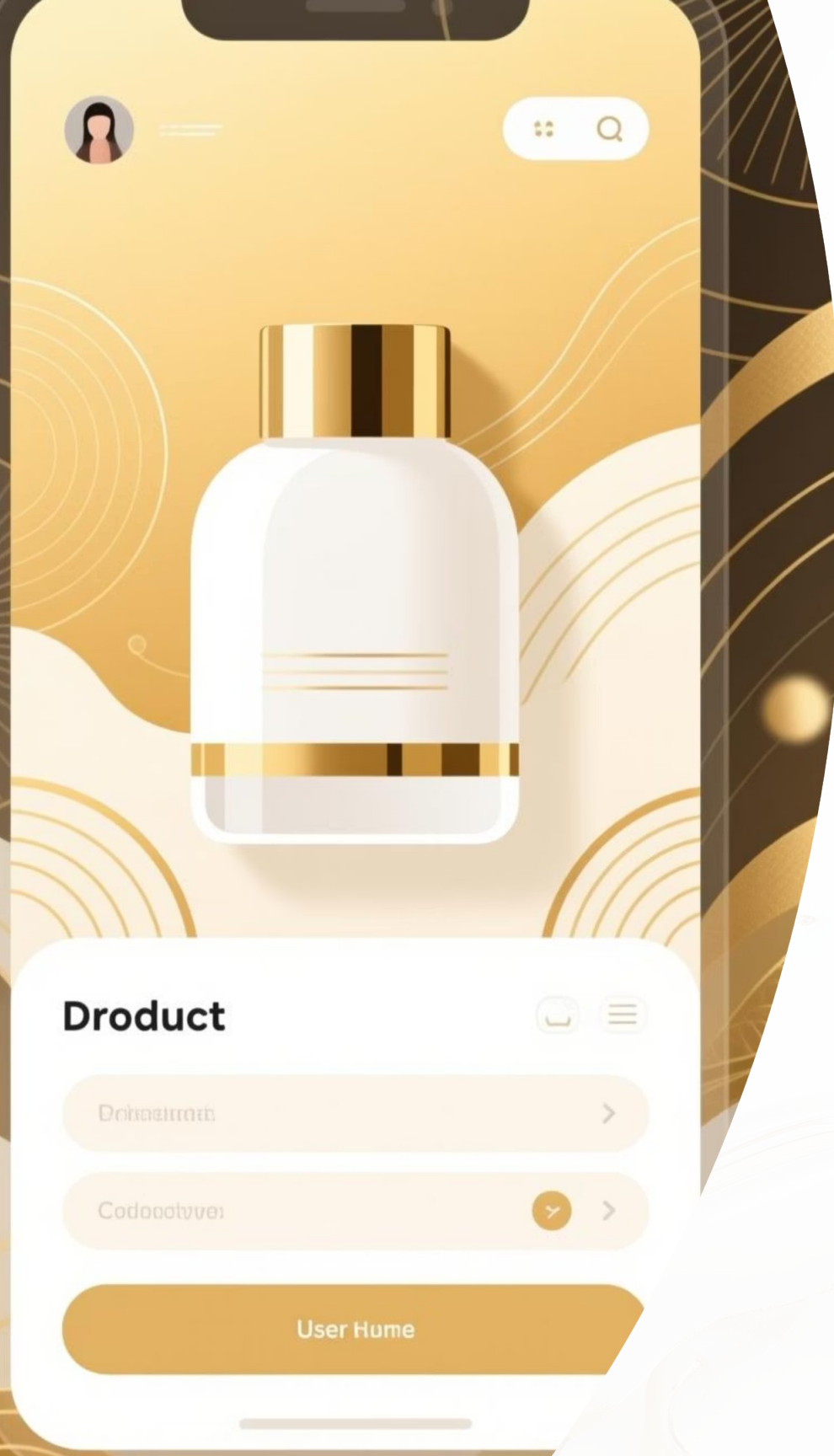
Forecasting future trends with high accuracy.

3

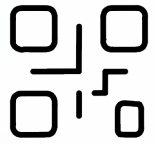
Automated Reporting

Scheduled delivery of customised reports.

Simplified User Flow: Data Ingestion → AI Processing → Insight Generation.

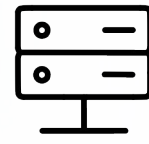


Technological Foundations



Frontend

React.js for a dynamic and responsive user interface.



Backend

Node.js with Python for robust data processing and API management.



Database

PostgreSQL for scalable and secure data storage.



Cloud Services

AWS for global infrastructure and flexible scaling.

These selections ensure **scalability, security, and high performance**.



Our Development Arsenal

1

Design & Prototyping

Figma for collaborative UI/UX design.

2

Project Management

Jira & GitHub for agile workflow and version control.

3

Testing & Quality

Selenium & Postman for rigorous validation.

4

Communication

Slack & Discord for seamless team collaboration.

Conclusion & Forward Momentum

Our project delivers an unparalleled solution to critical market gaps, driving efficiency and innovation.

Future Roadmap

Phase 2: Beta testing and user feedback integration. Phase 3: Market launch and continuous feature expansion.

Next Steps

We welcome your questions and look forward to discussing our journey further.