

Daily Operation Dashboard

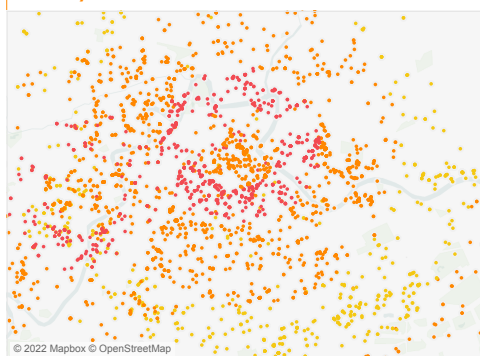
2019-08-21 to 20..

GMV	Shop net revenue	Impression Count	Visit count	invalid order count	Order count	Shop subsidy	Platform subsidy	Cpc Total
2,864,397	1,032,072	3,237,904	257,465	670	49,431	1,518,971	174,071	104,352

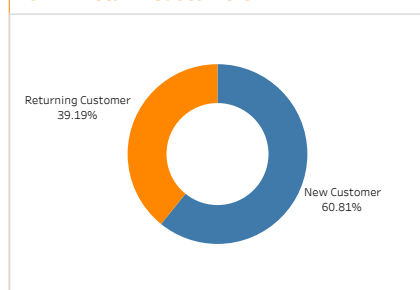
Operation Details

Day of Date	GMV	Shop net...	Impressi...	Visit count	invalid or...	Valid ord...	Order co...	Shop sub...	Platform ..	Cpc Total
August 21, 2019	0	0			0	0		0	0	
August 22, 2019	0	0			0	0		0	0	
August 23, 2019	0	0			0	0		0	0	
August 24, 2019	0	0			0	0		0	0	
August 25, 2019	0	0			0	0		0	0	
August 26, 2019	0	0			0	0		0	0	
August 27, 2019	0	0			0	0		0	0	
August 28, 2019	0	0			0	0		0	0	
August 29, 2019	0	0			0	0		0	0	
August 30, 2019	0	0			0	0		0	0	
August 31, 2019	0	0			0	0		0	0	
September 1, 2..	0	0			0	0		0	0	
September 2, 2..	0	0			0	0		0	0	
September 3, 2..	0	0			0	0		0	0	
September 4, 2..	0	0			0	0		0	0	
September 5, 2..	0	0			0	0		0	0	
September 6, 2..	0	0			0	0		0	0	
September 7, 2..	0	0			0	0		0	0	

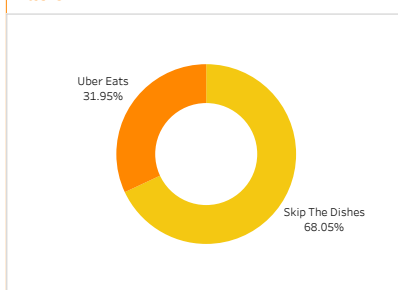
Delivery distribution




New & Return Customers



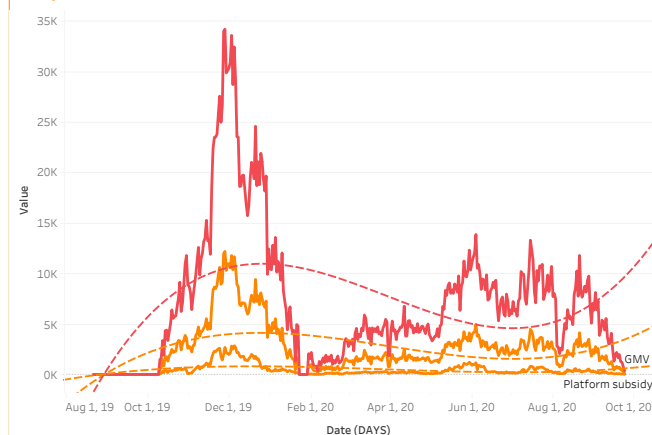
Platform



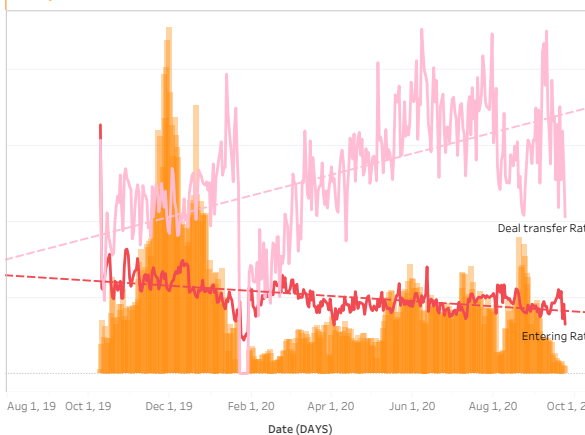
Shops



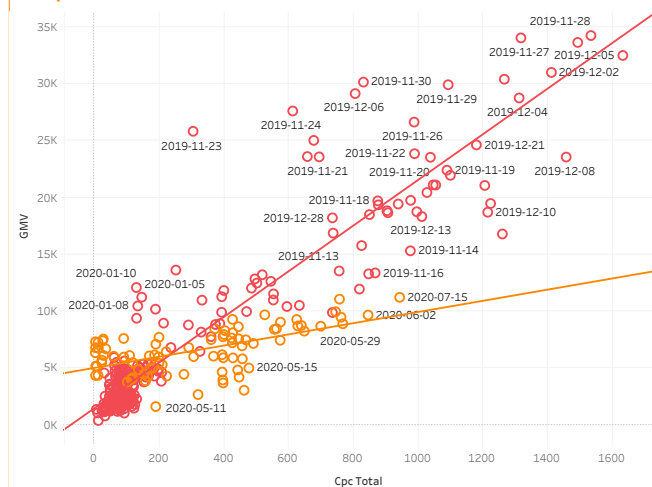
Daily Revenue



Daily Volume and Conversion Rate



Ads performance



Orders

