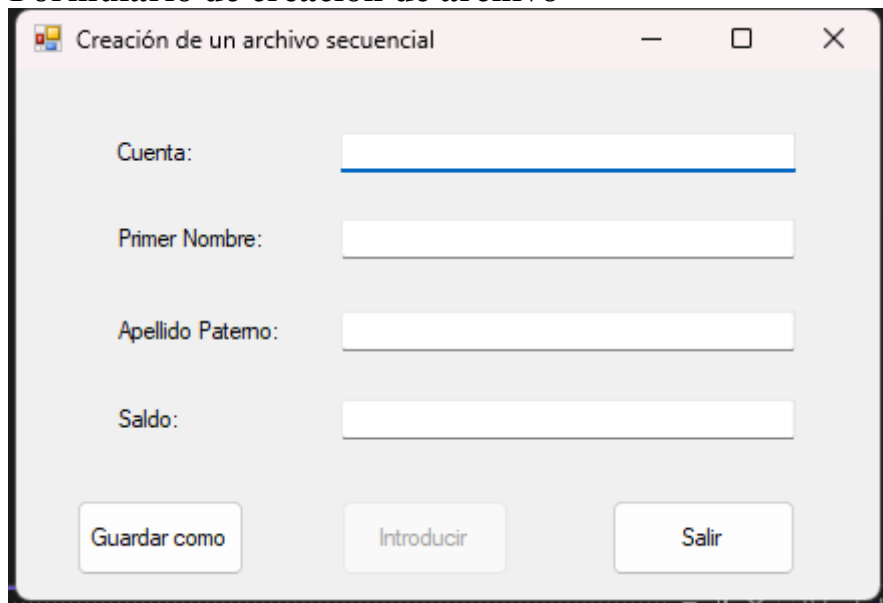


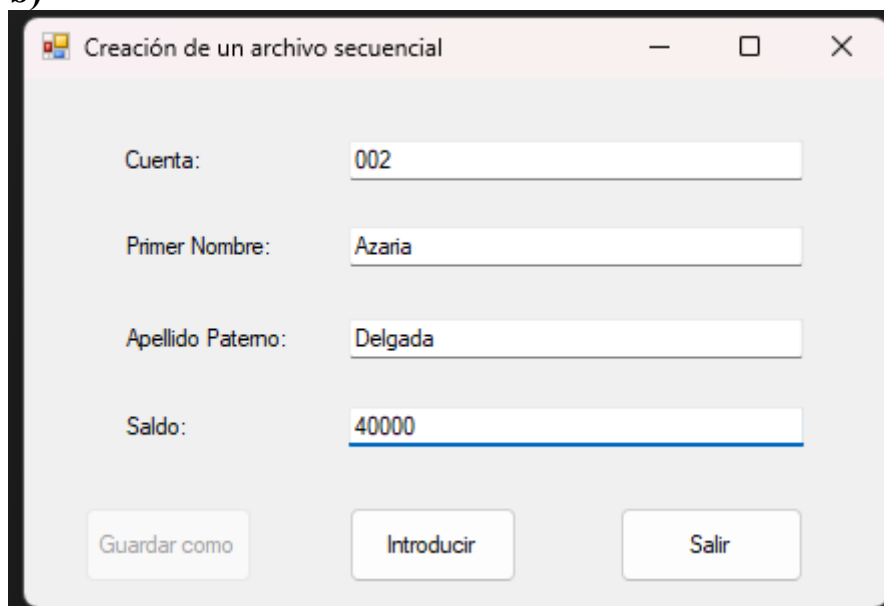
Creación de archivo

a) Formulario de creación de archivo



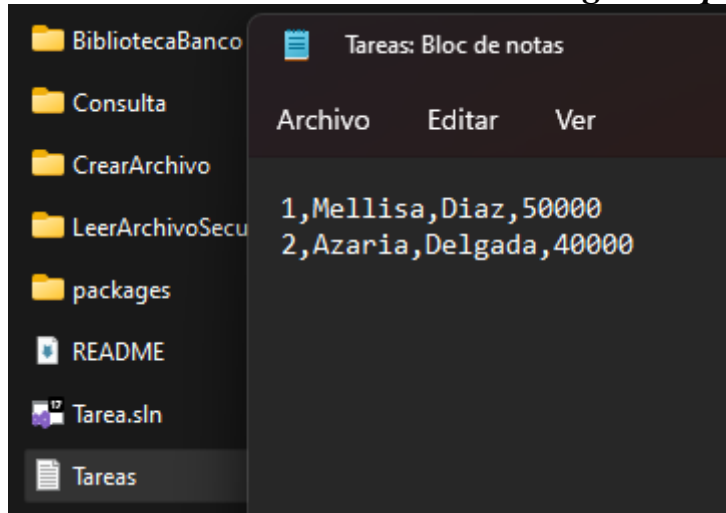
A screenshot of a Windows-style window titled "Creación de un archivo secuencial". The window has a light gray background and a title bar with standard minimize, maximize, and close buttons. Inside the window, there are four input fields arranged vertically, each with a label to its left: "Cuenta:", "Primer Nombre:", "Apellido Paterno:", and "Saldo:". All input fields are currently empty. At the bottom of the window, there are three buttons: "Guardar como", "Introducir", and "Salir".

b)



A screenshot of the same "Creación de un archivo secuencial" window, but now with data entered into the input fields. The "Cuenta:" field contains "002", the "Primer Nombre:" field contains "Azaria", the "Apellido Paterno:" field contains "Delgada", and the "Saldo:" field contains "40000". The "Guardar como" button is now disabled (grayed out), while the "Introducir" and "Salir" buttons remain active.

c) *En el documento de .txt están los 2 registros que se han hecho.*



Leer archivo

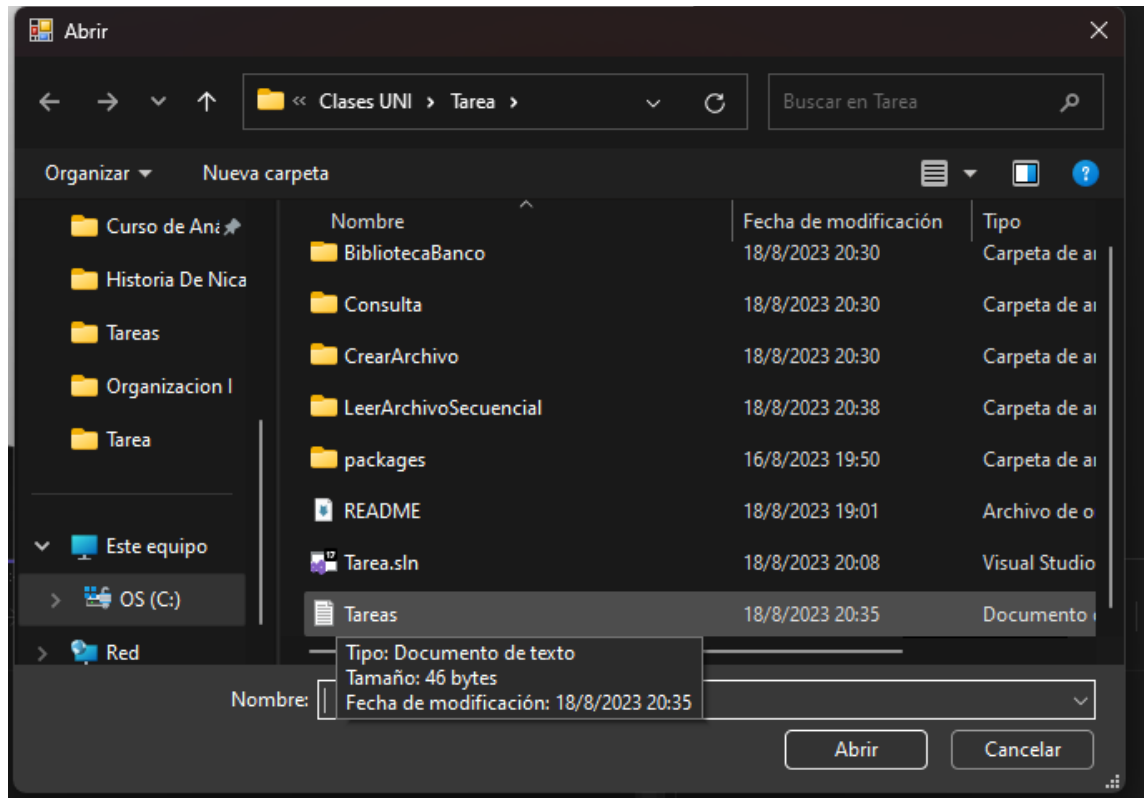
a) Formulario de la lectura de archivo

The image shows a Windows application window titled "Leer un archivo secuencial". The window contains a form with four input fields and two buttons. The input fields are labeled "Cuenta:", "Primer Nombre:", "Apellido Paterno:", and "Saldo:". The buttons are labeled "Abrir archivo" and "Siguiete registro".

Field Label	Input Type
Cuenta:	Text
Primer Nombre:	Text
Apellido Paterno:	Text
Saldo:	Text

Buttons: Abrir archivo, Siguiete registro

b)



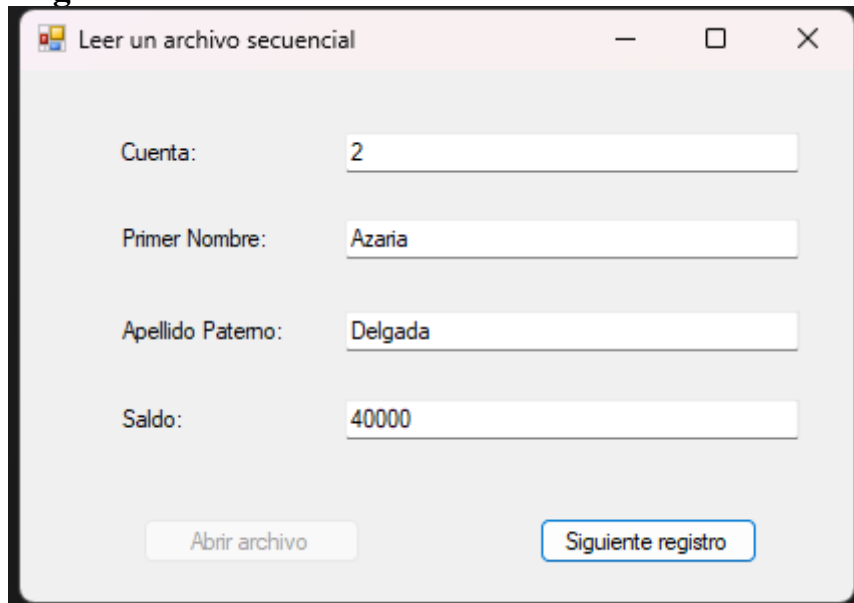
c) Registro 1

The screenshot shows a Windows application window titled 'Leer un archivo secuencial'. It contains four text input fields:

- Cuenta: 1
- Primer Nombre: Mellisa
- Apellido Paterno: Diaz
- Saldo: 50000

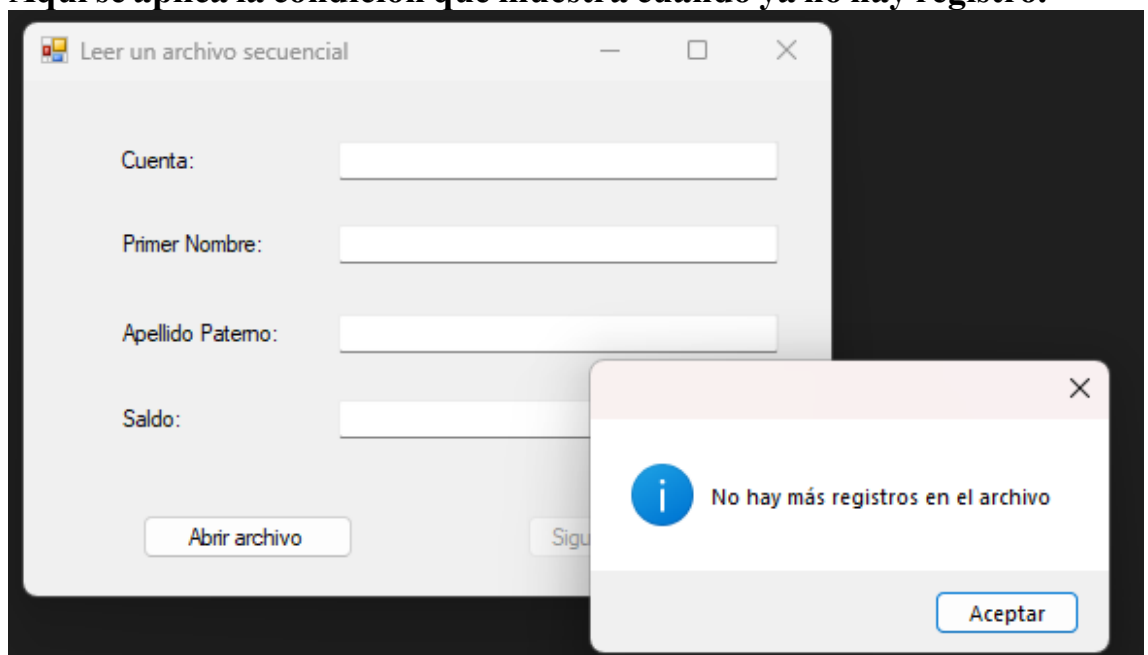
At the bottom of the window are two buttons: 'Abrir archivo' and 'Siguiente registro'.

d) Registro 2



A screenshot of a Windows application window titled "Leer un archivo secuencial". The window contains four labeled text input fields: "Cuenta:" with the value "2", "Primer Nombre:" with the value "Azaria", "Apellido Paterno:" with the value "Delgada", and "Saldo:" with the value "40000". At the bottom of the window, there are two buttons: "Abrir archivo" on the left and "Siguiete registro" on the right. The "Siguiete registro" button is highlighted with a blue border.

e) Aquí se aplica la condición que muestra cuando ya no hay registro.



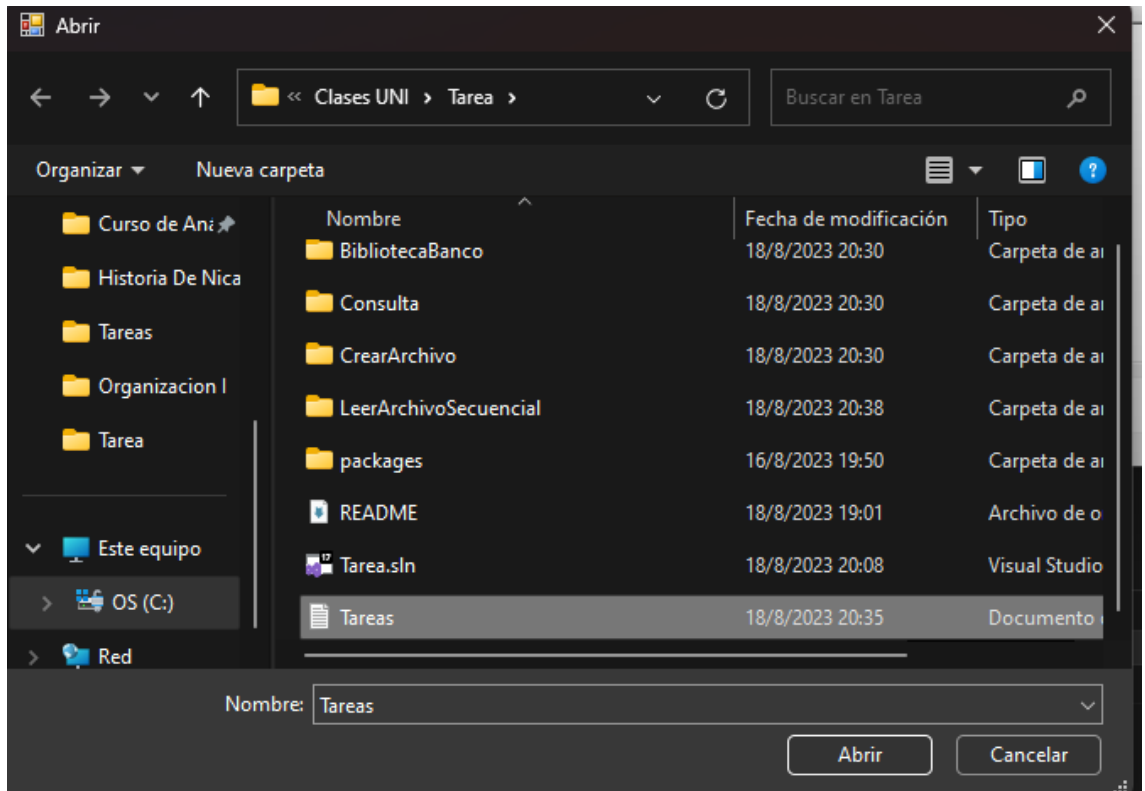
A screenshot showing the same application window as in the previous image, but with empty input fields. Overlaid on the bottom right of the main window is a smaller information dialog box. The dialog box has a title bar with a close button (X) and contains a blue circular icon with a white 'i'. To the right of the icon, the text reads "No hay más registros en el archivo". At the bottom right of the dialog box is a button labeled "Aceptar".

Consulta de saldo

a) Registro de consultar saldo de la diferentes cuentas.

The screenshot shows a Windows application window titled "ConsultaCreditoForm". The window has a standard Windows title bar with minimize, maximize, and close buttons. The main area of the window is a large, empty white rectangle. At the bottom of the window, there is a horizontal bar containing five buttons: "Abrir Archivo", "Saldos con credito", "Saldos con debito", "Saldos en cero", and "Salir".

b)



c)

The screenshot shows a Windows-style window titled "ConsultaCreditoForm". Inside, there is a text area containing the text "Las cuentas son:" followed by a list of two accounts. The first account is "1 Mellisa Diaz" with a balance of "50000". The second account is "2, Azaria Delgada" with a balance of "40000". At the bottom of the window, there are five buttons: "Abrir Archivo", "Saldo con credito", "Saldo con debito", "Saldo en cero", and "Salir".

Las cuentas son:			
1	Mellisa	Diaz	50000
2,	Azaria	Delgada	40000

d)

The screenshot shows the same "ConsultaCreditoForm" window, but the text area is now empty except for the text "Las cuentas son:". The buttons at the bottom remain the same: "Abrir Archivo", "Saldo con credito", "Saldo con debito", "Saldo en cero", and "Salir".