



Amazon Sales Dashboard

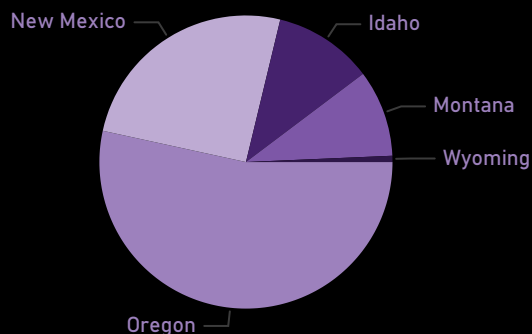
State

All

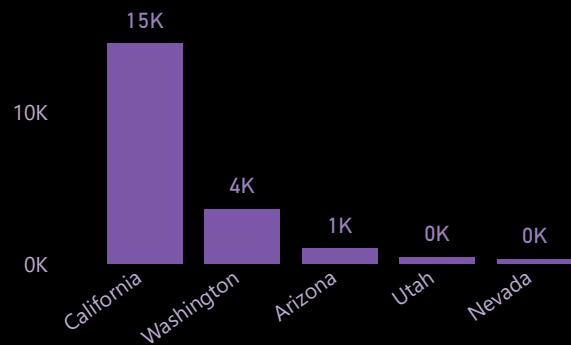
Category

All

Sum of Quantity by State (Bottom 5)

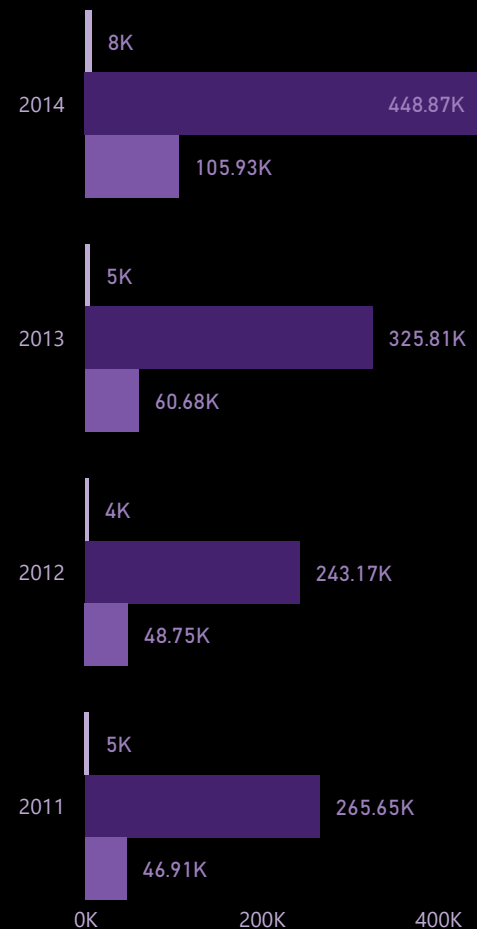


Sum of Quantity by State (Top 5)

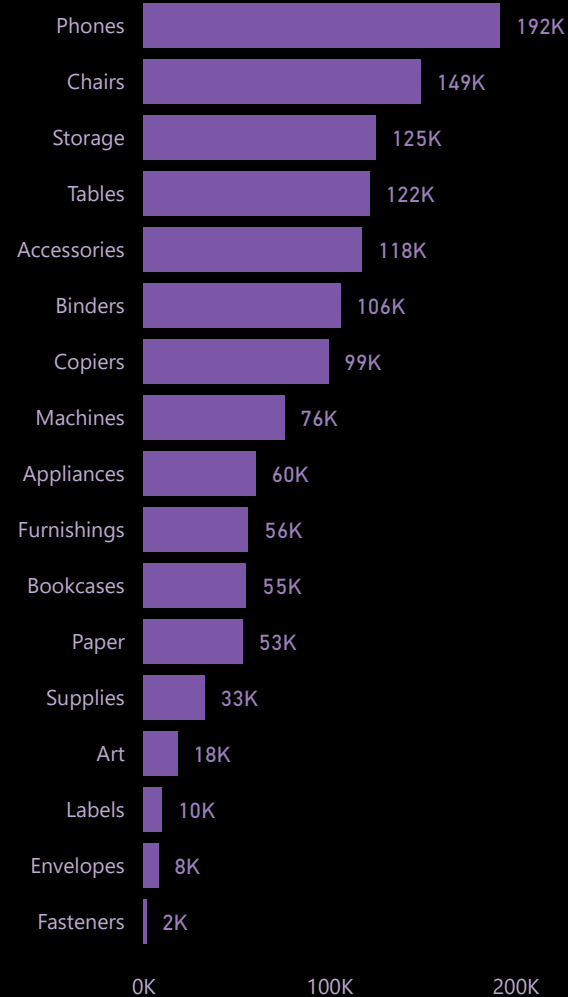


Sum of Quantity, Sum of Sales and Sum of Profit

● Sum of Quantity ● Sum of Sales ● Sum of Profit



Sum of Sales by Category



State	Sum of Profit
Wyoming	200.39
Washington	67,581.04
Utah	5,093.07
Oregon	3,400.01
New Mexico	2,325.62
Nevada	6,852.70
Montana	3,666.66
Idaho	1,653.45
Colorado	4,746.09
California	160,302.10
Arizona	6,457.69
Total	262,278.82

Order Date

1/7/2011

12/31/2014