

Fintech Stock Market Dashboard

19-Aug-2025

Last Refresh

Overview

Intra Day

Long Term

Short Term

Net Profit

14.85M

Total Expense

1.36M

Total Tax

-37.58M

Total Interest

63K

Financial Year

All

Fiscal_Month

All

Business Unit

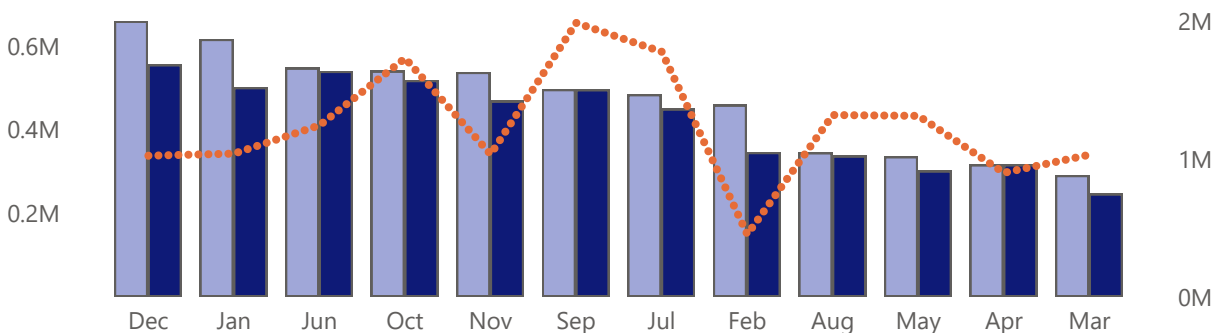
All

COMPANY

All

Month On Month Trends

Total Qty Purchased Total Qty Sold Net Profit



Stock Summary

Company Name	Purchase Date	Purchase Qty	Purchase Amt	Purchase R
SUZLON	25 May 2017	980	19,310.00	19
SUZLON	31 July 2017	1000	19,310.00	19
JAIPRAKASH ASST	23 October 2017	1980	48,900.00	24
J P POWER	26 October 2017	1480	14,520.00	9
UNITACK	26 October 2017	980	10,880.00	11
JAIPRAKASH ASST	29 December 2017	2000	48,900.00	24
J P POWER	01 January 2018	1500	14,520.00	9
Total		5632102	1,02,81,39,494.94	182

Overall Summary

Company Name	Purchase Date	Purchase Amt	Sales Date	Sales Rate	Sales Qty	Sales Amt	Expenses	Interest	Profit	Left Qty	Net Profit	Net Profit %
ZOMATO	22 May 2022	44,557.00	22 May 2022	47.19	980	46243		0	1,686.00	0	1,686.00	3.78 %
ZOMATO	23 May 2022	91,414.00	23 May 2022	48.00	1960	94086		0	2,672.00	0	2,672.00	2.92 %
ZOMATO	26 May 2022	93,577.00	26 May 2022	47.01	1980	93086	500.00	0	-991.00	0	-991.00	-1.06 %
ZOMATO	26 May 2022	46,407.00	27 May 2022	56.45	980	55317		0	8,910.00	0	8,910.00	19.20 %
ZOMATO	28 May 2022	80,562.00	28 May 2022	56.14	1480	83088		0	2,526.00	0	2,526.00	3.14 %
ZOMATO	29 May 2022	1,12,367.00	29 May 2022	58.63	1980	116083		0	3,716.00	0	3,716.00	3.31 %
Total		1,02,81,39,494.94		195.29	5079198	991927476	13,56,866.38	62718	-3,76,31,603.32	-552904	1,48,49,240.68	-3.66 %

Fintech Stock Market Dashboard

19-Aug-2025

Last Refresh

Overview

Intra Day

Long Term

Short Term

Net Profit

3.93M

Total Expense

674.55K

Total Tax

3.96M

Total Interest

33K

Financial Year

All

Fiscal_Month

All

Business Unit

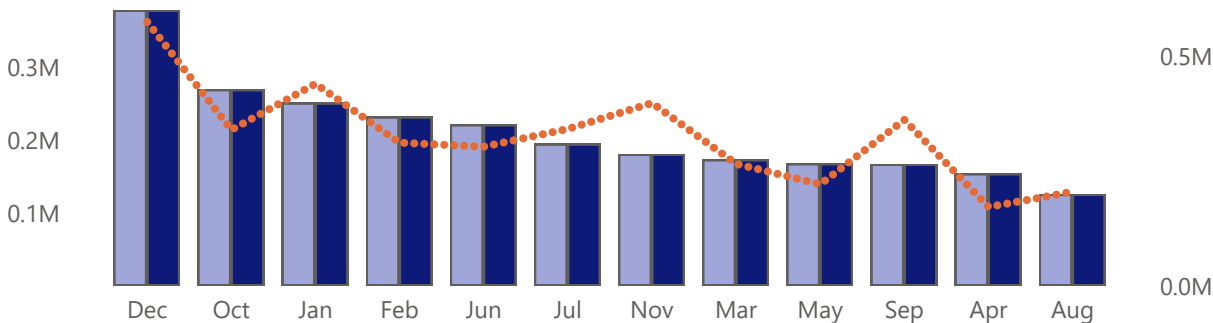
All

COMPANY

All

Month On Month Trends

● Total Qty Purchased ● Total Qty Sold ● Net Profit



Stock Summary

Company Name	Purchase Date	Purchase Qty	Purchase Amt	Purchase Rate
SUZLON	25 May 2017	980	19,310.00	19.70
SUZLON	31 July 2017	1000	19,310.00	19.31
J P POWER	26 October 2017	1480	14,520.00	9.81
UNITACK	26 October 2017	980	10,880.00	11.10
J P POWER	01 January 2018	1500	14,520.00	9.68
UNITACK	01 January 2018	1000	10,880.00	10.88
GRAPHITE	25 August 2018	80	95,678.00	1,195.98
Total		2516788	60,38,33,450.14	239.92

Overall Summary

Company Name	Purchase Date	Purchase Amt	Sales Date	Sales Rate	Sales Qty	Sales Amt	Expenses	Interest	Profit	Left Qty	Net Profit	Net Profit %
ZOMATO	22 May 2022	44,557.00	22 May 2022	47.19	980	46243		0	1,686.00	0	1,686.00	3.78 %
ZOMATO	23 May 2022	91,414.00	23 May 2022	48.00	1960	94086		0	2,672.00	0	2,672.00	2.92 %
ZOMATO	26 May 2022	93,577.00	26 May 2022	47.01	1980	93086	500.00	0	-991.00	0	-991.00	-1.06 %
ZOMATO	28 May 2022	80,562.00	28 May 2022	56.14	1480	83088		0	2,526.00	0	2,526.00	3.14 %
ZOMATO	29 May 2022	1,12,367.00	29 May 2022	58.63	1980	116083		0	3,716.00	0	3,716.00	3.31 %
ZOMATO	28 July 2022	44,557.00	28 July 2022	46.24	1000	46243		0	1,686.00	0	1,686.00	3.78 %
Total		60,38,33,450.14		241.77	2516788	608472352	6,74,548.16	33430	39,30,923.70	0	39,30,923.70	0.65 %

Fintech Stock Market Dashboard

19-Aug-2025

Last Refresh

Overview

Intra Day

Long Term

Short Term

Net Profit

-875.56K

Total Expense

232.22

Total Tax

-875.56K

Total Interest

0

Financial Year

All

Fiscal_Month

All

Business Unit

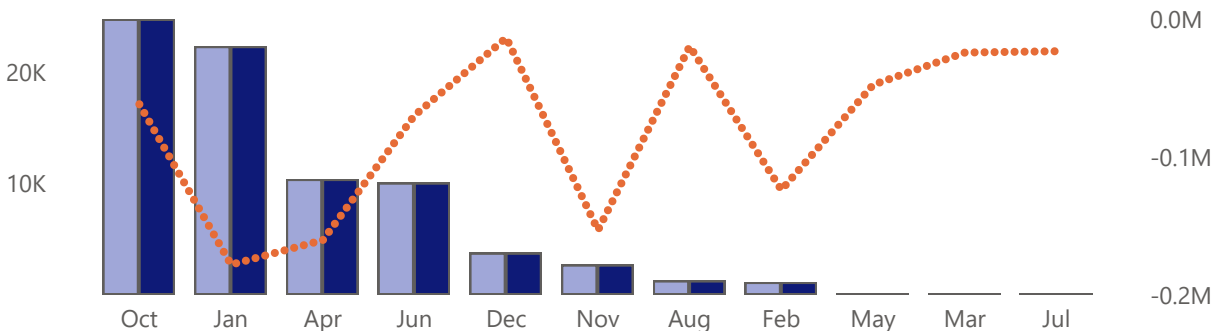
All

COMPANY

All

Month On Month Trends

● Total Qty Purchased ● Total Qty Sold ● Net Profit



Stock Summary

Company Name	Purchase Date	Purchase Qty	Purchase Amt	Purchase Rate
PHILIPS CARBON	12 November 2018	480	93,260.00	194.29
PHILIPS CARBON	18 January 2019	500	93,260.00	186.52
GRAPHITE	10 February 2019	180	91,132.00	506.29
GRAPHITE	15 February 2019	180	83,947.05	466.37
VENKEY	08 March 2019	30	84,368.50	2,812.28
VENKEY	12 April 2019	5	45,086.25	9,017.25
VENKEY	13 April 2019	5	43,479.95	8,695.99
Total		76570	21,97,207.50	28.56

Overall Summary

Company Name	Purchase Date	Purchase Amt	Sales Date	Sales Rate	Sales Qty	Sales Amt	Expenses	Interest	Profit	Left Qty	Net Profit	Net Profit %
YES BANK	09 October 2020	8,832.00	27 May 2022	17.89	480	8585		0	-247.00	0	-247.00	-2.80 %
YES BANK	15 October 2020	57,154.00	27 May 2022	17.29	2980	51510		0	-5,644.00	0	-5,644.00	-9.88 %
YES BANK	15 December 2020	8,832.00	02 August 2022	17.17	500	8585		0	-247.00	0	-247.00	-2.80 %
YES BANK	21 December 2020	57,154.00	02 August 2022	17.17	3000	51510		0	-5,644.00	0	-5,644.00	-9.88 %
VENKEY	08 March 2019	84,368.50	30 March 2020	2,001.67	30	60050		0	-24,318.50	0	-24,318.50	-28.82 %
VENKEY	12 April 2019	45,086.25	06 June 2020	5,603.80	5	28019		0	-17,067.25	0	-17,067.25	-37.85 %
VENKEY	13 April 2019	43,479.95	06 June 2020	5,603.80	5	28019		0	-16,110.85	0	-16,110.85	-37.15 %
Total		21,97,207.50		17.26	76570	1321884	232.22	0	-8,75,555.72	0	-8,75,555.72	-39.85 %

Fintech Stock Market Dashboard

19-Aug-2025

Last Refresh

Overview

Intra Day

Long Term

Short Term

Net Profit

15.72M

Total Expense

1.36M

Total Tax

-36.70M

Total Interest

63K

Financial Year

All

Fiscal_Month

All

Business Unit

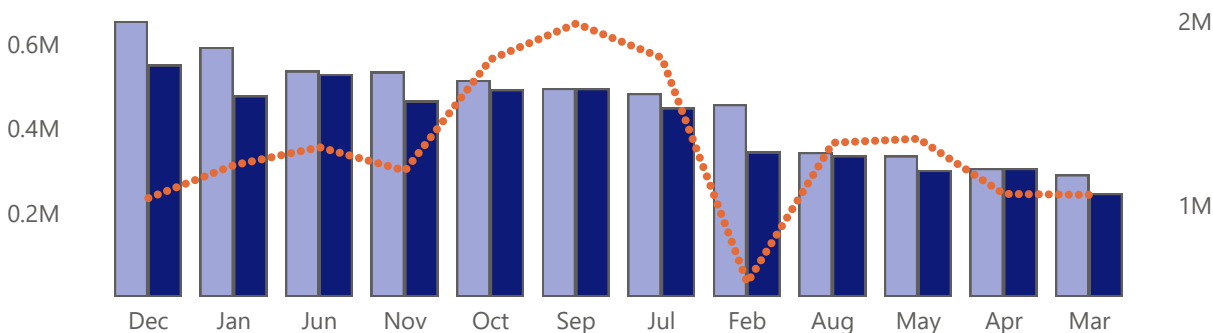
All

COMPANY

All

Month On Month Trends

● Total Qty Purchased ● Total Qty Sold ● Net Profit



Stock Summary

Company Name	Purchase Date	Purchase Qty	Purchase Amt	Purchase R
SUZLON	25 May 2017	980	19,310.00	19
SUZLON	31 July 2017	1000	19,310.00	19
JAIPRAKASH ASST	23 October 2017	1980	48,900.00	24
J P POWER	26 October 2017	1480	14,520.00	9
UNITACK	26 October 2017	980	10,880.00	1
JAIPRAKASH ASST	29 December 2017	2000	48,900.00	24
J P POWER	01 January 2018	1500	14,520.00	9
Total		555532	1,02,59,42,287.44	184

Overall Summary

Company Name	Purchase Date	Purchase Amt	Sales Date	Sales Rate	Sales Qty	Sales Amt	Expenses	Interest	Profit	Left Qty	Net Profit	Net Profit %
ZOMATO	22 May 2022	44,557.00	22 May 2022	47.19	980	46243		0	1,686.00	0	1,686.00	3.78 %
ZOMATO	23 May 2022	91,414.00	23 May 2022	48.00	1960	94086		0	2,672.00	0	2,672.00	2.92 %
ZOMATO	26 May 2022	93,577.00	26 May 2022	47.01	1980	93086	500.00	0	-991.00	0	-991.00	-1.06 %
ZOMATO	26 May 2022	46,407.00	27 May 2022	56.45	980	55317		0	8,910.00	0	8,910.00	19.20 %
ZOMATO	28 May 2022	80,562.00	28 May 2022	56.14	1480	83088		0	2,526.00	0	2,526.00	3.14 %
ZOMATO	29 May 2022	1,12,367.00	29 May 2022	58.63	1980	116083		0	3,716.00	0	3,716.00	3.31 %
Total		1,02,59,42,287.44		198.02	5002628	990605592	13,56,634.16	62718	-3,67,56,047.60	-552904	1,57,24,796.40	-3.58 %