



Home



Date



Refresh



# Finance Dashboard

Feb-22



Select all

2021

2022

2023

2024

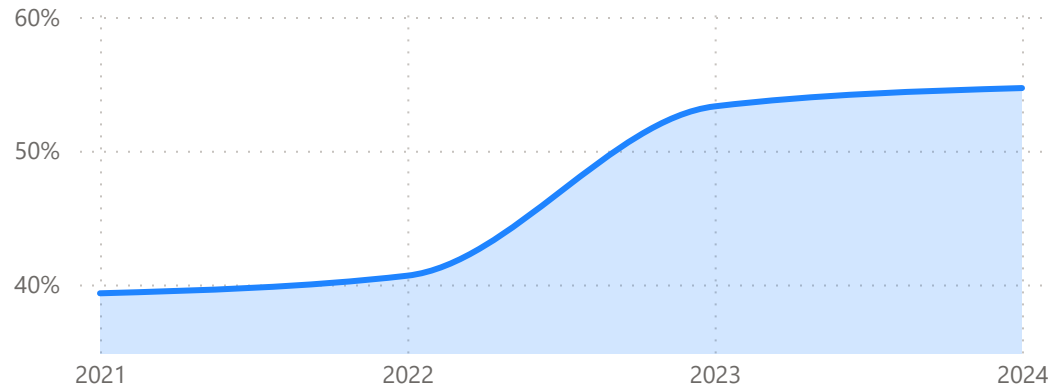
## Income by Date

Expense

Income

Savings

Target



3M

Income

0.00%  
Monthly



1M

Expense

-8.28%  
Monthly



64%

Saving %

140.45%  
Exp vs Sav

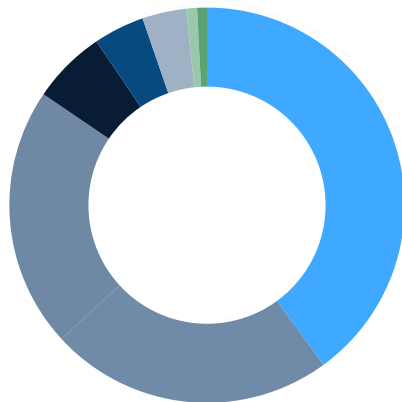


2M

Savings

4.53%  
Monthly

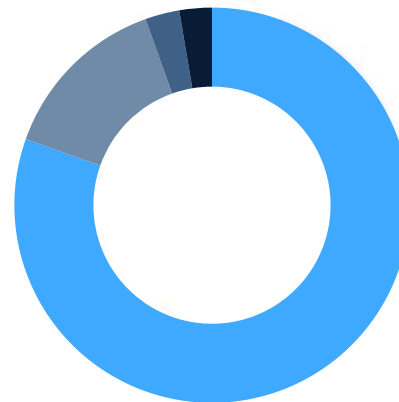
## Expenses



### Component

- House Rent
- Groceries & Food
- EMIs
- Health
- Leisure
- Shopping
- Trevel
- Other

## Savings



### Component

- Liquid Cash
- Mutual funds
- Emergency ...
- Fixed Deposit

### Type

#### Expense

	2022	Total
EMIs	78000	78000
Groceries & Food	91000	91000
Health	22000	22000
House Rent	152000	152000
Leisure	12600	12600
Other	2218	2218
Shopping	5000	5000
Trevel	1500	1500

#### Income

	896000	896000
--	--------	--------

#### Savings

	610900	610900
--	--------	--------

#### Total

	1871218	1871218
--	---------	---------