

ORDERS REPORT

Region



of Orders

9,994




of Customers

793



of States

49



of Segments

3



Segment

Row ID



Consumer

25.6M



Corporate

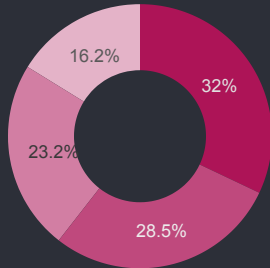
15.5M



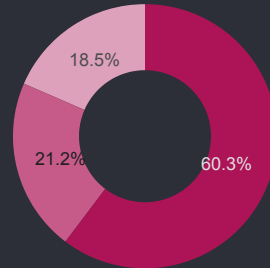
Home Office

8.9M

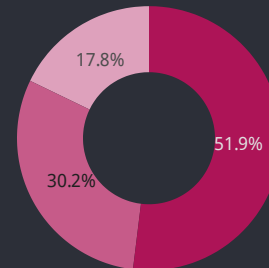
of Orders by Region



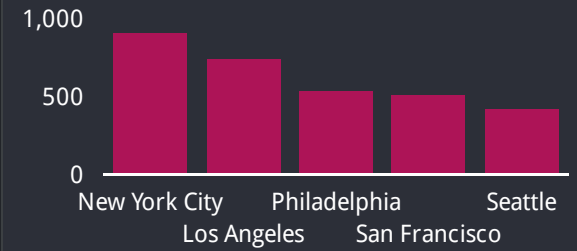
of Orders by Category



of Orders by Segment



of Orders by City



Category

Row ID



Office Supplies

30M



Furniture

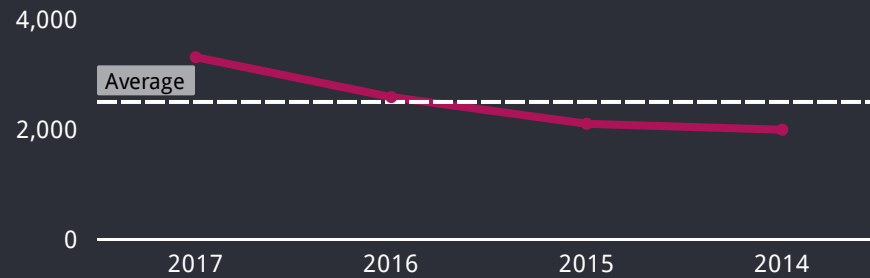
10.7M



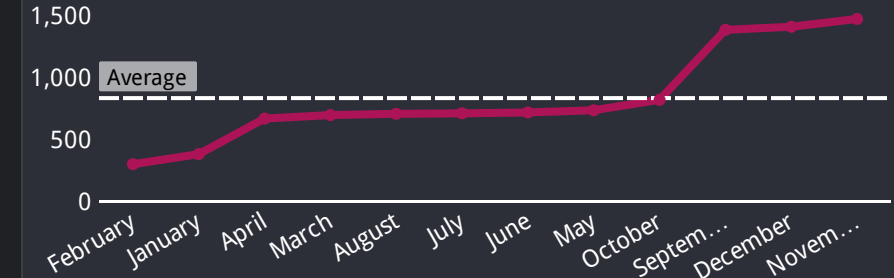
Technology

9.2M

Orders - Trend [Year]



Orders - Trend [Month]



Ship Mode

Row ID



Standard Class

30.1M



Second Class

9.6M



First Class

7.5M



Same Day

2.8M

Order Date	Order ID	Quantity
Sep 20, 2017	CA-2017-100111	1
Sep 13, 2016	CA-2016-105732	1
Dec 8, 2017	CA-2017-117457	1
Oct 31, 2014	CA-2014-106439	1
Dec 11, 2016	CA-2016-165330	1
Mar 17, 2017	CA-2017-140949	1
Nov 10, 2016	CA-2016-145177	1
Feb 5, 2016	US-2016-108504	1
Dec 8, 2016	US-2016-108874	1

State	Region	Quantity
California	West	1
New York	East	1
Texas	Central	1
Pennsylvania	East	1
Washington	West	1
Illinois	Central	1
Ohio	East	1
Florida	South	1
North Carolina	South	1

Customer ID	Quantity
JD-15895	1
WB-21850	1
JL-15835	1
PP-18955	1
SC-20725	1
EP-13915	1
CK-12205	1
CB-12025	1
FL-10705	1