

CAR SALES REPORT - OVERVIEW

MENU

OVERVIEW

DETAILS

Filters

Company

All

Body Style

All

Dealer\_Na...

All

Engine

All

Transmissi...

All

Gender

☐ Female

☐ Male



YTD Total Sales

\$70.84M

23.59%

\$371.2M

MTD Total Sales :\$54.28M

YTD Avg Price

(\$0.22K)

-0.79%

27.99K

MTD Avg Price : \$28.09k

YTD Car Sold

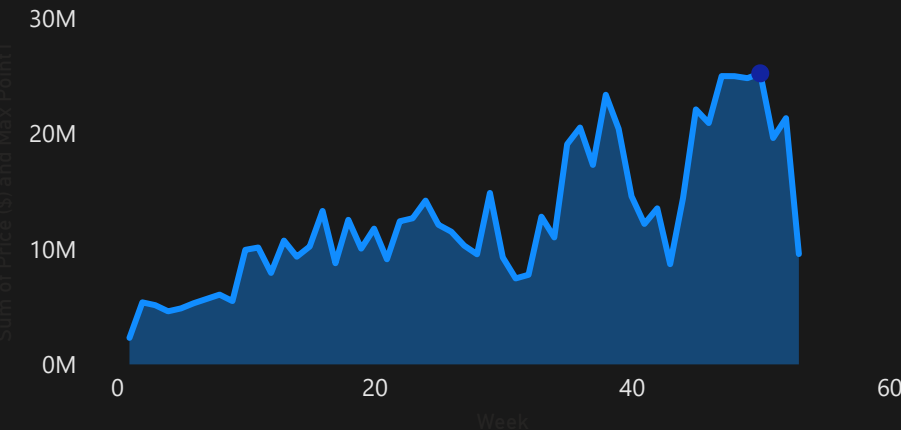
2.62K

24.57%

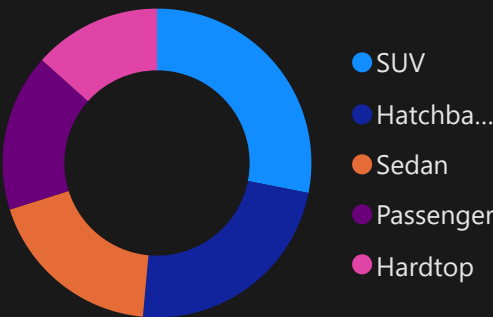
13.3K

MTD Car Sold : 1.92K

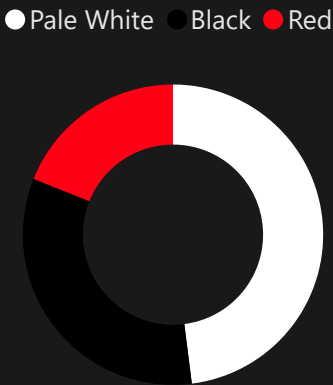
YTD Sales Weekly Trends



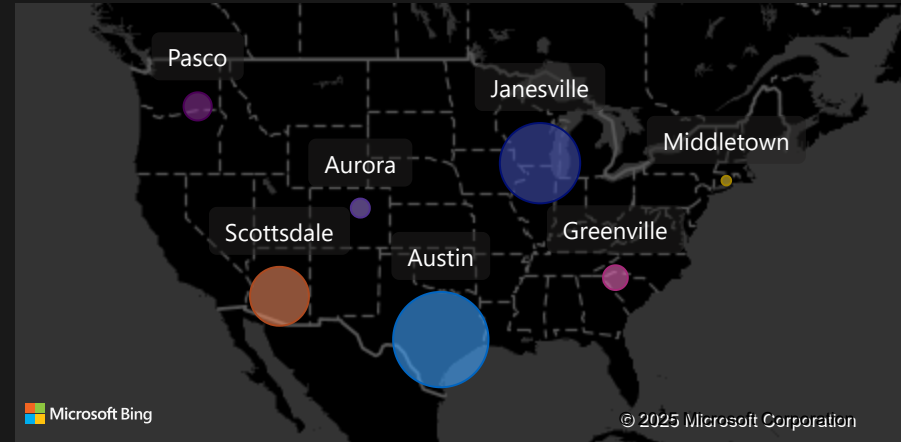
YTD Car Sold by Body Style



YTD Car Sold by Color



YTD Car Sold by Dealer\_Region



Company Wise Sales Trends

Company	YTD Car Sold	YTD Avg Sales Price	Total YTD sales	%GT Total YTD sales
Acura	376	24,856.10	\$9,345,893.0	2.52%
Audi	259	22,245.18	\$5,761,502.0	1.55%
BMW	445	25,680.40	\$11,427,780.0	3.08%
Buick	243	32,184.99	\$7,820,952.0	2.11%
Cadillac	363	42,236.00	\$15,331,669.0	4.13%
Chevrolet	1043	25,994.72	\$27,112,493.0	7.30%
Chrysler	618	25,911.41	\$16,013,252.0	4.31%