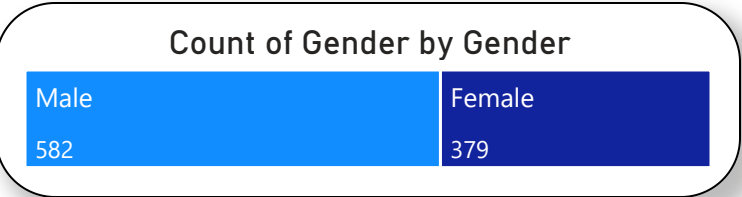
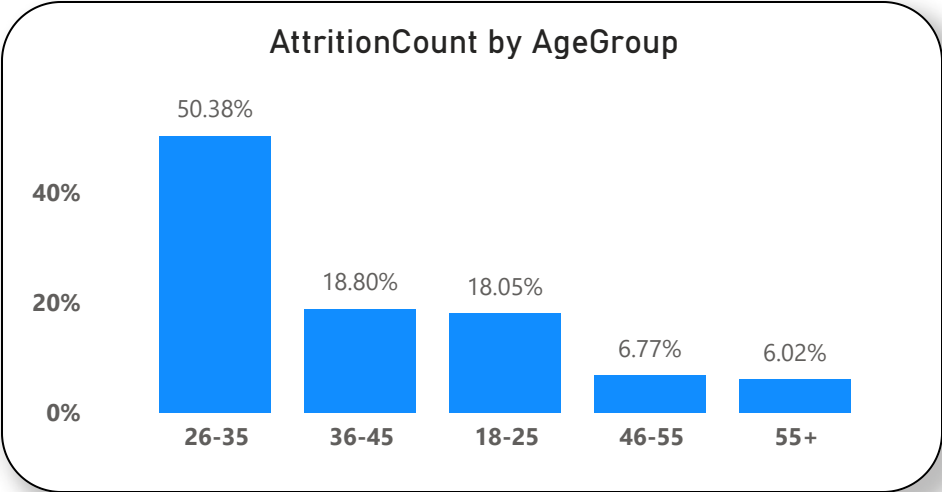
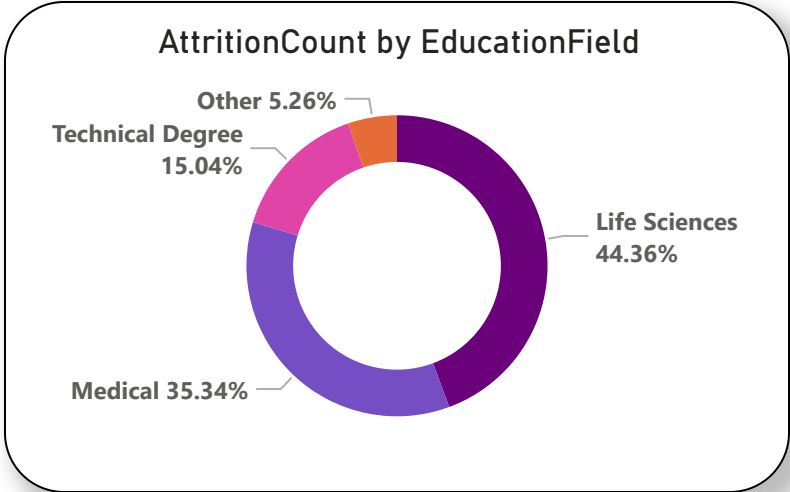


# HR Attrition Analytics

No of Employees	Attrition Count	Average Age	Average Income	Attrition Rate	Average Years
961	133	37	6.3K	13.84%	7

Human Resources	Research & Development	Sales
-----------------	------------------------	-------



MaritalStatus	Female	Male	Total
Divorced	3.01%	10.53%	13.53%
Married	13.53%	23.31%	36.84%
Single	15.79%	33.83%	49.62%
Total	32.33%	67.67%	100.00%

