

# HR Attrition Analytics

No of Employees

63

Attrition Count

12

Average Age

38

Average Income

6.7K

Attrition Rate

19.05%

Average Years

7

Human Resources

Research & Development

Sales

Count of Gender by Gender

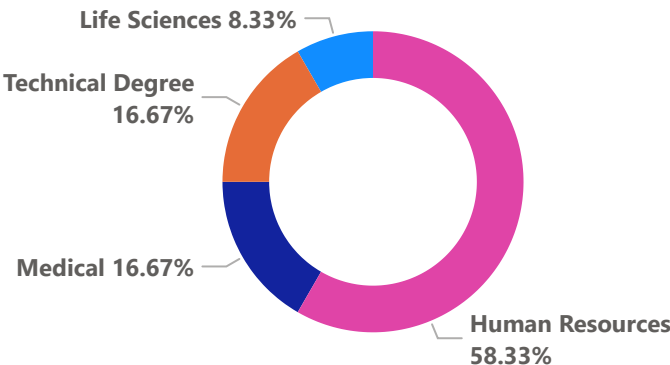
Male

43

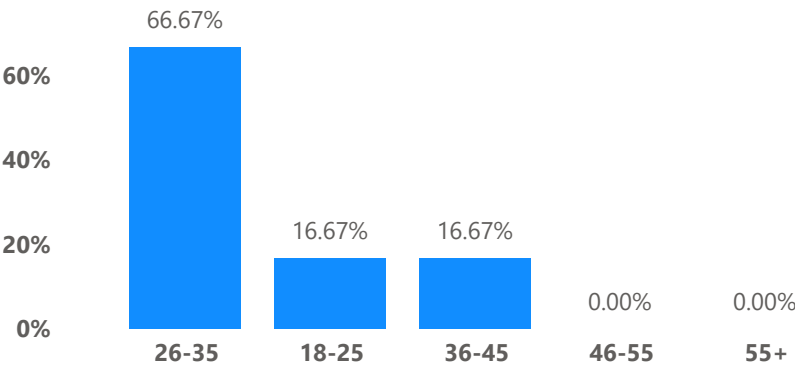
Female

20

AttritionCount by EducationField



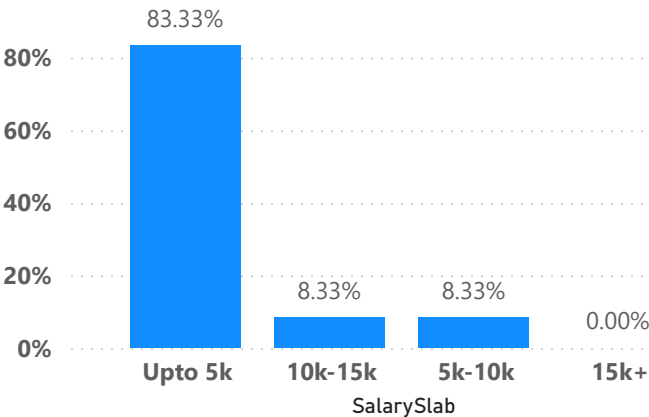
AttritionCount by AgeGroup



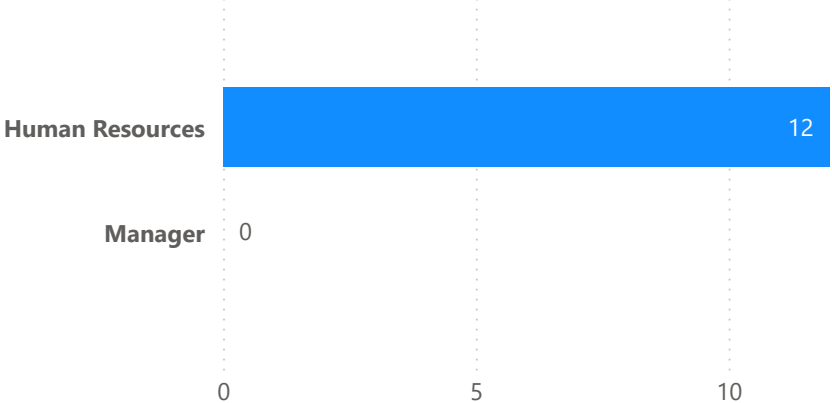
MaritalStatus Female Male Total

MaritalStatus	Female	Male	Total
Divorced	25.00%	16.67%	41.67%
Married	25.00%	25.00%	50.00%
Single	0.00%	8.33%	8.33%
Total	50.00%	50.00%	100.00%

%GT Sum of AttritionCount by SalarySlab



Sum of AttritionCount by JobRole



Sum of AttritionCount by OverTime and BusinessTravel

