



Tata Open  
3.28M

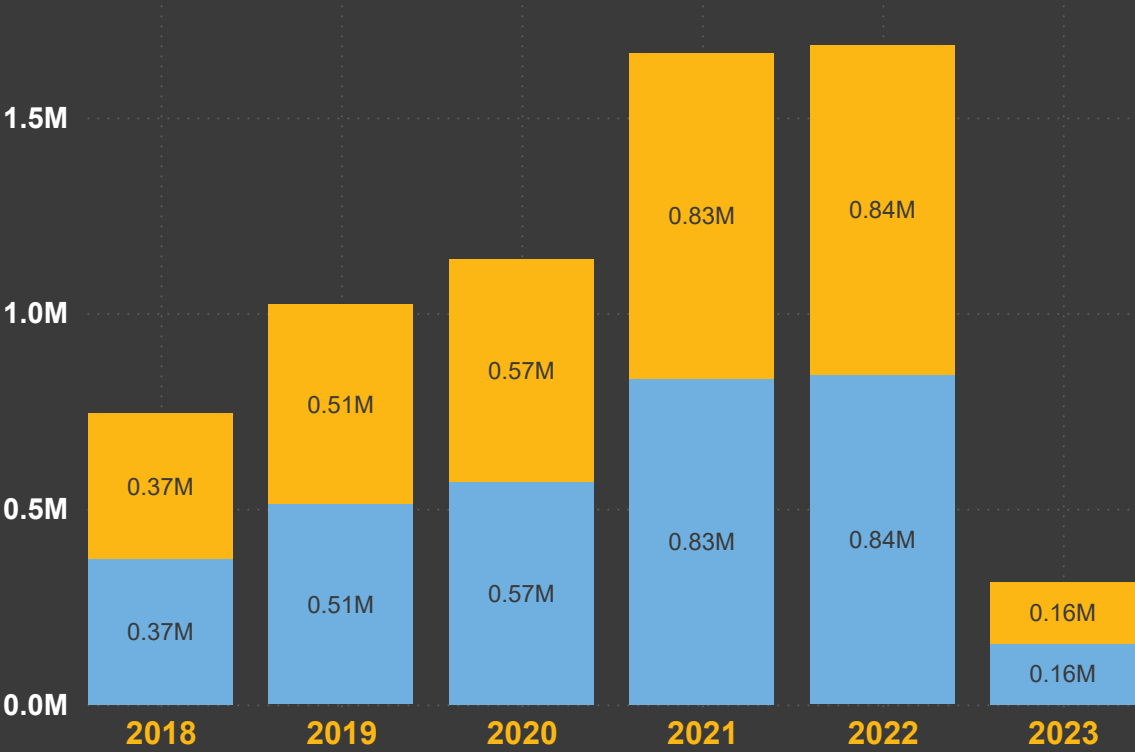
Tata Close  
3.28M

Tata High  
3.32M

Tata Low  
3.25M

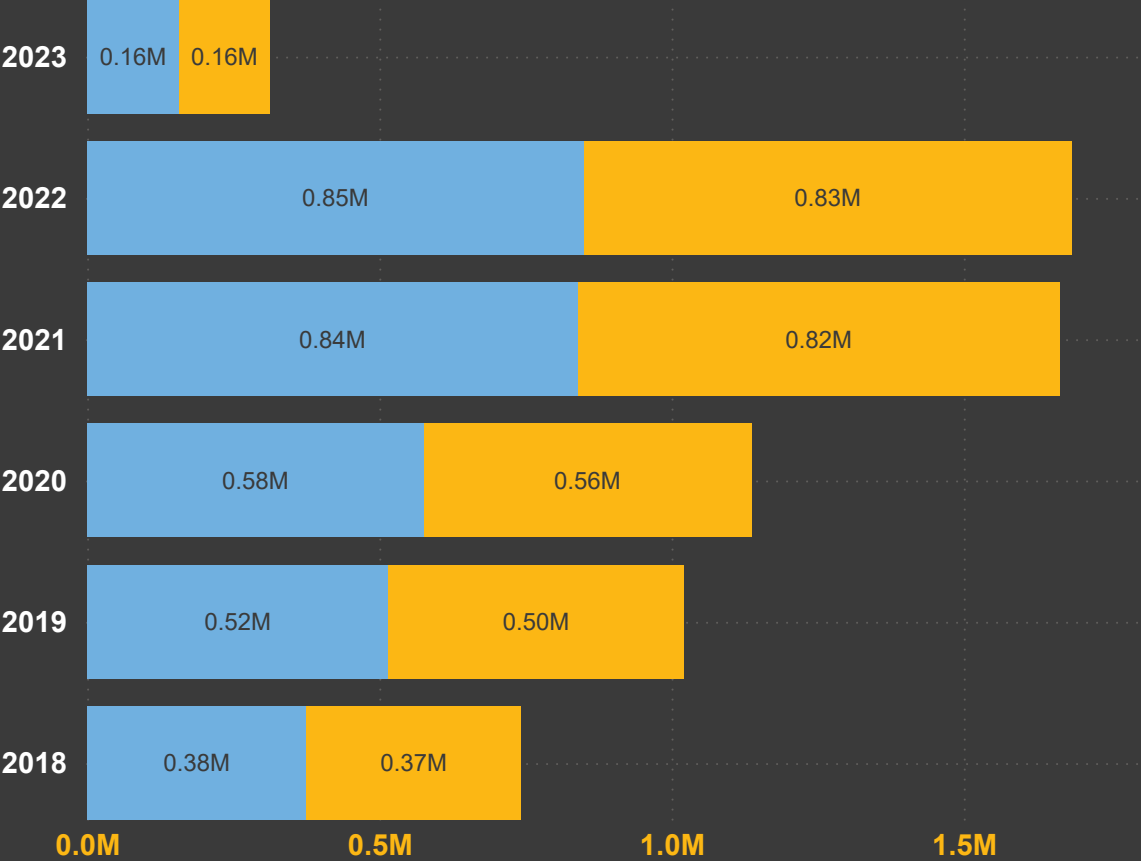
Tata Consultancy Market Summary

Sum of Tata Open Sum of Tata Close

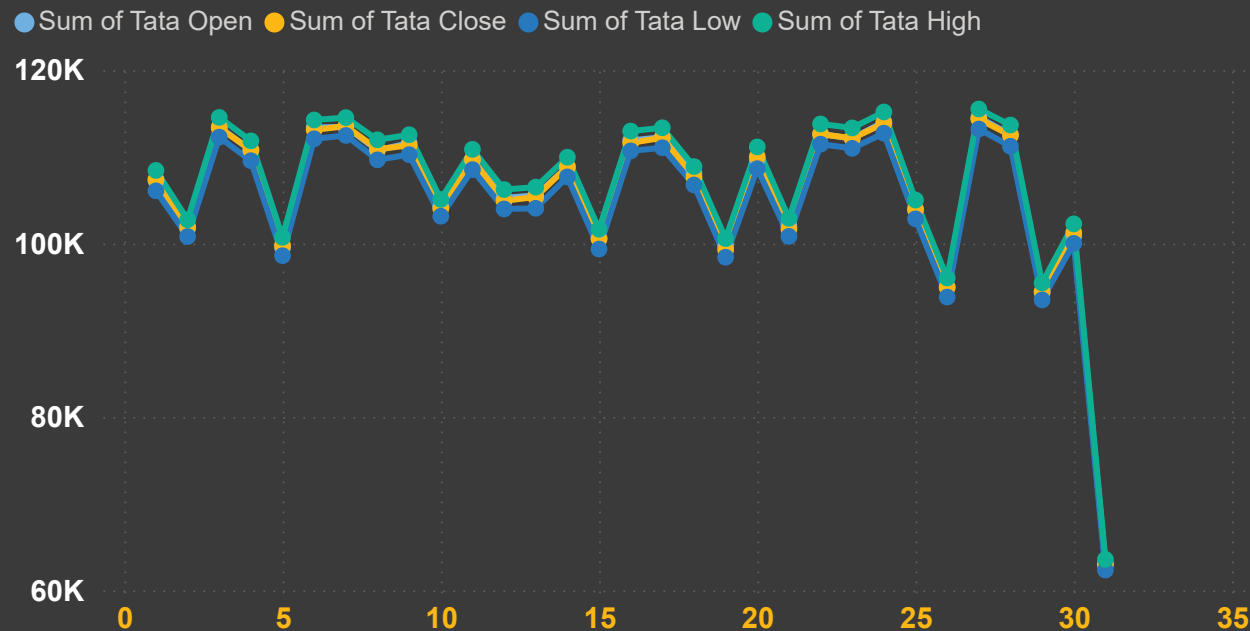


Tata Consultancy Market Summary

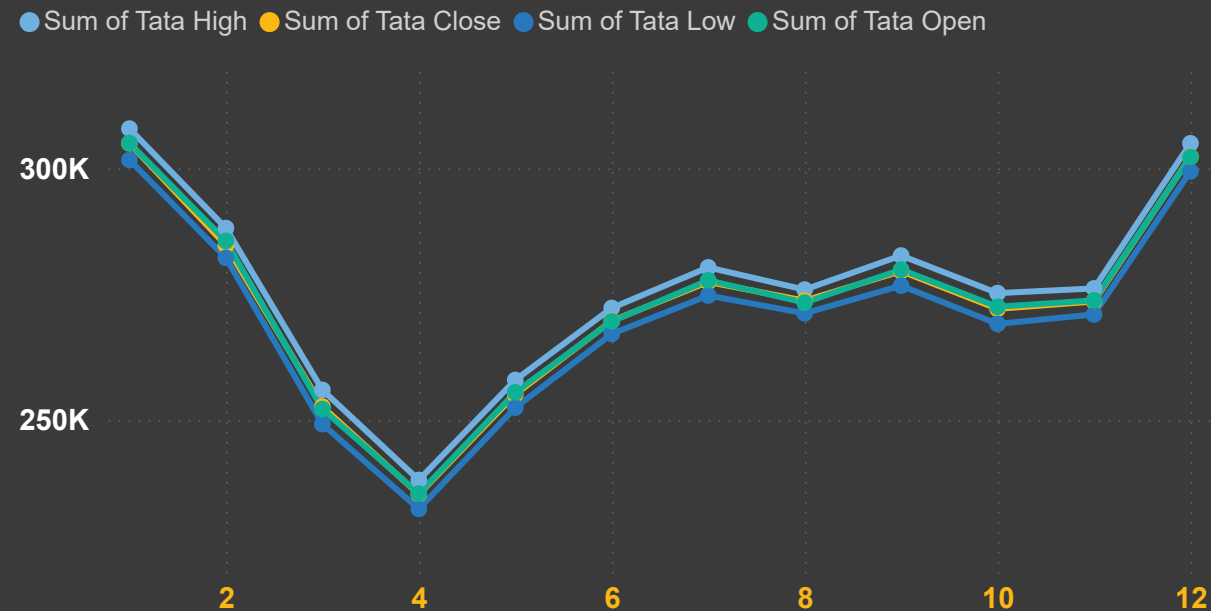
Sum of Tata High Sum of Tata Low



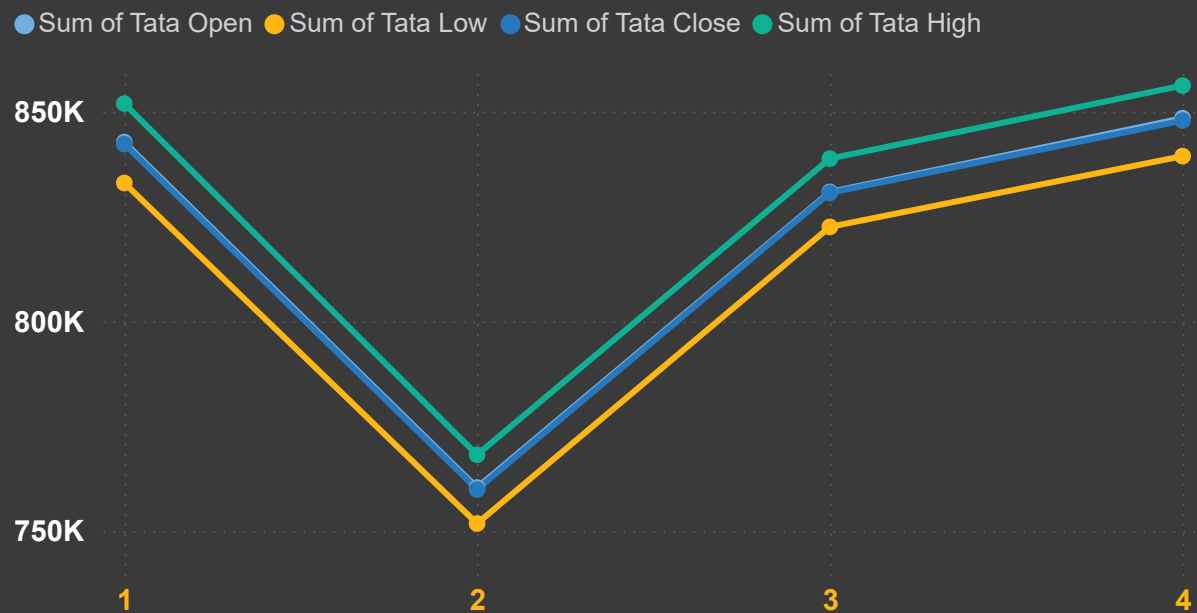
### TCS Stock Day



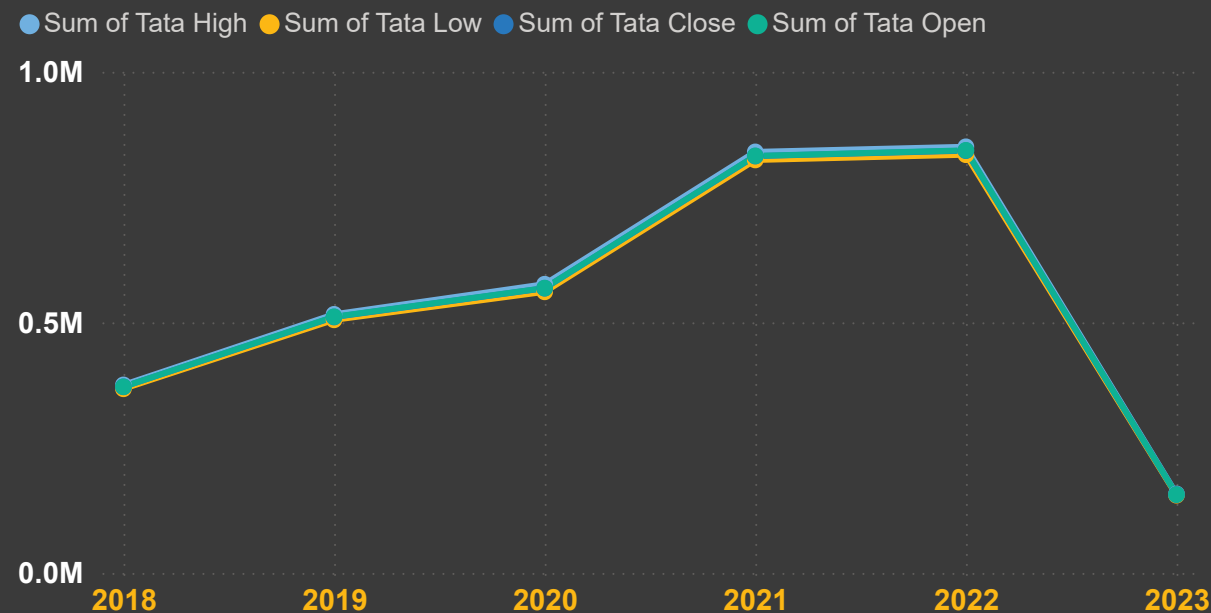
### TCS Stock Month



### TCS Stock Quarter



### TCS Stock Year



Year	Quarter	Month	Day	Sum of Tata Open	Sum of Tata High	Sum of Tata Low	Sum of Tata Close
2018	Qtr 1	March	9	1,502.50	1,531.60	1,488.60	1,517.05
2018	Qtr 1	March	12	1,521.50	1,541.95	1,517.75	1,526.07
2018	Qtr 1	March	13	1,462.45	1,469.85	1,436.00	1,443.40
2018	Qtr 1	March	14	1,446.47	1,461.53	1,437.53	1,443.45
2018	Qtr 1	March	15	1,447.50	1,451.28	1,427.80	1,434.85
2018	Qtr 1	March	16	1,434.40	1,436.00	1,402.50	1,412.85
2018	Qtr 1	March	19	1,414.50	1,424.00	1,410.00	1,415.50
2018	Qtr 1	March	20	1,410.00	1,436.60	1,409.50	1,432.43
2018	Qtr 1	March	21	1,436.25	1,442.15	1,425.00	1,428.38
2018	Qtr 1	March	22	1,429.97	1,437.97	1,411.28	1,415.68
2018	Qtr 1	March	23	1,401.00	1,417.05	1,399.03	1,409.07
2018	Qtr 1	March	26	1,409.50	1,413.70	1,390.78	1,408.50
2018	Qtr 1	March	27	1,412.50	1,431.50	1,411.53	1,423.85
2018	Qtr 1	March	28	1,417.95	1,437.50	1,412.50	1,424.57
2018	Qtr 2	April	2	1,420.00	1,457.00	1,420.00	1,454.82
2018	Qtr 2	April	3	1,446.05	1,464.95	1,446.05	1,455.63
2018	Qtr 2	April	4	1,464.72	1,467.00	1,446.00	1,455.45
2018	Qtr 2	April	5	1,463.28	1,481.88	1,460.18	1,478.97
2018	Qtr 2	April	6	1,477.00	1,480.00	1,460.00	1,475.45
Total				3,282,408.75	3,315,146.94	3,246,703.48	3,280,687.32