



PIZZA SALES REPORT

Jan/15-Dec/15

pizza category

All

01-01-2015

31-12-2015



Home



Best/Worst Sellers

BUSIEST DAYS & TIMES

DAYS

orders are **highest** on weekends, **Friday/Saturday** evenings.

MONTHLY

There are **maximum** orders from month of **july** and **january**

SALES PERFORMANCE

CATEGORY

Classic Category Contributes to **maximum** sales & total orders.

SIZE

Large size pizza contributes to **maximum** sales



817.86K

Total Revenue



38.31

Average order Per Value



49574

Total Pizzas Sold



21350

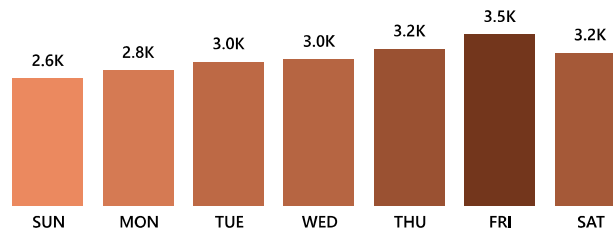
Total Orders



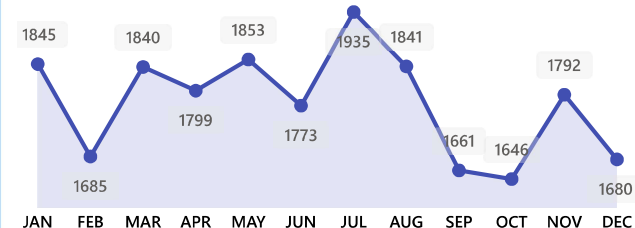
2.32

Average Pizzas Per Order

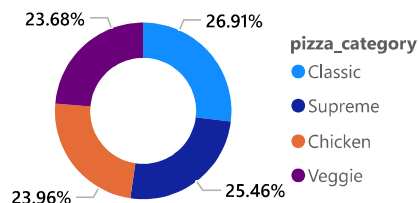
Daily Trend For Total Orders



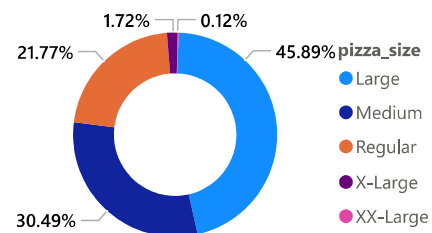
Monthly Trend For Orders



% of Sales by pizza Category



% of Sales by Pizza Size



Total Pizzas Sold by pizza_category

