

blinkit

India's Last Minute App



FILTER PANEL

Outlet Location Type

All

Outlet Size

All

Item Type

All



\$1.20M

TOTAL SALES



\$141

AVERAGE SALES



3.9

AVERAGE RATINGS



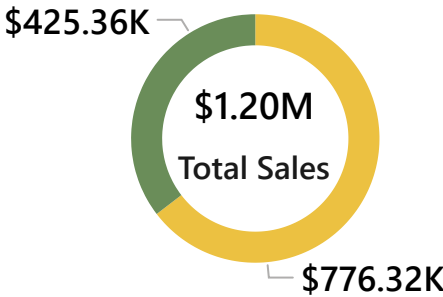
8523

NUMBER OF ITEMS



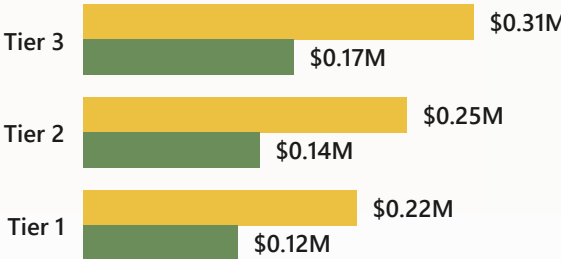
FAT CONTENT

Low Fat Regular

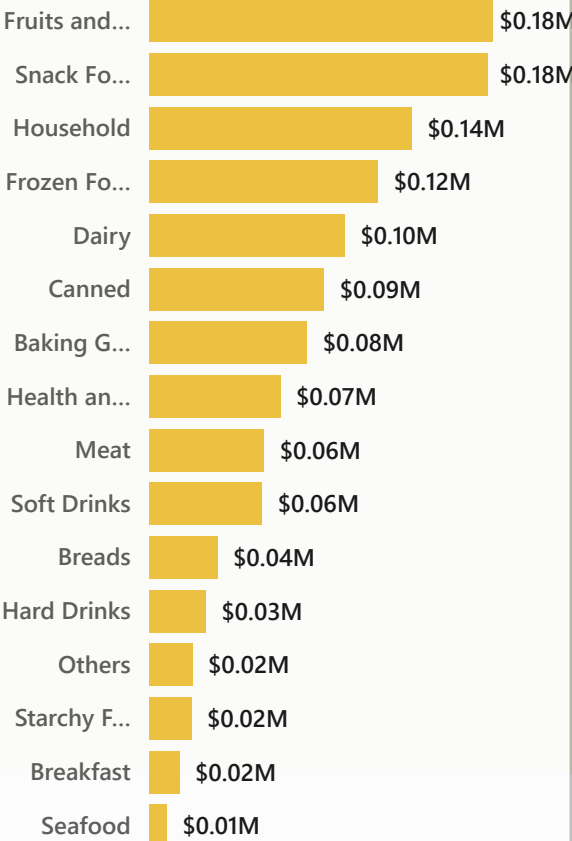


FAT BY OUTLET

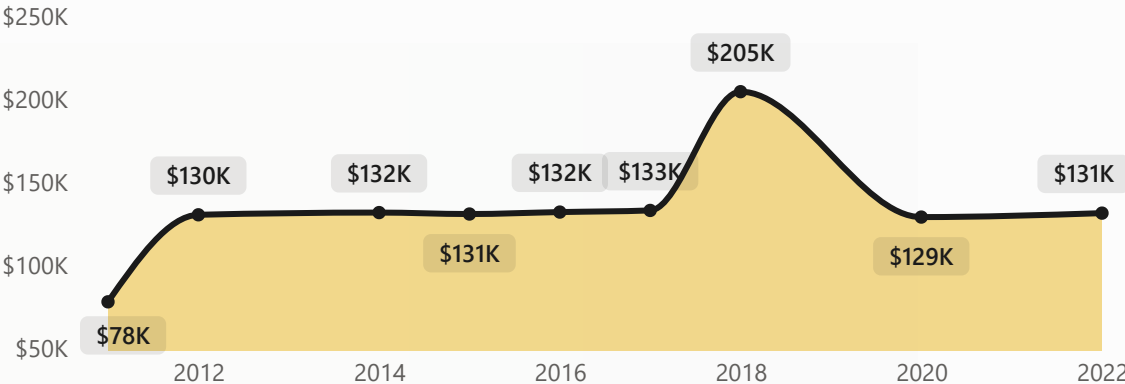
Low Fat Regular



ITEM TYPE

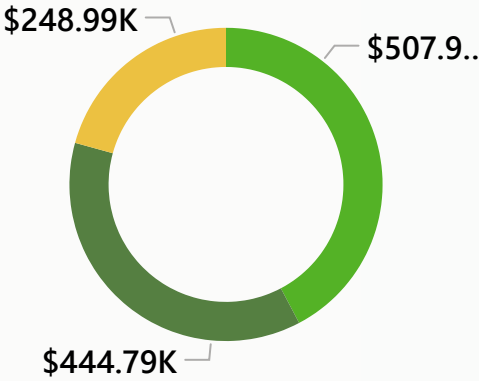


OUTLET ESTABLISHMENT

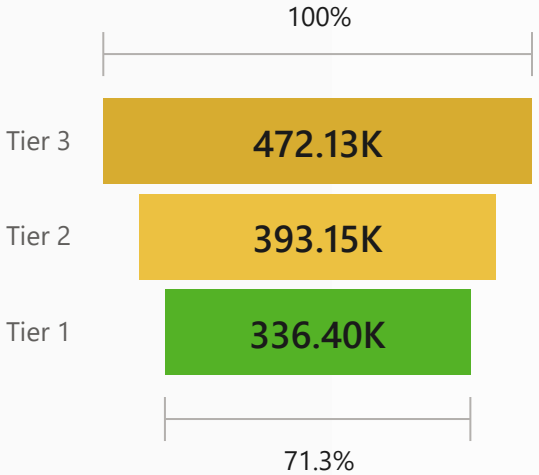


OUTLET SIZE

Medium Small High



OUTLET LOCATON



OUTLET TYPE

Outlet Type	Total Sales	No. of items	Avg Sales	Avg Rating	Item Visibility
Grocery Store	\$151.94K	1083	\$140	4	0.10
Supermarket Type1	\$787.55K	5577	\$141	4	0.06
Supermarket Type2	\$131.48K	928	\$142	4	0.06
Supermarket Type3	\$130.71K	935	\$140	4	0.06

\$1.20M

TOTAL SALES



\$141

AVERAGE SALES



3.9

AVERAGE RATINGS



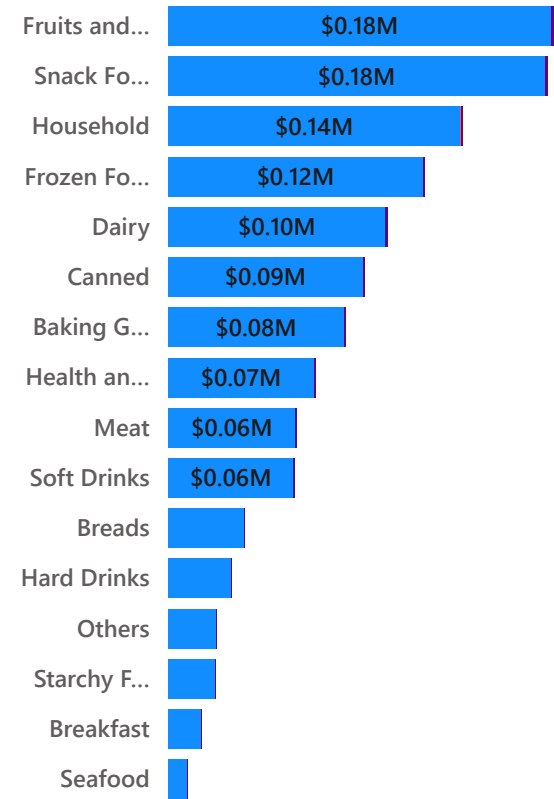
8523

NUMBER OF ITEMS



ITEM TYPE

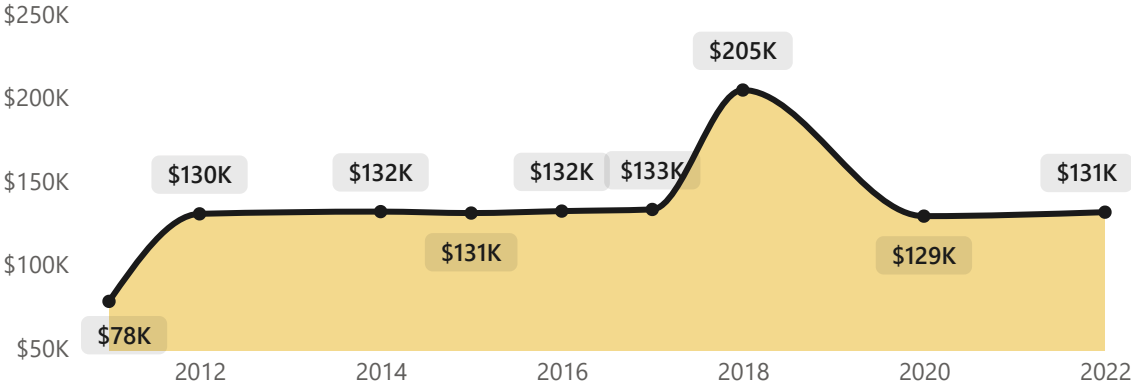
● Total Sales ● Avg Sales ● Avg Rating ▶



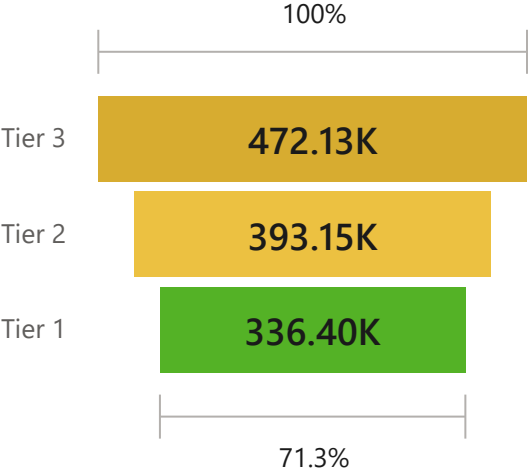
OUTLET TYPE

Outlet Type	Total Sales	No. of items	Avg Sales	Avg Rating	Item Visibility
Grocery Store	\$151.94K	1083	\$140	4	0.10
Supermarket Type1	\$787.55K	5577	\$141	4	0.06
Supermarket Type2	\$131.48K	928	\$142	4	0.06
Supermarket Type3	\$130.71K	935	\$140	4	0.06

OUTLET ESTABLISHMENT

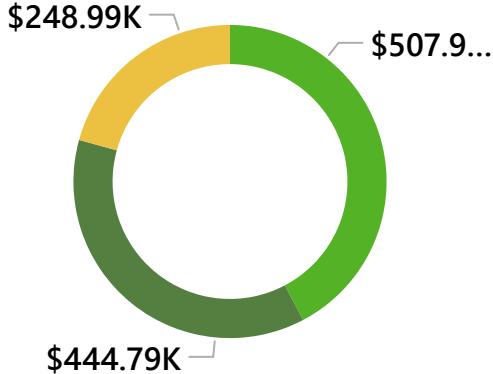


OUTLET LOCATON



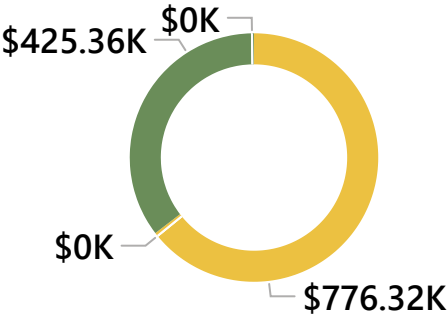
OUTLET SIZE

● Medium ● Small ● High



FAT CONTENT

● Low Fat ● Regular



FAT BY OUTLET

● Low Fat ● Regular

