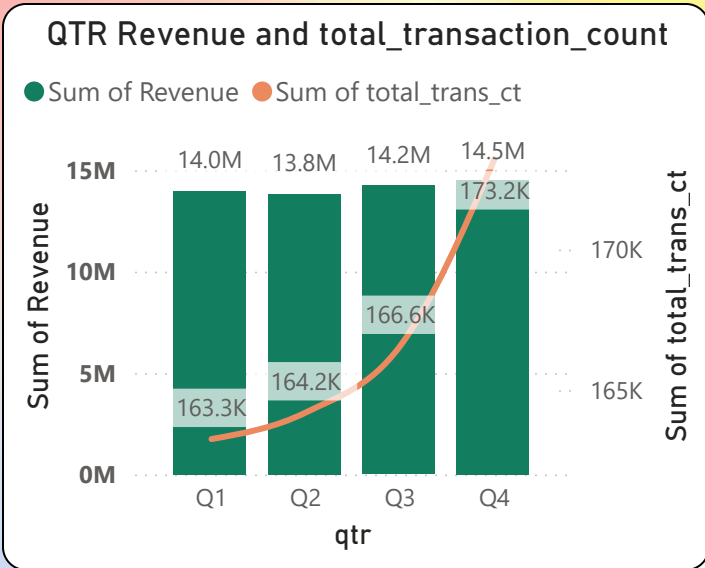

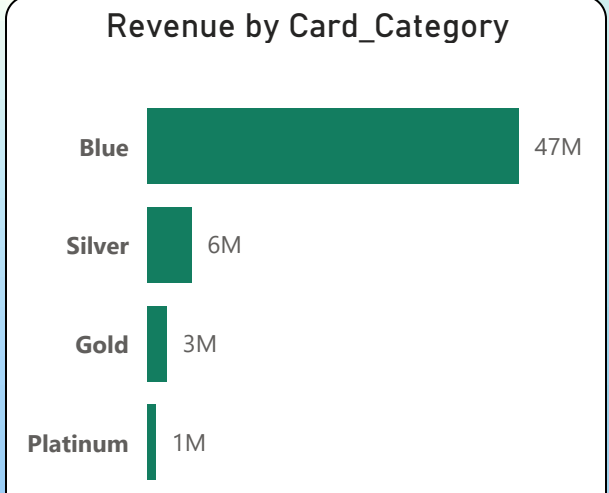
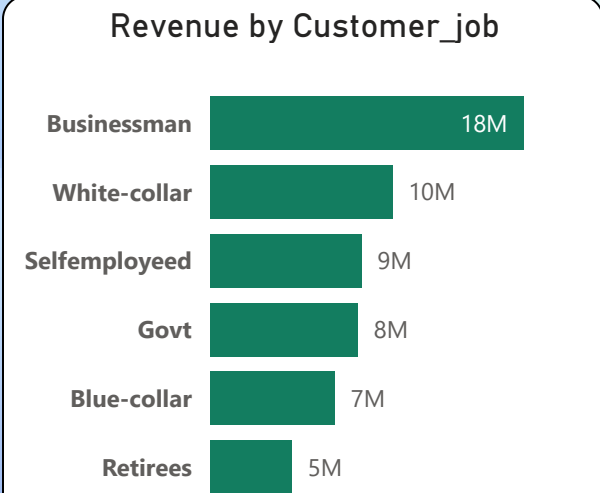
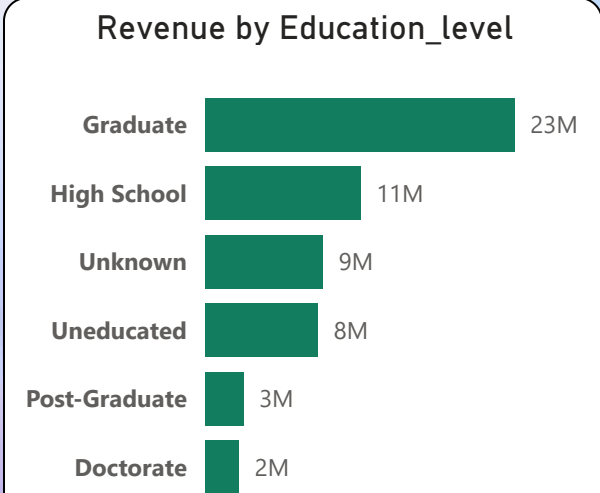
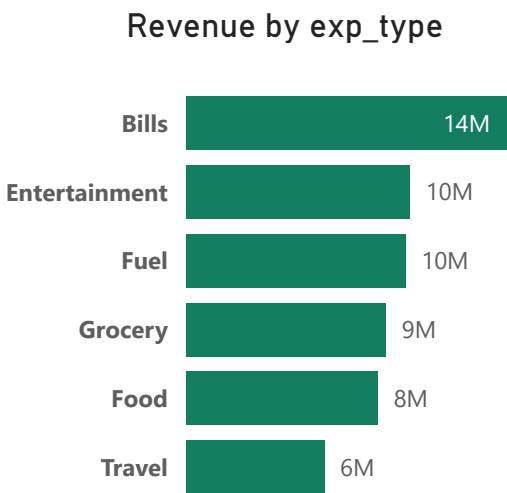


Credit Card Transaction Report

Revenue	Txn_Amount	Total Interest	Count
56.5M	45.5M	8.0M	667.2K

card_category	Sum of Revenue	Sum of interest_earned	Sum of annual_fees
Blue	47188612	6614173	2733690
Silver	5659109	821923	189590
Gold	2533682	384755	57565
Platinum	1135608	161629	20665
Total	56517011	7982480	3001510

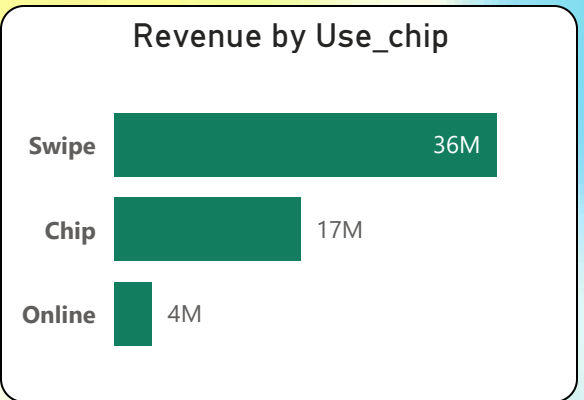


week_start_date

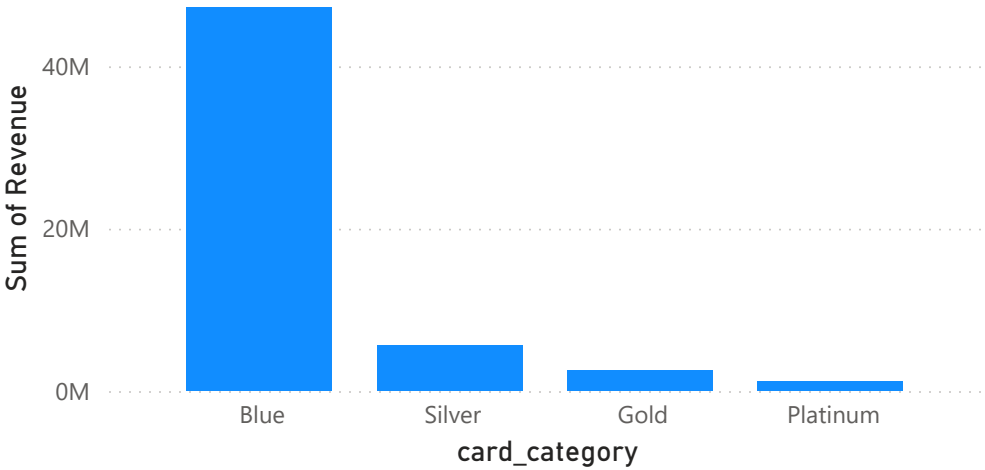
All

F M

Low Med High



Sum of Revenue by card_category

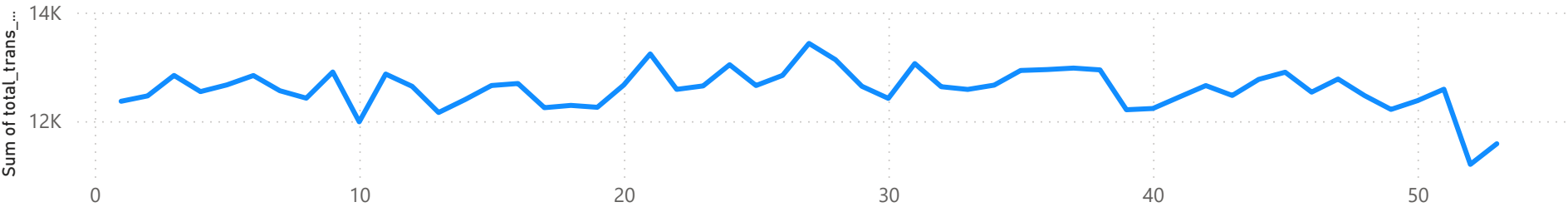


delinquent_acc	Blue-collar	Businessman	Govt	Retirees	Selfemployeed	White-collar	Total
0	14.75%	17.81%	14.00%	9.16%	23.87%	14.35%	93.94%
1	0.85%	0.99%	1.10%	0.61%	1.66%	0.85%	6.06%
Total	15.60%	18.80%	15.10%	9.77%	25.53%	15.19%	100.00%

week_num2	Previous_week_revenue	Current_week_revenue	wow_revenue
1		1035629	
2	1035629	1053089	1.7%
3	1053089	1148250	9.0%
4	1148250	1071919	-6.6%
5	1071919	1064578	-0.7%
6	1064578	1121745	5.4%

activation_30_days	%GT Count of activation_30_days
0	42.54%
1	57.46%
Total	100.00%

Sum of total_trans_ct by week_num2



Credit Card Customer Report

Q4

Q3

Q2

Q1

week_start_date

All

Revenue

56.5M

Income

588M

Total Interest

8.0M

css

3.19

Gold

Silver

Blue

Platinum

M

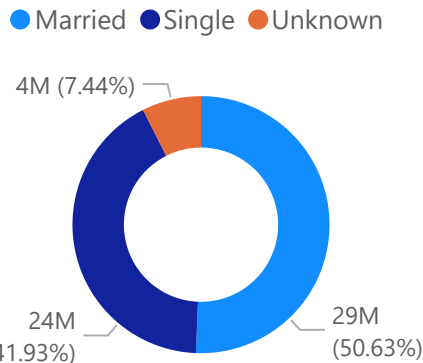
31M

F

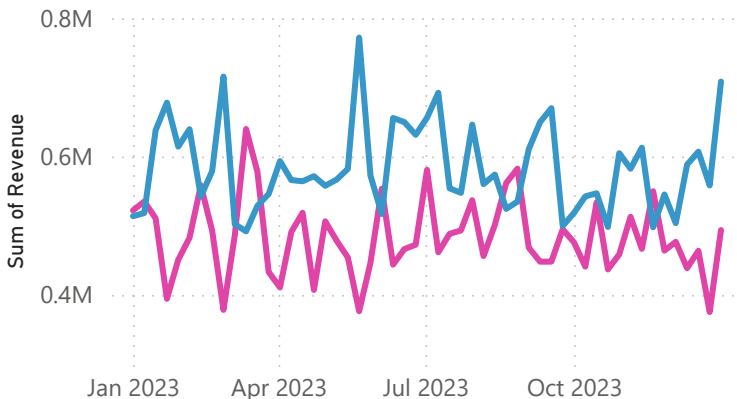
26M

customer_job	Sum of Revenue	Sum of interest_earned	Sum of income
Blue-collar	7040606	967751	73516911
Businessman	17697472	2584604	190350431
Govt	8335534	1182231	90834727
Retirees	4617448	641692	49619308
Total	56517011	7982480	587599783

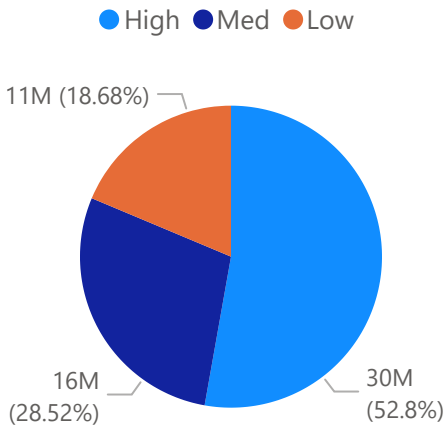
Revenue by Marital_status



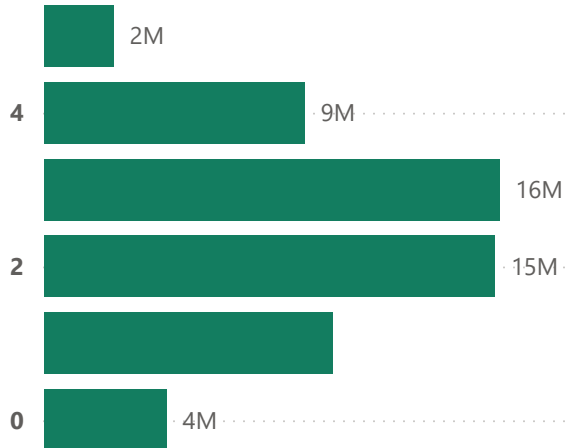
Revenue by Week



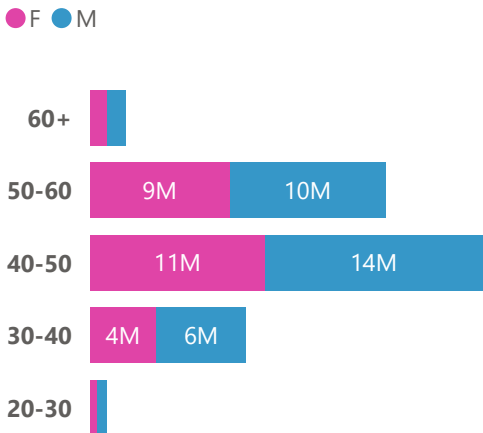
Revenue by Income Group



Revenue by Dependent



Revenue by Age_grp and Gender



Top 5 States

