

# BANK LOAN ANALYSIS | SUMMARY



## Total Loan Application

\$38.6K

MTD

4.3K

MoM

6.9%

## Total Funded Loan

\$435.8M

MTD

\$54.0M

MoM

13.0%

## Total Amount Received

\$473.1M

MTD

\$58.1M

MoM

15.8%

## Avg Interest Rate

12.0%

MTD

12.4%

MoM

3.5%

## Total Funded Loan

13.3%

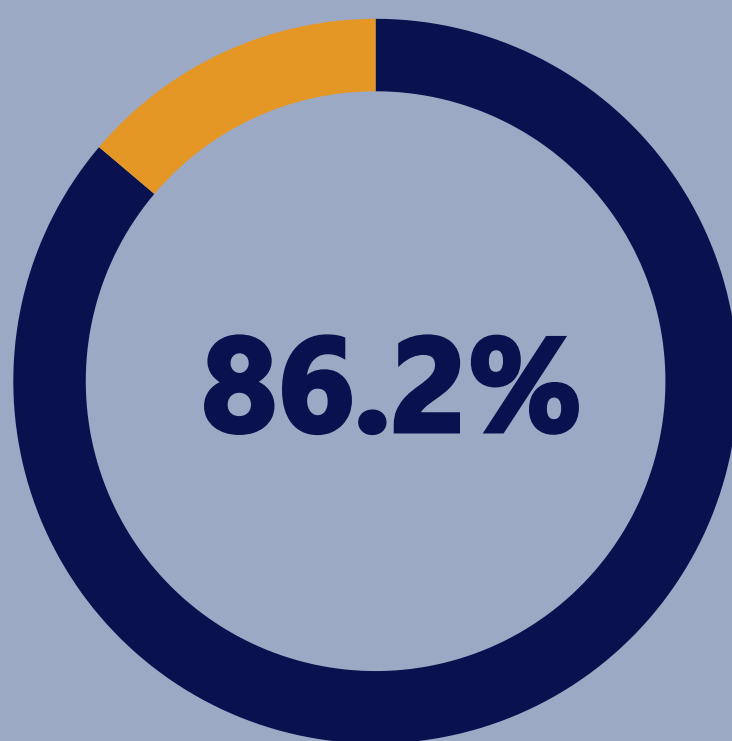
MTD

13.7%

MoM

2.7%

## GOOD LOAN ISSUED



### Good Loan Application

33K

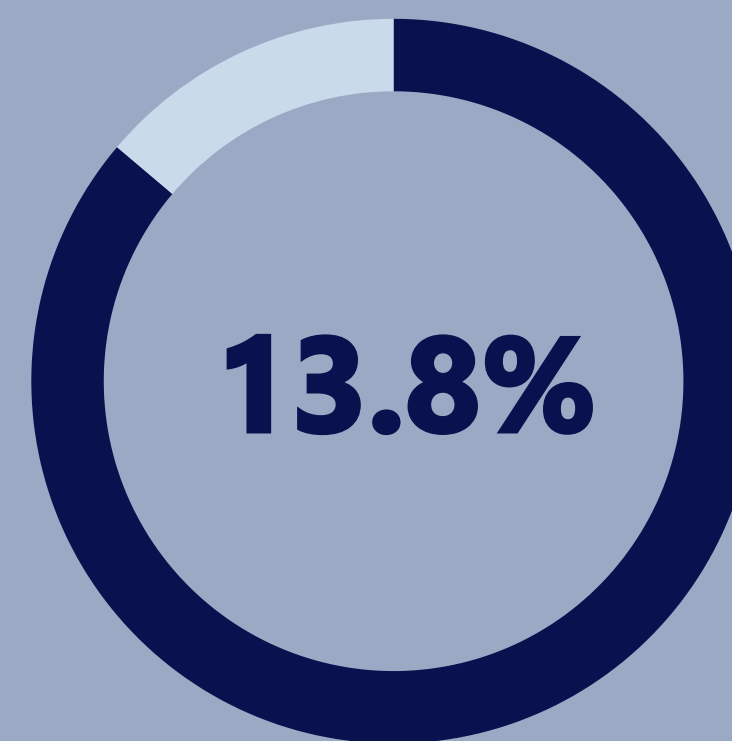
### Good Loan Funded Amount

\$370.2M

### Good Loan Total Receieved

\$435.8M

## BAD LOAN ISSUED



### Bad Loan Application

5K

### Bad Loan Funded Amount

\$65.53M

### Bad Loan Total Receieved

\$37.28M

## LOAN STATUS

loan_status	Total Loan Application	Total Funded Amount	Total Amount Recevied	MTD Total Funded Amount	MTD Total Amount Recevied	Avg Interest Rate	Avg DTI
Fully Paid	\$32,145	\$351,358,350	\$411,586,256	\$41,302,025	\$47,815,851	11.64%	13.17%
Charged Off	\$5,333	\$65,532,225	\$37,284,763	\$8,732,775	\$5,324,211	13.88%	14.00%
Current	\$1,098	\$18,866,500	\$24,199,914	\$3,946,625	\$4,934,318	15.10%	14.72%
Total	\$38,576	\$435,757,075	\$473,070,933	\$53,981,425	\$58,074,380	12.05%	13.33%

Summary

Overview

Detail View

## PURPOSE

All

## STATES

All

## GRADE

All

# BANK LOAN ANALYSIS | OVERVIEW



Summary

Overview

Detail View

SELECT MEASURE

Total Loan Applicat... ▾

PURPOSE

All ▾

STATES

All ▾

GRADE

All ▾

Total Loan Application

\$38.6K

MTD

4.3K

MoM

6.9%

Total Funded Loan

\$435.8M

MTD

\$54.0M

MoM

13.0%

Total Amount Received

\$473.1M

MTD

\$58.1M

MoM

15.8%

Avg Interest Rate

12.0%

MTD

12.4%

MoM

3.5%

Total Funded Loan

13.3%

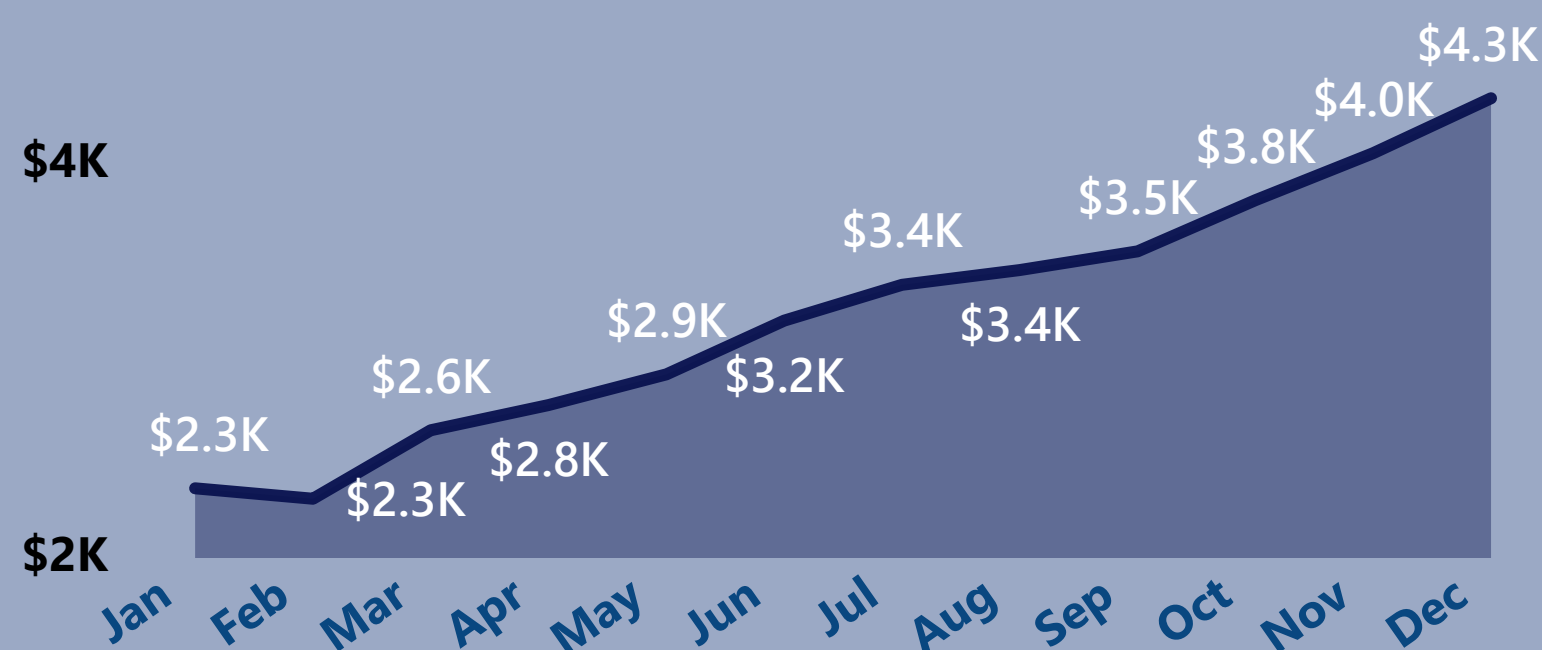
MTD

13.7%

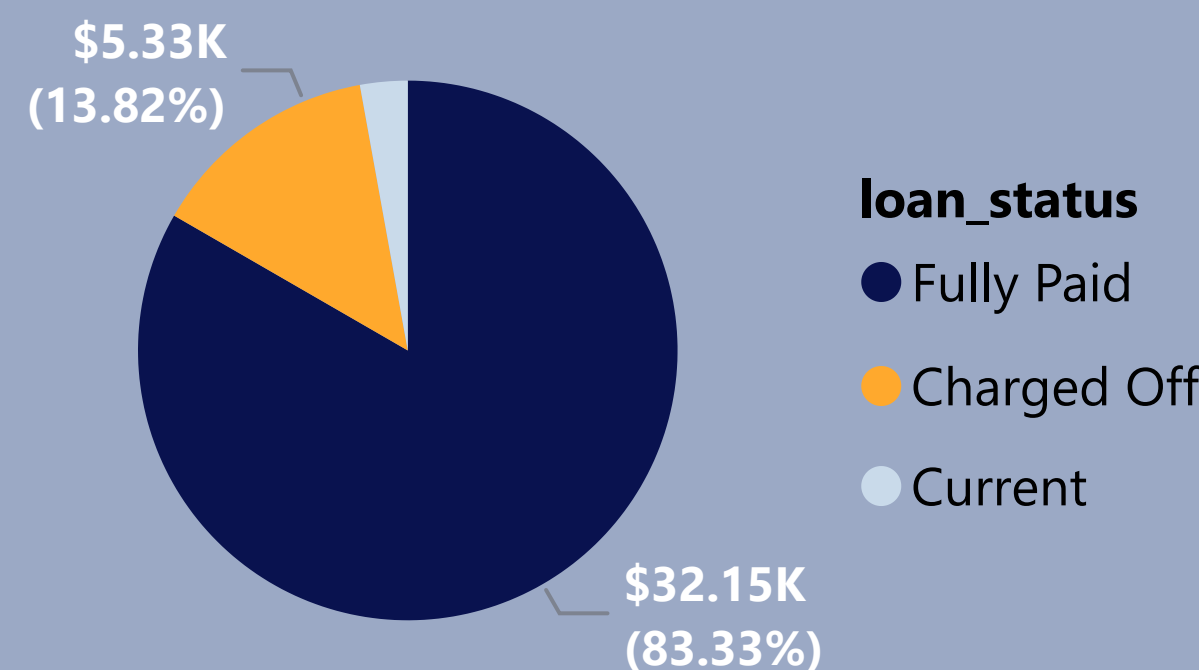
MoM

2.7%

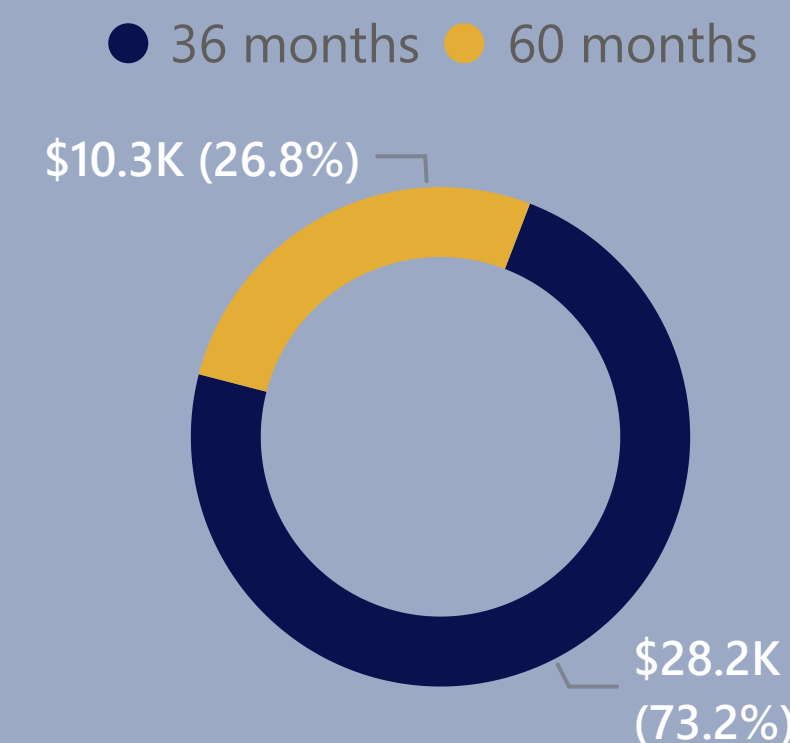
Total Loan Application by Month\_name



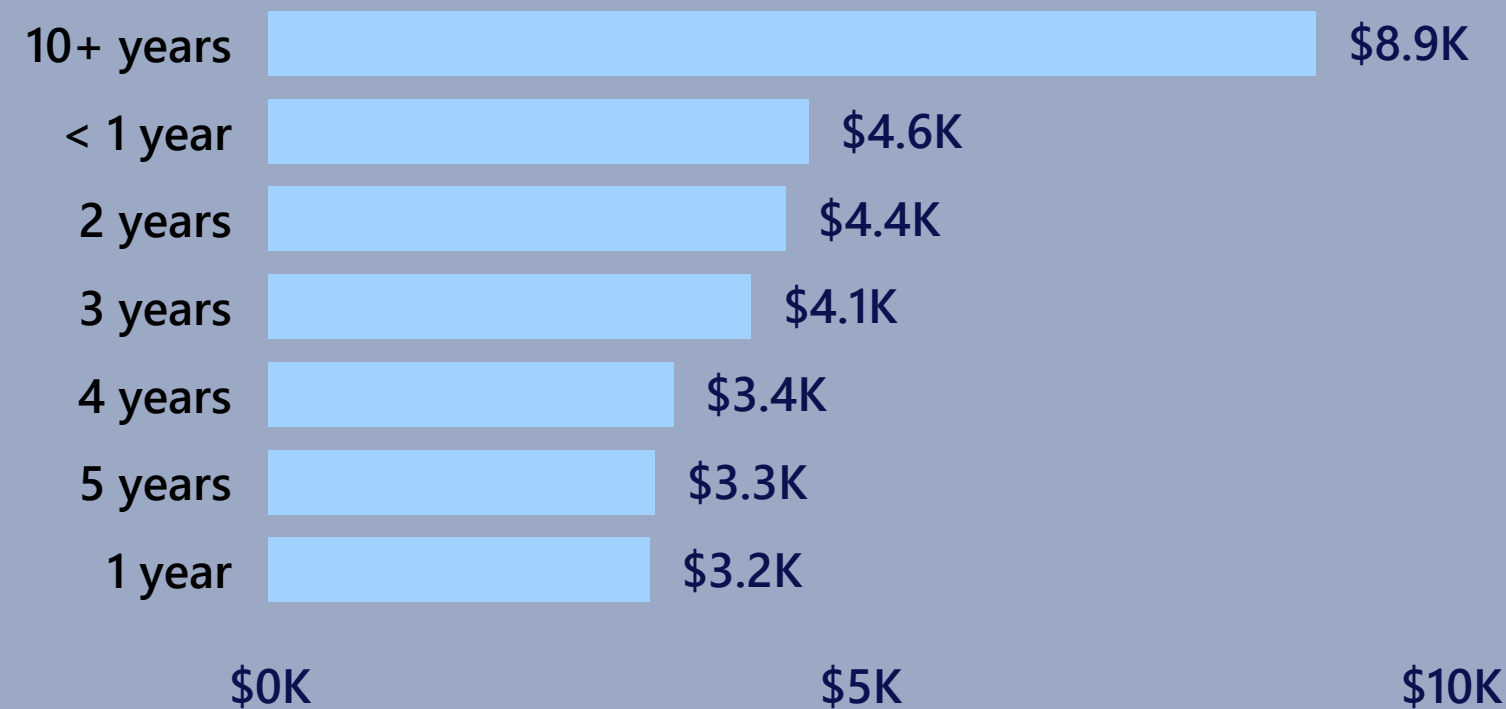
Total Loan Application by Loan Status



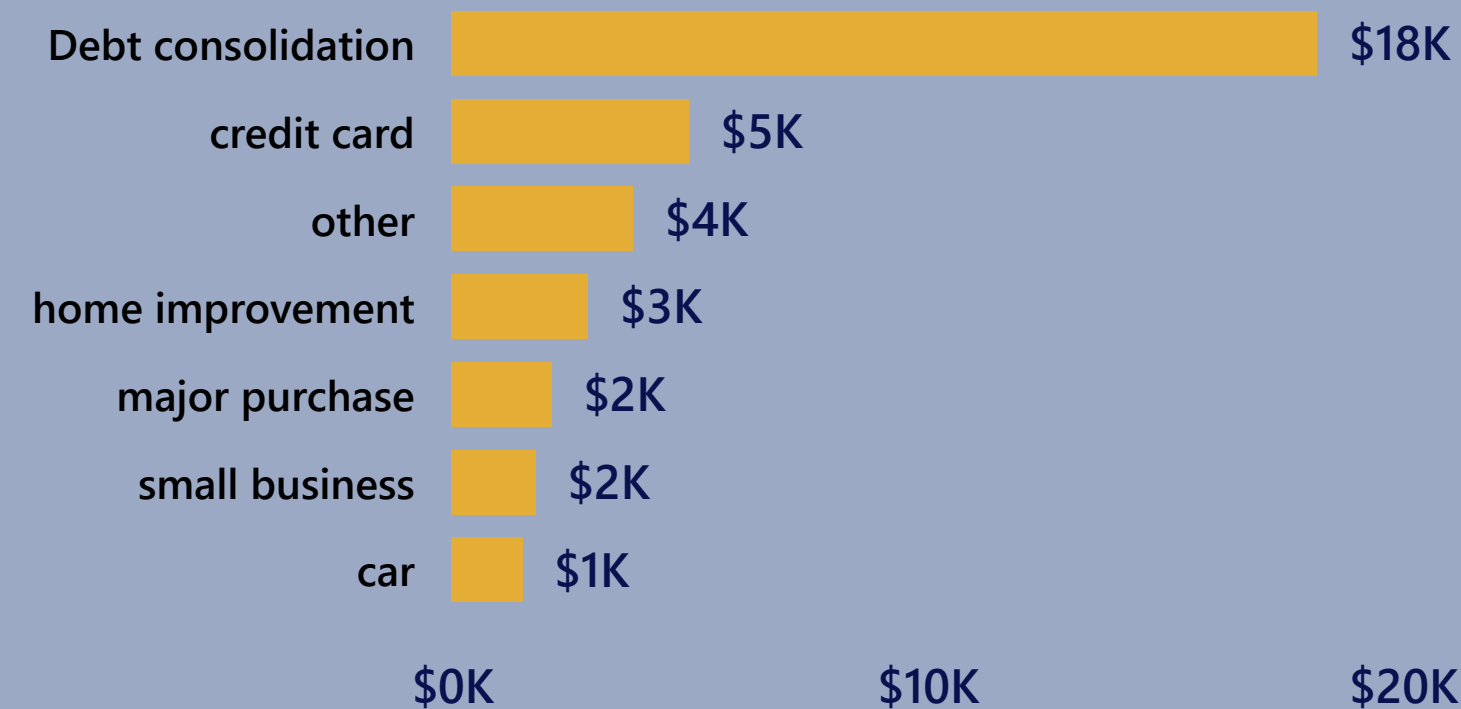
Total Loan Application by term



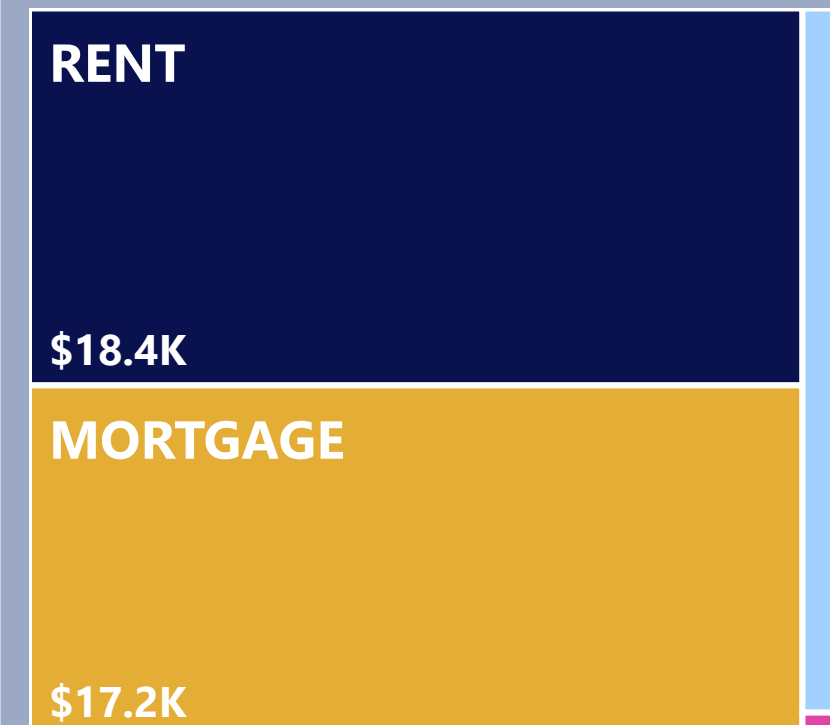
Total Loan Application by Employee Length



Total Loan Application by Purpose



Total Loan Application by Home\_Ownership



BANK LOAN ANALYSIS | DETAIL



Total Loan Application

\$38.6K

MTD

4.3K

MoM

6.9%

Total Funded Loan

\$435.8M

MTD

\$54.0M

MoM

13.0%

Total Amount Received

\$473.1M

MTD

\$58.1M

MoM

15.8%

Avg Interest Rate

12.0%

MTD

12.4%

MoM

3.5%

Total Funded Loan

13.3%

MTD

13.7%

MoM

2.7%

Summary

Overview

Detail View

PURPOSE

All

STATES

All

GRADE

All

ID	Purpose	Home Ownership	Grade	Sub_Grade	Issue_Date	Funded Amount	Int_rate	Installment	Amount Collection
55742	credit card	RENT	B	B5	Saturday, May 08, 2021	\$7,000	10.71%	228.22	\$8,216
57245	Debt consolidation	OWN	C	C2	Wednesday, March 10, 2021	\$1,200	13.11%	40.50	\$1,458
65426	car	MORTGAGE	B	B1	Monday, August 09, 2021	\$4,000	11.14%	131.22	\$2,755
65640	home improvement	MORTGAGE	C	C2	Saturday, May 08, 2021	\$5,000	11.34%	87.19	\$3,154
66964	Debt consolidation	MORTGAGE	D	D3	Tuesday, June 08, 2021	\$7,500	13.24%	253.58	\$9,129
68163	small business	MORTGAGE	A	A3	Wednesday, February 10, 2021	\$3,000	7.14%	92.82	\$3,342
68381	Debt consolidation	RENT	A	A5	Monday, March 08, 2021	\$6,625	8.63%	209.54	\$7,542
68817	major purchase	MORTGAGE	C	C1	Monday, March 08, 2021	\$10,000	11.03%	327.53	\$11,709
68926	moving	RENT	D	D2	Sunday, August 08, 2021	\$2,300	13.17%	77.69	\$2,797
69168	major purchase	RENT	E	E4	Thursday, April 08, 2021	\$5,000	15.13%	173.65	\$6,251
69351	other	MORTGAGE	A	A2	Saturday, May 08, 2021	\$6,000	8.00%	188.02	\$6,784