

Credit Card Transaction Report

Total Revenue
55M

Total Interest
45M

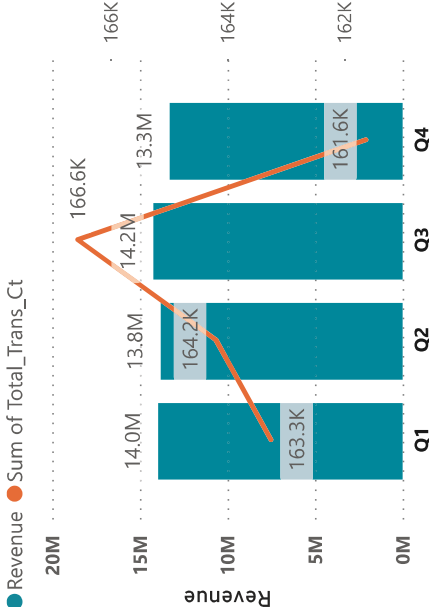
Transaction Amount
7.8M

Transaction Count
655.7K

Card_Category	Sum of Revenue	Sum of Total_Trans_Amt	Sum of Interest_Earned
Blue	46139398	36957875	6495888
Gold	2454072	2024078	373784
Platinum	1135608	953314	161629
Silver	5586332	4586746	812081
Total	55315410	44522013	7843382



Qtr Revenue & Transaction Count



Week_Start_Date

All

F M

Silver

Blue

Gold

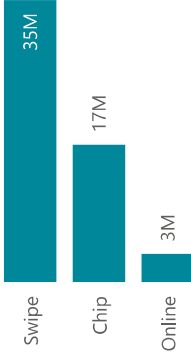
Platinum

Med

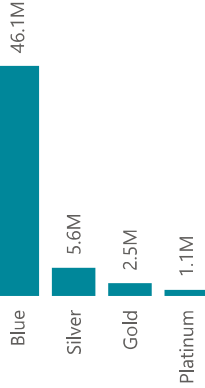
Low

High

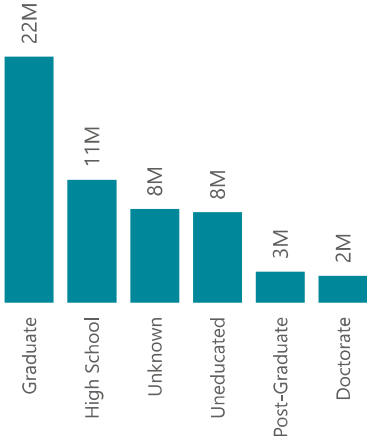
Revenue by Use Chip



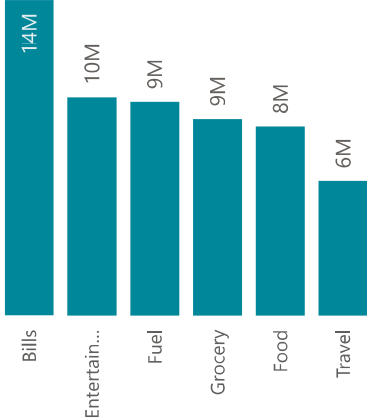
Revenue by Expenditure Type



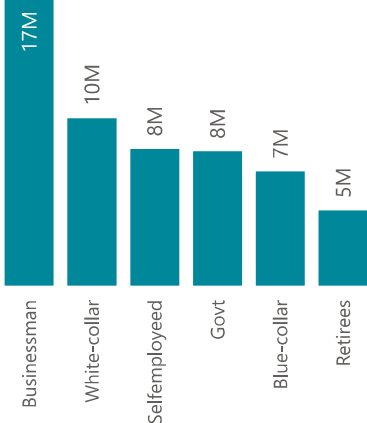
Revenue by Education



Revenue by Expenditure Type



Revenue by Customer Job



Credit Card Customer Report

Total Revenue
55M

Total Interest
8M

Income
576M

CSS
3.19

Week_Start_Date

All

Q4

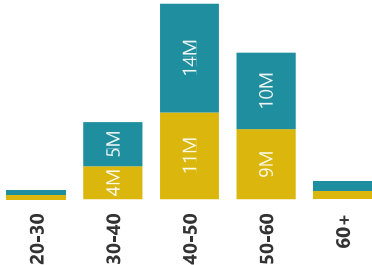
Q3

Q2

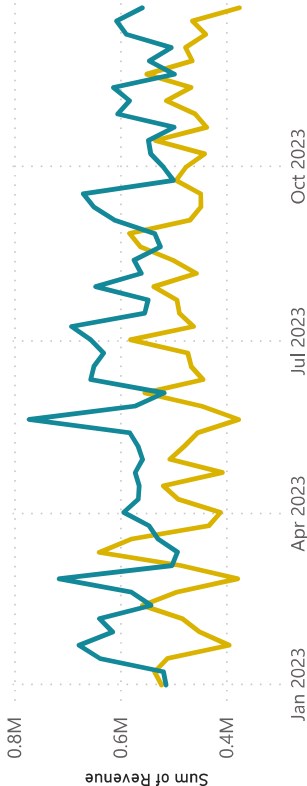
Q1



Revenue by Age Group

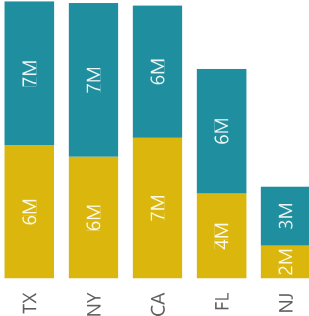


Revenue by Week

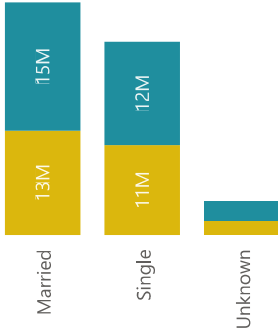


Customer_Job	Sum of Revenue	Sum of Interest_Earned	Sum of Income
Blue-collar	6904279	952801	72262158
Businessman	17387832	2539390	186959919
Govt	8111701	1160016	88773989
Retirees	4535184	630359	48675030
Selfemployed	8261758	1119742	75313288
White-collar	10114656	1441074	103930055
Total	55315410	7843382	575914439

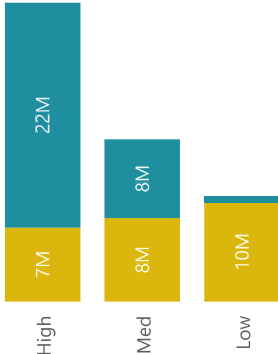
Top 5 States



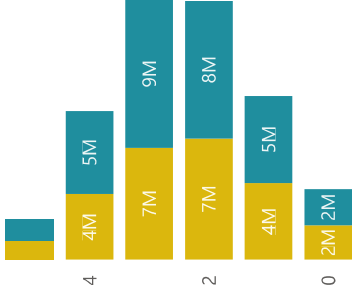
Revenue by Marital Status



Revenue by Income Group



Revenue by Dependent



Revenue by Education

