

# Dairy Insights & Summary Report



year

All



Total No of Cows

237.7K



Total Land Area...

2.2M



Availability in stock

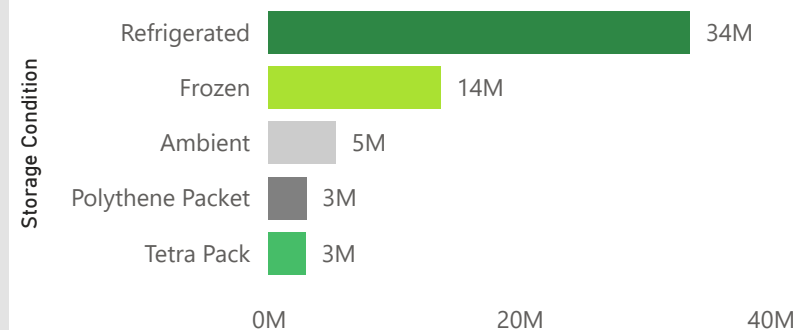
1.1M



Total Revenue

58.7M

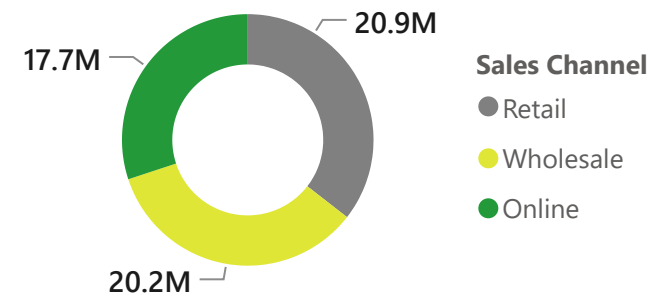
Sum of Approx. Total Revenue(INR) by Storage Condition



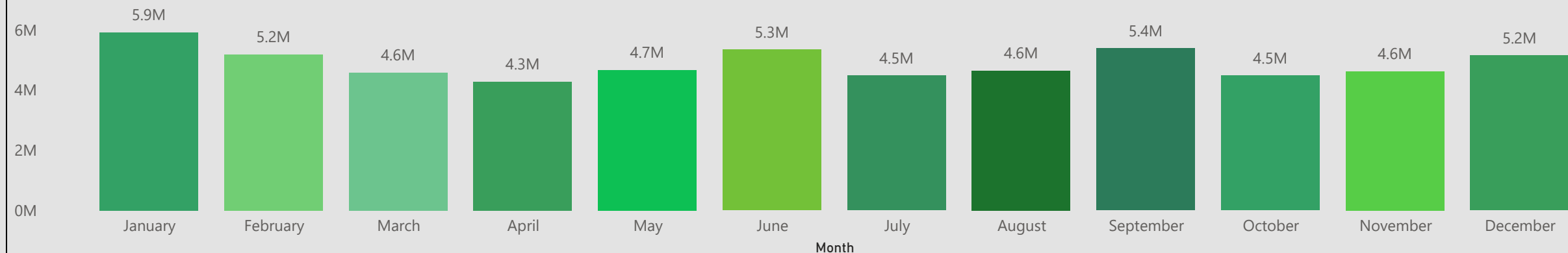
Farm Size Revenue



Sales Channel Wise Revenue



Total Revenue by month



# Sales Insight & Summary report



Total Sold Quantity

1M

Total price per unit sold

237K

Total reordered quantity

472K

Total Minimum Stock Threshold

241K

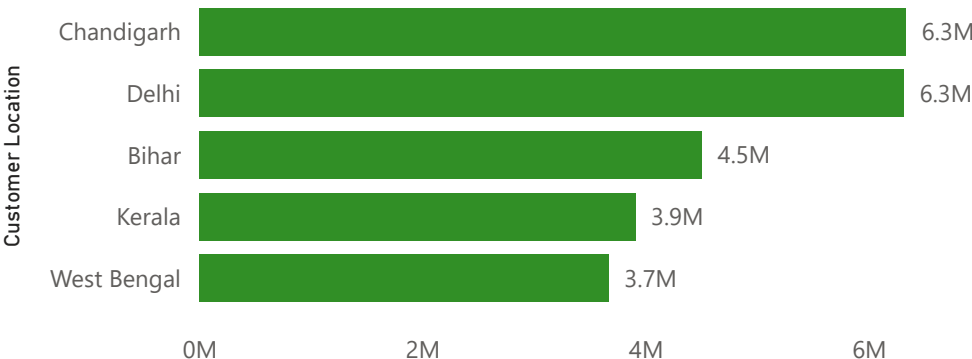
year

All

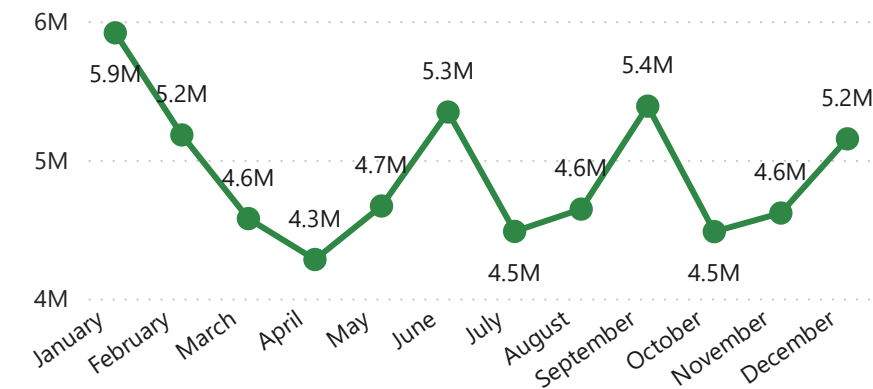
Brand

All

## Top 5 Customer Location by Revenue



## Revenue Forecasting



## Quantity Analysis

● Sum of Quantity in Stock (liters/kg) ● Sum of Quantity Sold (liters/kg) ● Sum of Minimum Stock Threshold (liters/kg) ● Sum of Reorder Quantity (liters/kg)

