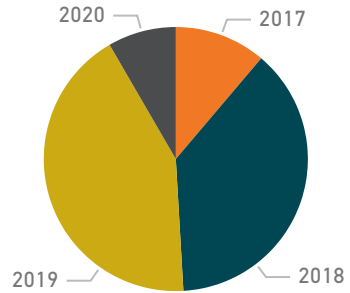


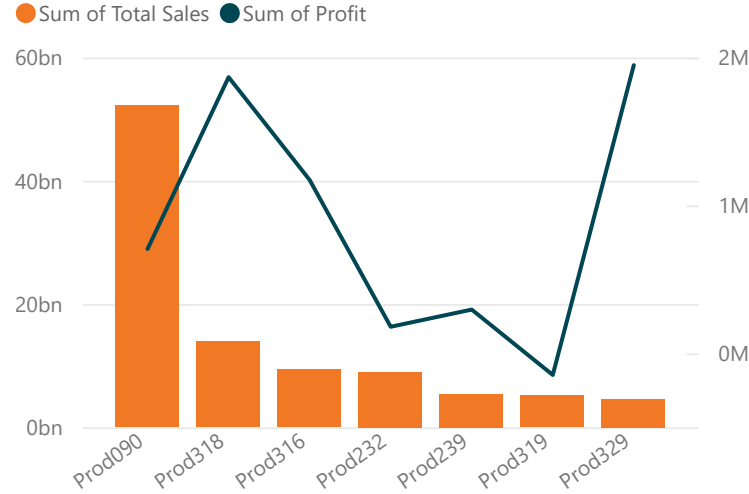
Year, Month

All

Sum of Profit by Year



Sum of Total Sales and Sum of Profit by Product Code



Sum of Sales Qty b...



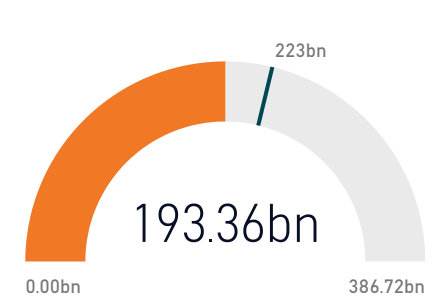
24.64M

Sum of Profit

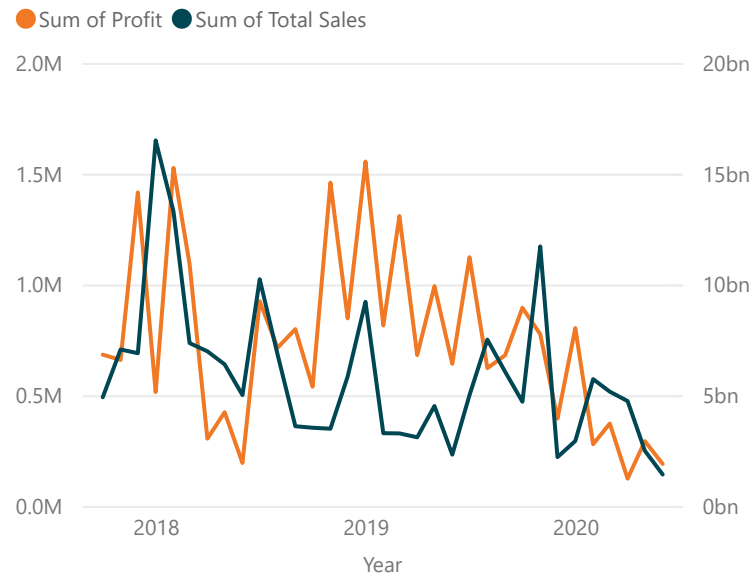
193.36bn

Sum of Total Sales

Sum of Total Sales and Sum of Targ...



Sum of Profit and Sum of Total Sales by Year and Month



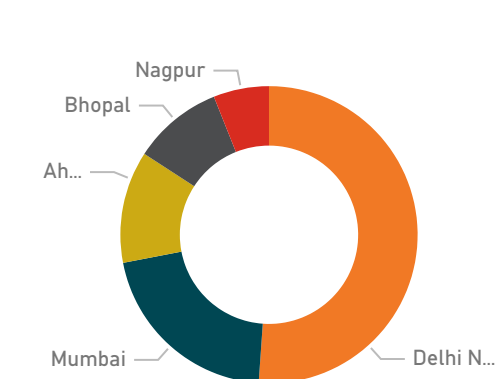
Sum of Total Sales and Sum of Tar...



Product Code	Sum of Total Sales
Prod090	52,20,57,05,388.00
Prod318	13,92,77,97,577.00
Prod316	9,39,38,30,471.00
Prod232	8,94,30,08,432.00
Prod239	5,40,56,92,000.00
Total	89,87,60,33,868.00

Customer Name	Sum of Total Sales
Electricalsara Stores	64,21,83,82,284.00
Premium Stores	31,27,50,35,385.00
Surge Stores	16,45,71,26,372.00
Leader	12,46,71,15,281.00
Excel Stores	9,74,09,28,556.00
Total	1,34,15,85,87,878.00

Sum of Profit by Market Name



Sum of Total Sales and Sum of Sales Qty by Year

