

CREDIT CARD TRANSACTION REPORT

Revenue

55.3M

Amount

44.5M

Interest

7.8M

Count

655.7K

Week over week revenue

week_num2 wow_revenue

11 0.15

44 0.14

31 0.14

Total -0.13

card_category Sum of Revenue Sum of total_trans_amt Sum of interest_earned

Blue 46139398 36957875 6,495,887.74

Silver 5586332 4586746 812,081.28

Gold 2454072 2024078 373,784.16

Platinum 1135608 953314 161,629.05

Weekly

All

Quarter

Q4 Q3 Q2 Q1

Gender

F M

Card type

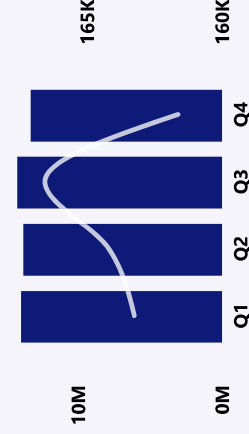
Silver Blue Gold Platinum

Income

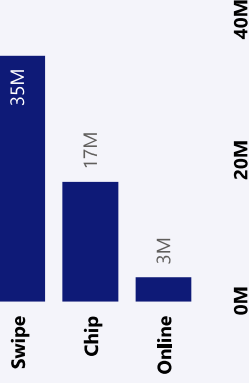
Low Med High

Sum of Revenue by Sum of Total transaction count per quarter

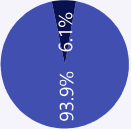
Sum of Revenue Sum of total_trans_ct



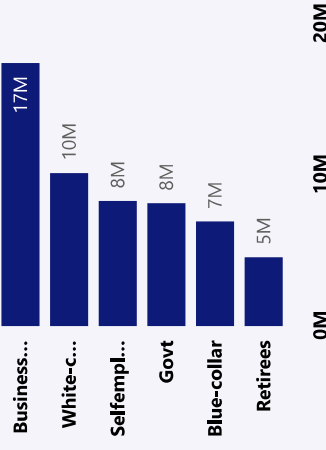
Sum of Revenue by Expenditure type



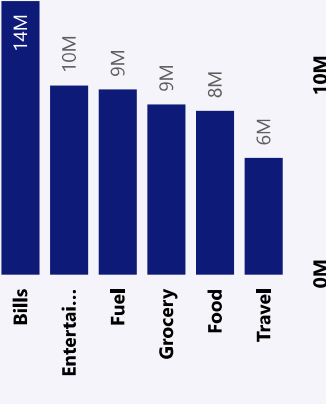
Delinquent accounts



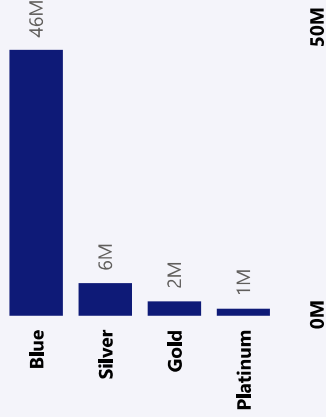
Sum of Revenue by Job type



Sum of Revenue by Expenditure type



Sum of Revenue by Card category



Sum of Revenue by Eduaction level

