

CREDIT CARD TRANSACTION REPORT

Revenue

55M

Amount

45M

Total
Interest

8M

Count

656K

Card_Category	Sum of Revenue	Sum of Total_Trans_Amt	Sum of Interest_Earned
---------------	----------------	------------------------	------------------------

Blue	46139398	36957875	6495888
------	----------	----------	---------

Gold	2454072	2024078	373784
------	---------	---------	--------

Platinum	1135608	953314	161629
----------	---------	--------	--------

Silver	5586332	4586746	812081
--------	---------	---------	--------

Total	55315410	44522013	7843382
--------------	-----------------	-----------------	----------------

Q4

Q3

Q2

Q1

Week_Start_Date

All

F

M

Silver

Blue

Gold

Platinum

Med

Low

High

Revenue by Use Type

Swipe

35M

Chip

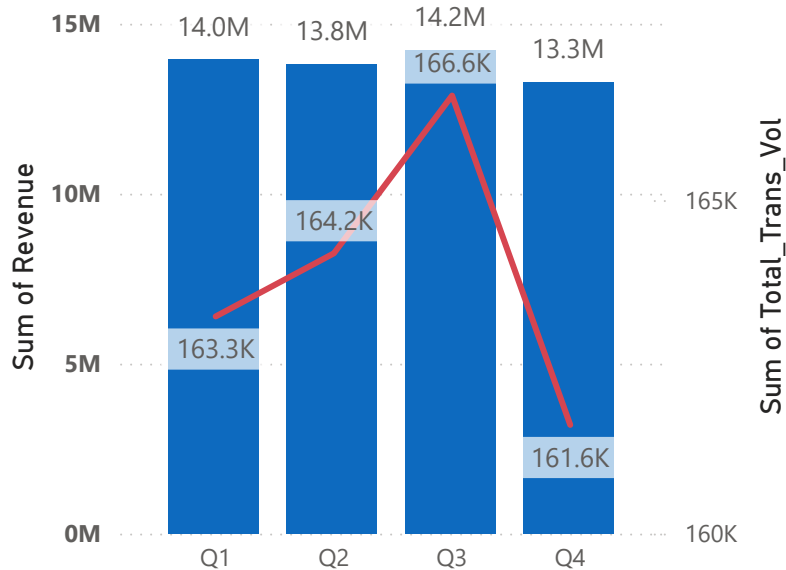
17M

Online

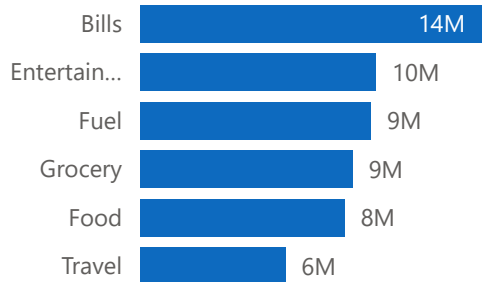
3M

QTR Revenue and Total Trans Count

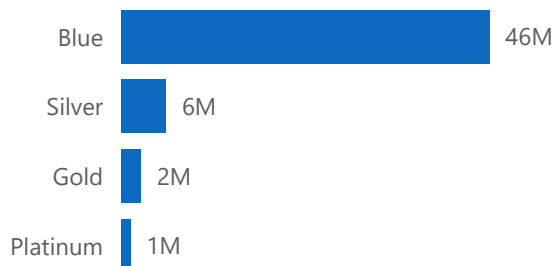
Sum of Revenue Sum of Total_Trans_Vol



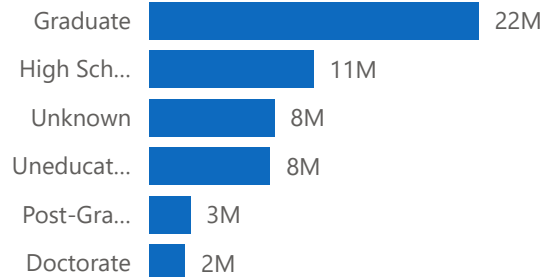
Revenue by Expenditure Type



Revenue by Card Type



Revenue by Education Type



Revenue by Job Type

