

Credit Card Customer Report

Q4

Q3

Q2

Q1

Week_Start_Date

All

Revenue

55M

Interest

7.84M

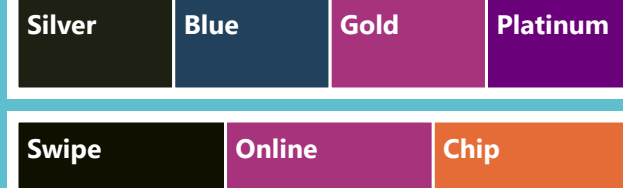

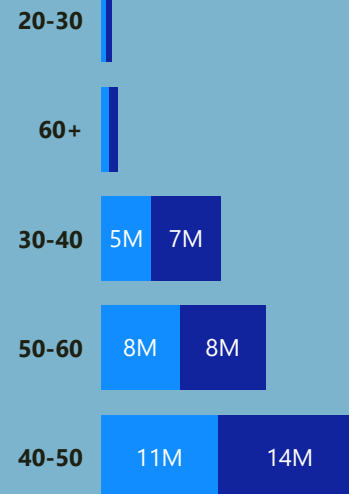
Income

576M

CSS

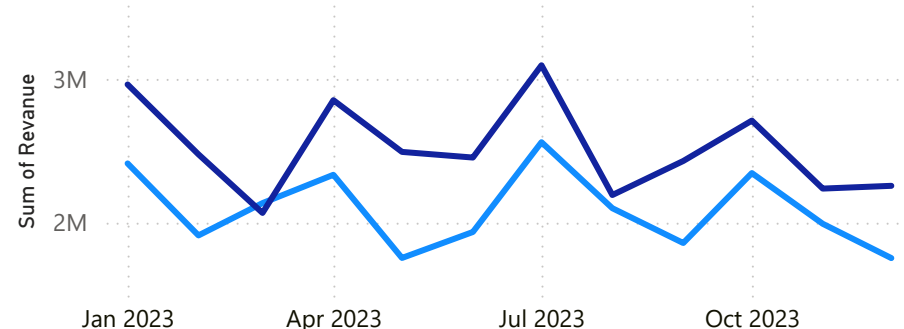
3.19

Revenue by Age Group




Sum of Revenue by Year, Month and Gender

Gender ● F ● M

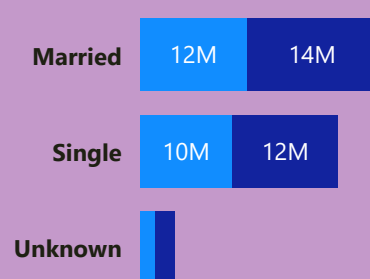


Customer_Job	Sum of Revenue	Sum of Interest_Earned	Sum of Income
Businessman	17387832	25,39,390.31	186959919
White-collar	10114656	14,41,073.93	103930055
Selfemployed	8261758	11,19,741.81	75313288
Govt	8111701	11,60,016.37	88773989
Blue-collar	6904279	9,52,800.57	72262158
Retirees	4535184	6,30,359.24	48675030
Total	55315410	78,43,382.23	575914439

Top 5 states

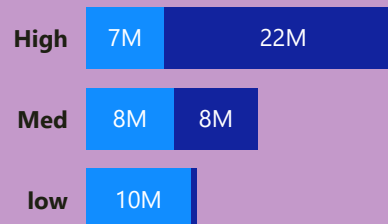


Revenue by Marital Status

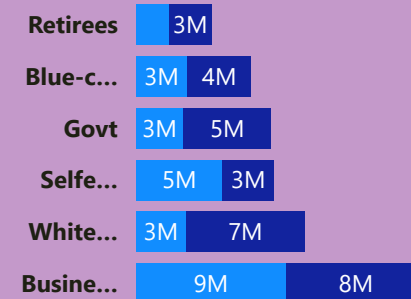


Revenue by Income Group

Gen... ● F ● M



Revenue by Dependent



Revenue by Education

