








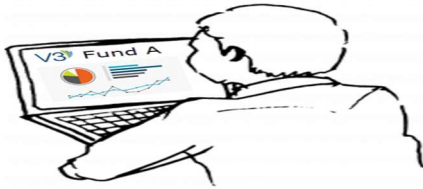




Storyboard : Fund IRR – V3 data

		
<p>Fund manager Josh wants to know how his fund is performing.</p>	<p>Josh logs into V3 Analytics.</p>	<p>Josh identifies what he wants to do</p> <ul style="list-style-type: none"> • Select Fund IRR
		
<p>Josh chooses first criteria:</p> <ul style="list-style-type: none"> • Fund Name – Fund A 	<p>Josh chooses second criteria:</p> <ul style="list-style-type: none"> • Class Fund = No 	<p>Josh chooses second criteria:</p> <ul style="list-style-type: none"> • Type = LP
		
<p>Josh runs the calc</p>	<p>Josh exports and verify results.</p>	<p>Josh saves model .</p> <ul style="list-style-type: none"> • Fund A
		
<p>Josh design dashboards/widgets</p>	<p>Josh prints dashboard and emails, it to his partners</p>	<p>Josh post Dashboard to Investor Portal (Nice to Have)</p>