

FLEET PERFORMANCE DASHBOARD

Route Name

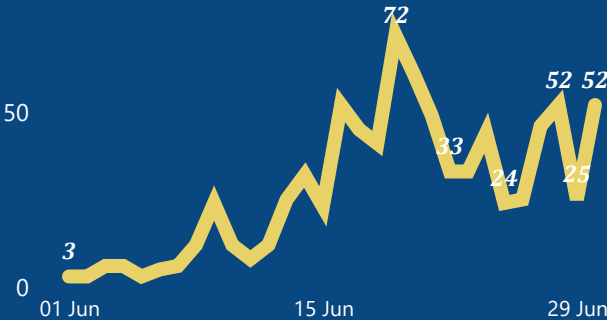
All

Analyst Remark

All

Trip id Vehicle

Day-Wise created Trips



Vehicle Performance

Trip/Route Name	TRIP ETA	Count
CPCL, Chennai to DCBL-Kadapa Plant	Early	195
Karaikal Port to DCBL-Dalmiapuram Plant	Early	178
Karaikal Port to DCBL-Ariyalur Plant	Early	146
Jaigarh Port to DCBL- Yadwad Plant	Early	101
Karaikal Port to DCBL-Ariyalur Plant	Delayed	60
Jaigarh Port to DCBL- Yadwad Plant	Delayed	47
Total		834

Duration(Time)

by 5 H 46 M
by 5 H 44 M
by 5 H 41 M
by 5 H 4 M
by 5 H 35 M
by 5 H 26 M
by 5 H 18 M
by 5 H 14 M
by 5 H 10 M

Total Trips

834

Avg Trips

28

Max Trips

72

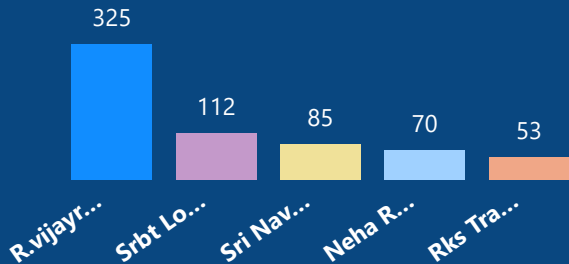
Min Trips

3

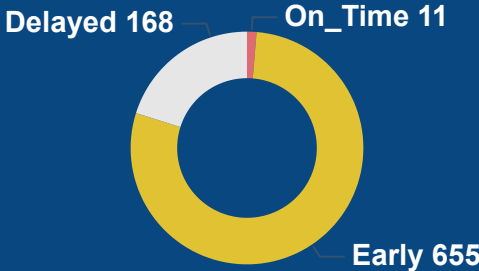
Seals Report

Seals Report	Count
MATCHED = 20, MISMATCH = 0	432
MATCHED = 40, MISMATCH = 0	390
MATCHED = 0, MISMATCH = 20	9
MATCHED = 39, MISMATCH = 1	3
Total	834

Top Transporter



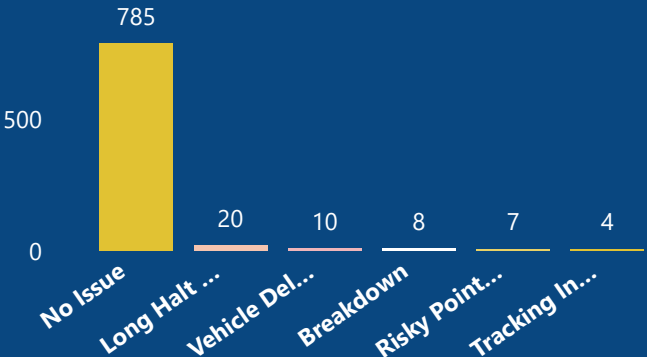
TRIP ETA



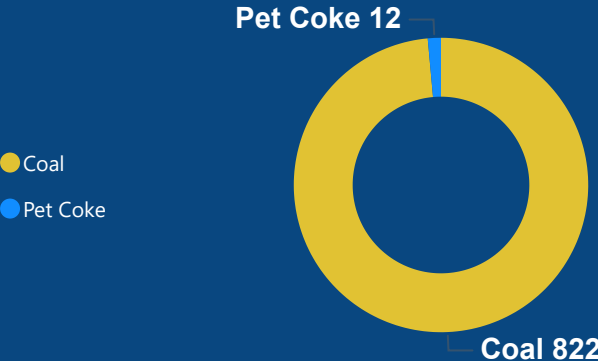
Hub

Source	Destination Hub	Count
Karaikal Port	Dalmiapuram	227
CPCL, Chennai	Kadapa	210
Karaikal Port	Ariyalur	208
Jaigarh Port	Yadwad	150
MRPL	Yadwad	30
Karaikal Port	Kadapa	9
Total		834

Vehicle Status



Material Type



Trip id	Vehicle
3519	UP35AT1288
3520	KA29C2439
3521	KA48A4066
3522	KA28AA7951
3523	KA28AA4180
3524	UP35AT1190
3525	KA22AA8007
3526	KA22AA8008
3527	KA28AA8075
3528	UP35AT1291
3529	UP35AT1292
3530	KA48A2812
3531	KA22AA6737
3532	KA22AA6736
3533	UP35AT1284
3534	KA28AA7800
3535	KA29C0945
3536	KA29C0950
3537	KA48A1405
3538	UP35AT1285
3539	KA28AA8002
3540	KA48A1432
3541	KA48A1919
3542	KA29C0949
3543	KA29C0946
3544	KA29C0865
3545	KA29C0948
3546	KA28AA0736
3547	KA25AB8710
3548	KA28AA0718
3549	KA22AA6737
3550	MH09FL5204
3551	TN99J0741
3552	TN88L7612
3553	TN91Q1110
3554	TN91P1246