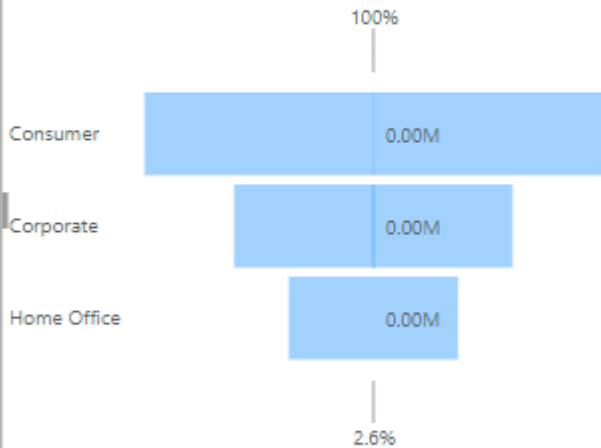


City	Sum of Quantity	Sum of Profit
Aberdeen	3	\$7
Abilene	2	(\$4)
Akron	65	(\$187)
Albuquerque	65	\$634
Alexandria	84	\$319
Allen	13	(\$40)
Allentown	20	(\$226)
Altoona	9	(\$1)
Amarillo	32	(\$388)
Anaheim	112	\$1,234
Andover	13	\$124
Ann Arbor	23	\$229
Antioch	3	\$9
Total	37873	\$2,86,397

Sales by Segment



Region

- ☐ Central
- ☐ East
- ☐ South
- ☐ West

Year

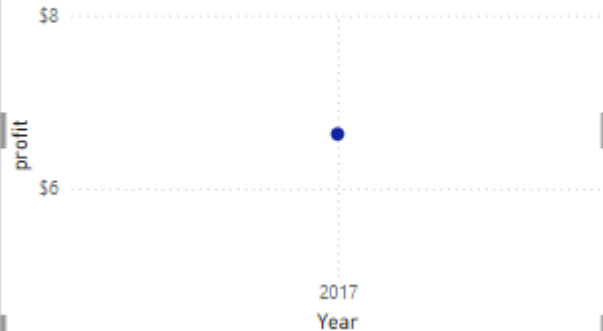
- ☐ 2014
- ☐ 2015
- ☐ 2016
- ☐ 2017

State

- ☐ Alabama
- ☐ Arizona
- ☐ Arkansas
- ☐ California
- ☐ Colorado
- ☐ Connecticut
- ☐ Delaware
- ☐ District of Columbia
- ☐ Florida

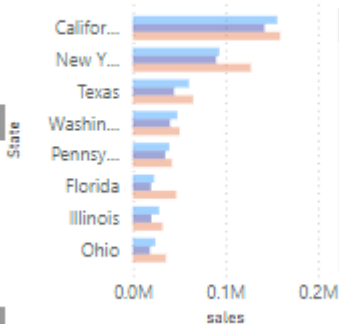
Profit by Year and Category

Category ● Office Supplies



Sales by State and Category

Categ... ● Furniture ● Office Supp... ●



Sales by State and Category

Category Furniture Office Supplies Technology

