



887.9K

Total Sales

108.80K

Total Profit

2012

Total Orders

441.31

Average Order Value

Category

- ☐ Furniture
- ☐ Office Supplies
- ☐ Technology

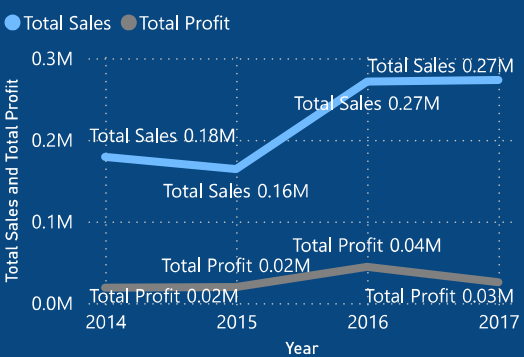
Region

- ☐ Central
- ☐ East
- ☐ South
- ☐ West

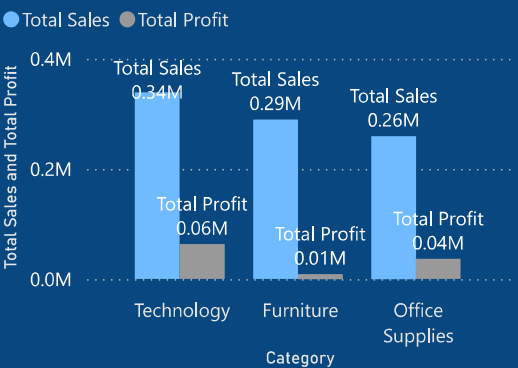
Year

- ☐ 2014
- ☐ 2015
- ☐ 2016
- ☐ 2017

Total Sales and Total Profit by Year



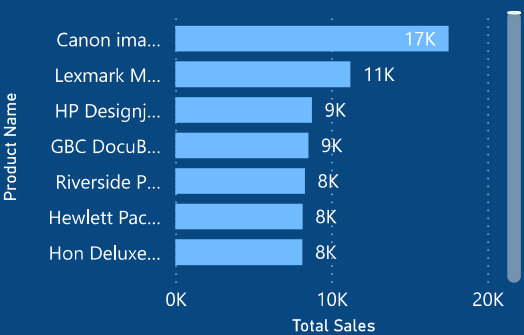
Total Sales and Total Profit by Category



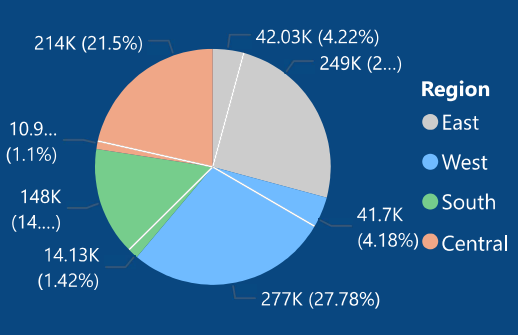
Total Sales by Region



Total Sales by Product Name



Total Profit and Total Sales by Region



Sum of Quantity by State

