

Presence Insights

89.7%

Presence %

11.2%

WFH %

1.7%

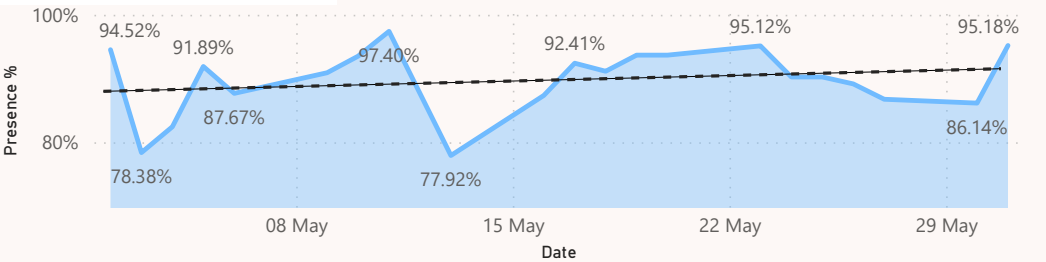
SL %

| Name          | Presence % | WFH %  | SL %   |
|---------------|------------|--------|--------|
| Aditya Walls  | 88.24%     | 13.33% | 0.00%  |
| Adriel Pace   | 95.45%     | 9.52%  | 0.00%  |
| Adyson Moyer  | 95.45%     | 23.81% | 0.00%  |
| Ana Little    | 86.36%     | 0.00%  | 0.00%  |
| April Ayers   | 95.45%     | 0.00%  | 4.55%  |
| Athena Rios   | 94.12%     | 6.25%  | 0.00%  |
| Ayanna Atkins | 59.09%     | 15.38% | 22.73% |
| Bo Cordova    | 95.45%     | 14.29% | 0.00%  |
| Boston Morse  | 90.91%     | 0.00%  | 0.00%  |
| Total         | 89.75%     | 11.23% | 1.68%  |

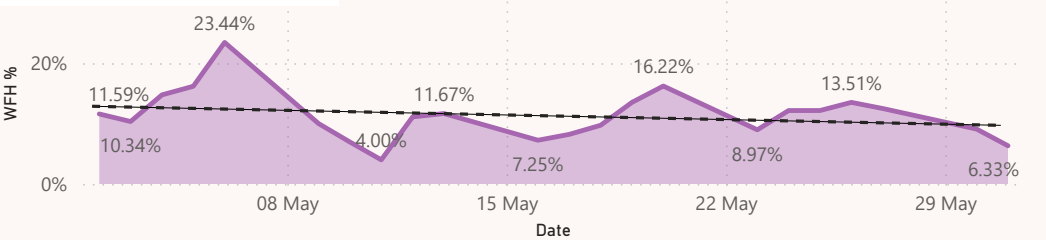
| Name          | 02 May 2022 | 03 May 2022 |   |
|---------------|-------------|-------------|---|
| Aditya Walls  |             |             |   |
| Adriel Pace   | P           | P           | F |
| Adyson Moyer  | P           | P           | F |
| Ana Little    | P           | P           | F |
| April Ayers   | P           | P           | F |
| Athena Rios   |             |             |   |
| Ayanna Atkins | D           | D           | F |
| Total         | HPL         | FFL         | F |

SL - Sick Leave, WFH - Work From Home

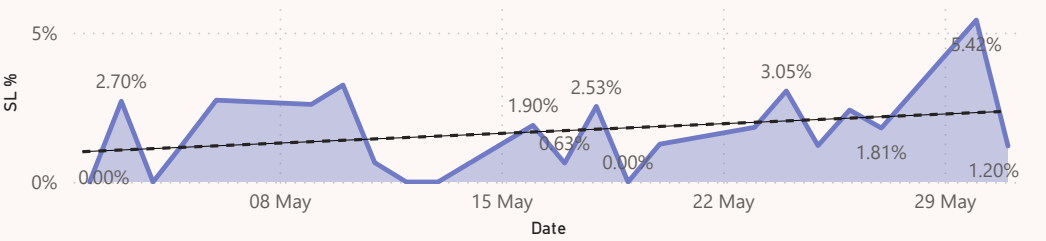
% of Attendance over time



% of WFH over time



% of SL over time



| Day of week | Presence % |
|-------------|------------|
| Fri         | 86.54%     |
| Mon         | 90.74%     |
| Thu         | 90.58%     |
| Tue         | 90.13%     |
| Wed         | 90.38%     |
| Total       | 89.75%     |

| Day of week | WFH %  |
|-------------|--------|
| Fri         | 15.93% |
| Mon         | 9.37%  |
| Thu         | 13.58% |
| Tue         | 8.71%  |
| Wed         | 9.93%  |
| Total       | 11.23% |

| Day of week | SL %  |
|-------------|-------|
| Fri         | 1.44% |
| Mon         | 2.41% |
| Thu         | 0.96% |
| Tue         | 2.15% |
| Wed         | 1.12% |
| Total       | 1.68% |