



BigBasket Sales Report

All

All

All

Sum of Sales

2.29M

Sum of Profit

286.40K

Sum of Quantity

38K

Total Transactions

9.994K

Total Customers

793

Average of Sales

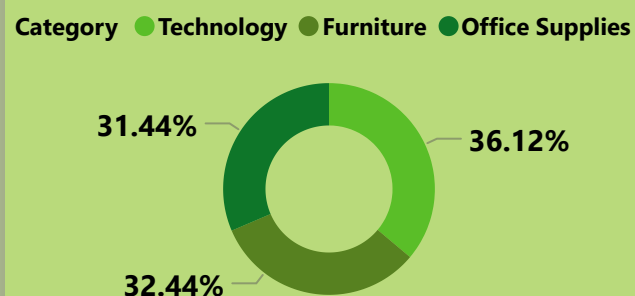
228.86

Sum of Profit Sub-Category

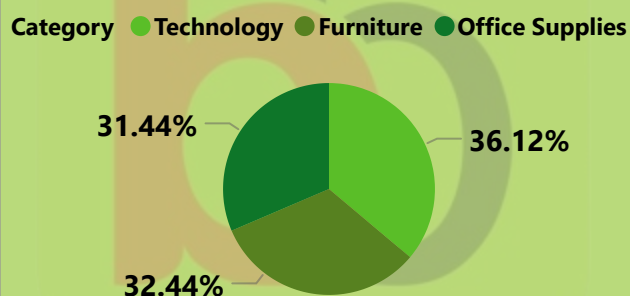
Sum of Sales by Month



Sum of Sales by Category

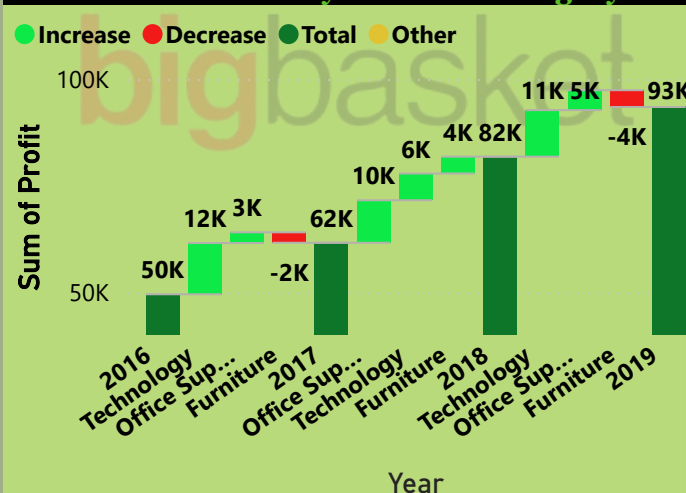


Sum of Sales by Category

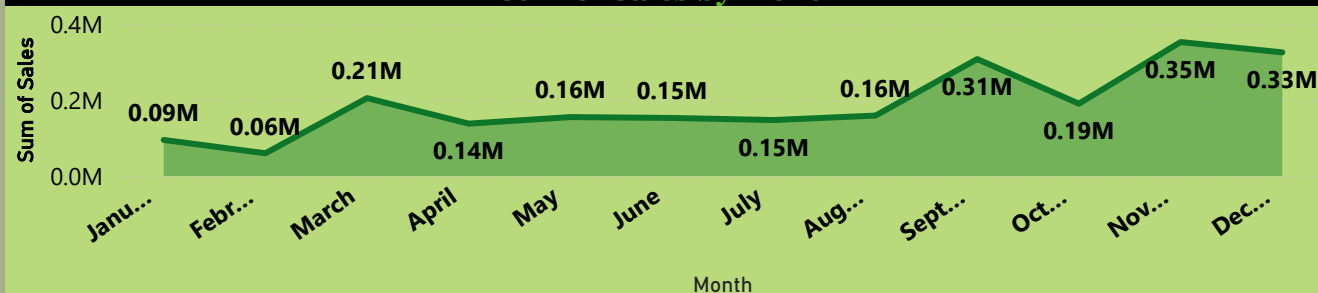


Sum of Sales by State

Sum of Profit by Year and Category



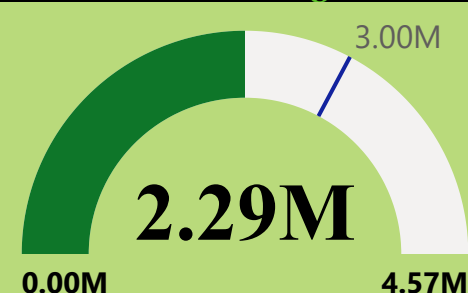
Sum of Sales by Month



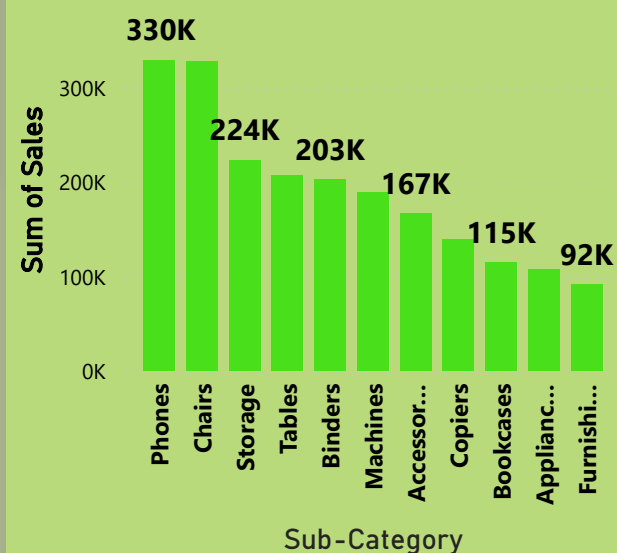
Sales, Profit, Quantity by Sub-Category

Sub-Category	Sum of Sales	Sum of Quantity
Binders	203,412.73	<div><div></div></div> 5974
Paper	78,479.21	<div><div></div></div> 5178
Furnishings	91,705.16	<div><div></div></div> 3563
Phones	330,007.05	<div><div></div></div> 3289
Storage	223,843.61	<div><div></div></div> 3158
Art	27,118.79	<div><div></div></div> 3000
Accessories	167,380.32	<div><div></div></div> 2976
Chairs	328,449.10	<div><div></div></div> 2356
Appliances	107,532.16	<div><div></div></div> 1729
Labels	12,486.31	<div><div></div></div> 1400
Tables	206,965.53	<div><div></div></div> 1241
Fasteners	3,024.28	<div><div></div></div> 914
Envelopes	16,476.40	<div><div></div></div> 906
Bookcases	114,880.00	<div><div></div></div> 868
Supplies	46,673.54	<div><div></div></div> 647
Machines	189,238.63	<div><div></div></div> 440
Copiers	139,528.03	<div><div></div></div> 234
Total	2,287,200.86	37873

Sales vs Target



Sum of Sales by Sub-Category






Auto recovery
contains some
recovered files that
haven't been
opened.

[View recovered files](#)



21.91%



29.24%

31.72%