

HOME

dashboard

Top Companies Globally.



37.07K
Sum of Sales (\$billion)

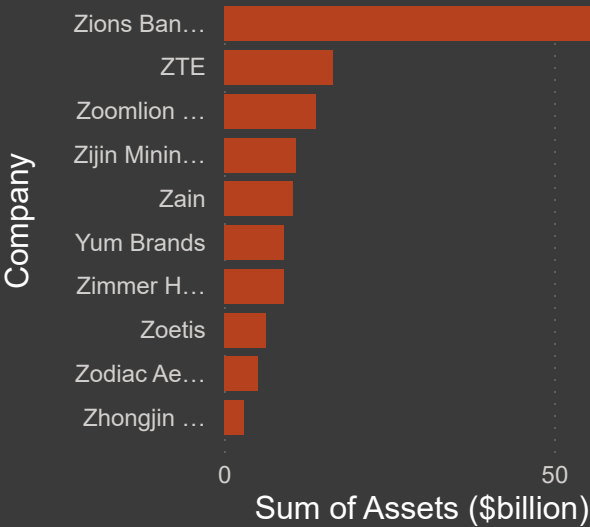
1924
Count of Company

2.36K
Sum of Profits (\$billion)

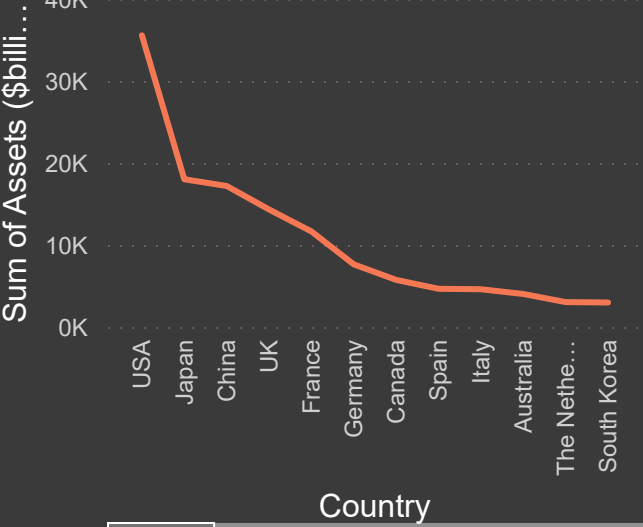
37.63K
Sum of Market Value (\$billion)

152.97K
Sum of Assets (\$billion)

Sum of Assets (\$billion) by Company



Sum of Assets (\$billion) by Country



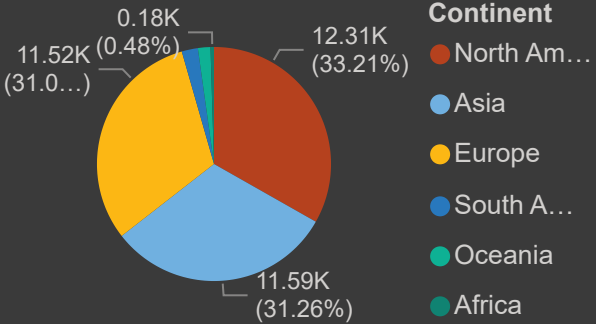
Continent

- ☐ Africa
- ☐ Asia
- ☐ Europe
- ☐ North America
- ☐ Oceania
- ☐ South America

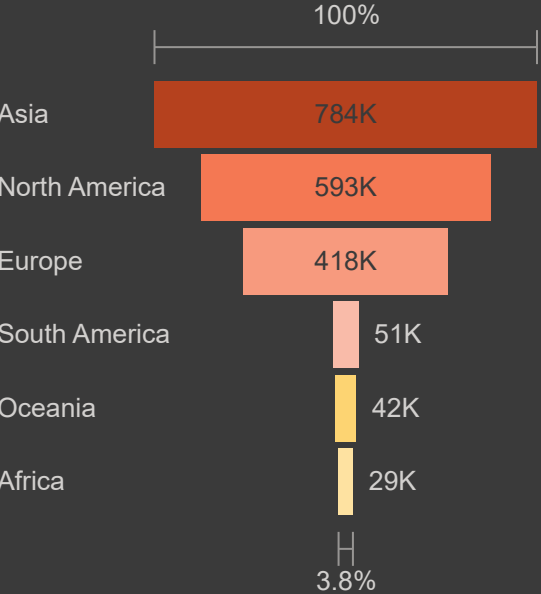
Country

- ☐ Australia
- ☐ Belgium
- ☐ Bermuda
- ☐ Brazil
- ☐ Canada
- ☐ Channel Islands
- ☐ Chile
- ☐ China
- ☐ Colombia
- ☐ Czech Republic

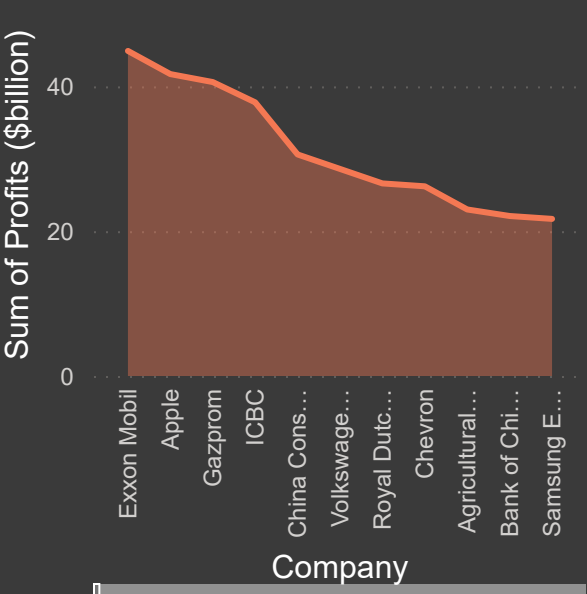
Sum of Sales (\$billion) by Continent



Sum of Global Rank by Continent



Sum of Profits (\$billion) by Company



Sum of Market Value (\$billion) by Company

