

England

Hong Kong

Japan

Las Vegas

New York

Ohio

Singapore

Taiwan

Wales

# Revenue analysis



Reg... ▼

- ☐ Asia
- ☐ U.K.
- ☐ U.S.A.

## 127.41M

Sum of Revenue (USD)

Qua... ▼

- ☐ QTR 1
- ☐ QTR 2
- ☐ QTR 3
- ☐ QTR 4

Products ▼

- ☐ Assessories
- ☐ Laptops
- ☐ Smartphones
- ☐ Tablets

Month ▼

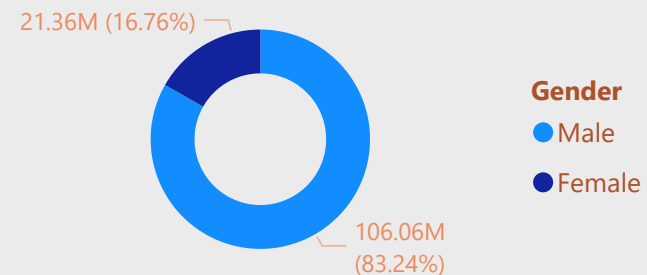
- ☐ 1
- ☐ 2
- ☐ 3
- ☐ 4
- ☐ 5
- ☐ 6
- ☐ 7
- ☐ 8
- ☐ 9
- ☐ 10
- ☐ 11

Yea... ▼

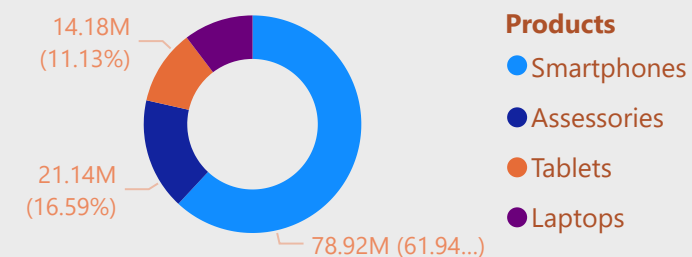
- ☐ 2019
- ☐ 2020



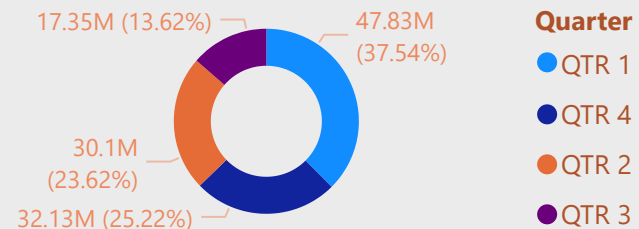
## Sum of Revenue (USD) by Gender



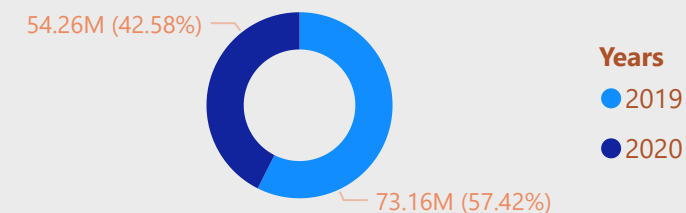
## Sum of Revenue (USD) by Products



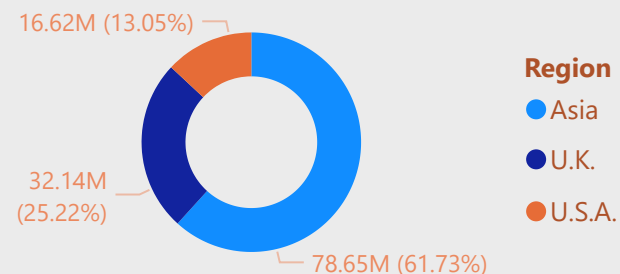
## Sum of Revenue (USD) by Quarter



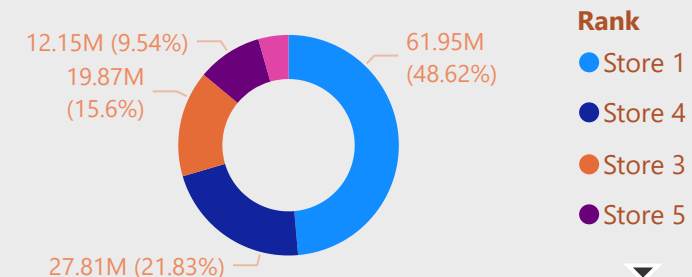
## Sum of Revenue (USD) by Years



## Sum of Revenue (USD) by Region



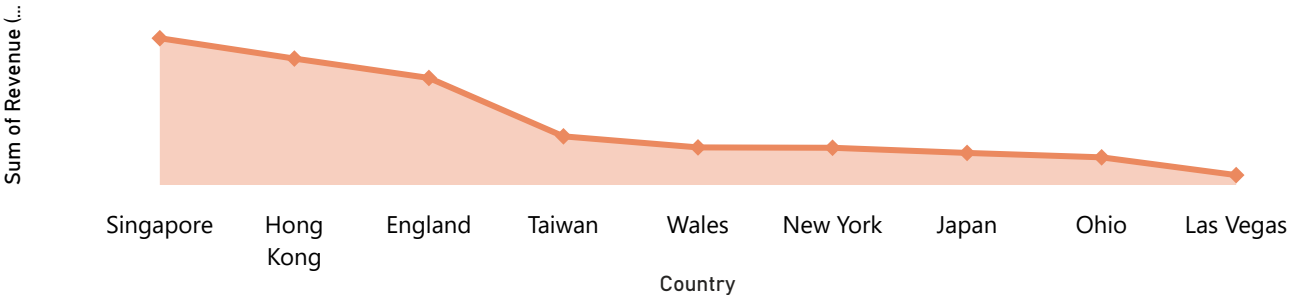
## Sum of Revenue (USD) by Rank



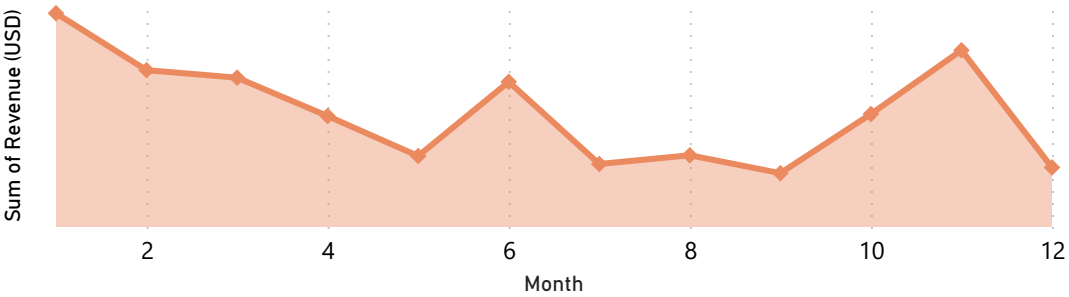
Country

England	Hong Kong	Japan	Las Vegas	New York	Ohio	Singapore	Taiwan	Wales
---------	-----------	-------	-----------	----------	------	-----------	--------	-------

Sum of Revenue (USD) by Country



Sum of Revenue (USD) by Month



Ye... ▾

- ☐ 2019
- ☐ 2020

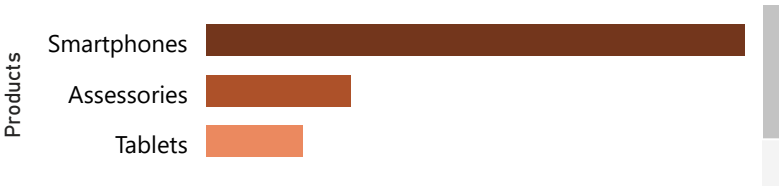
Reg... ▾

- ☐ Asia
- ☐ U.K.
- ☐ U.S.A.


Rank... ▾

- ☐ A1
- ☐ B2
- ☐ C3
- ☐ D4

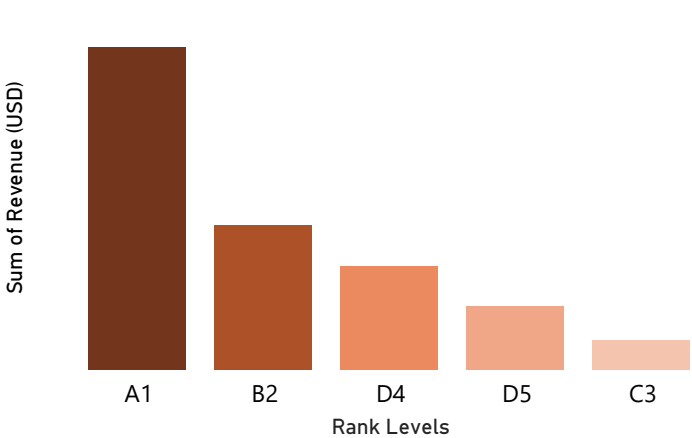
Sum of Revenue (USD) by Products



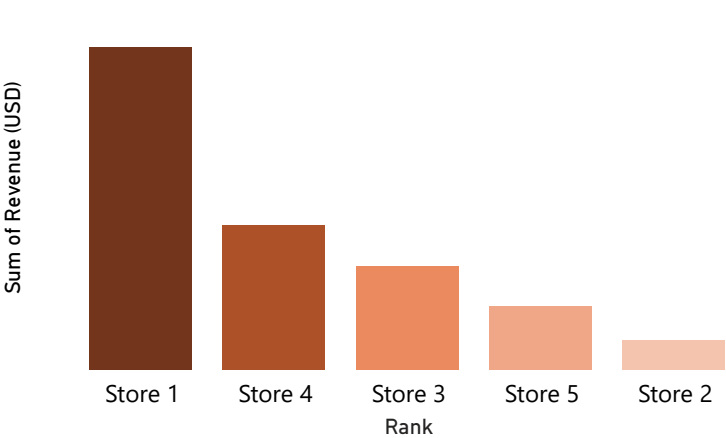
Count of Sales Reps by Country



Sum of Revenue (USD) by Rank Levels



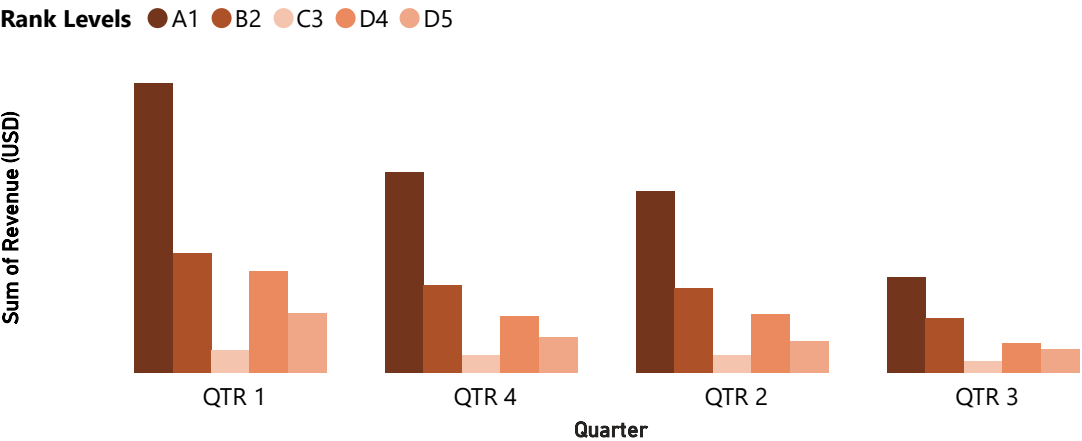
Sum of Revenue (USD) by Rank



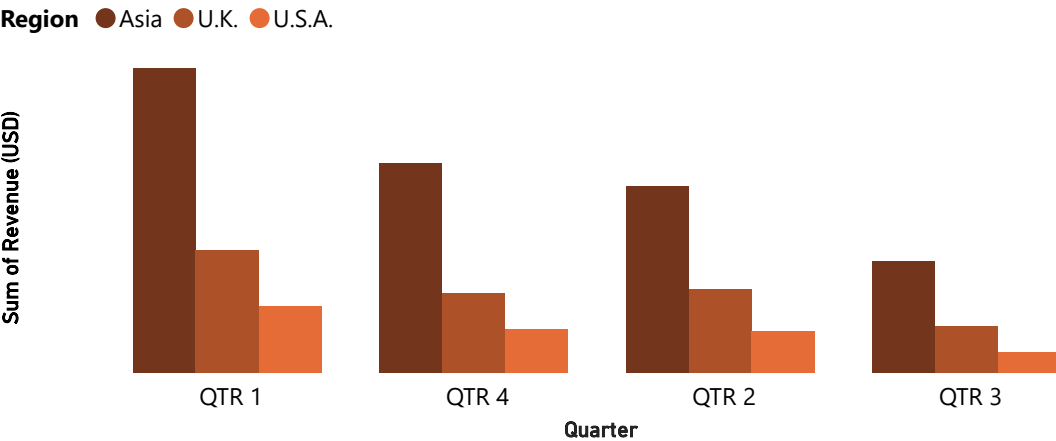
Country

England	Hong Kong	Japan	Las Vegas	New York	Ohio	Singapore	Taiwan	Wales
---------	-----------	-------	-----------	----------	------	-----------	--------	-------

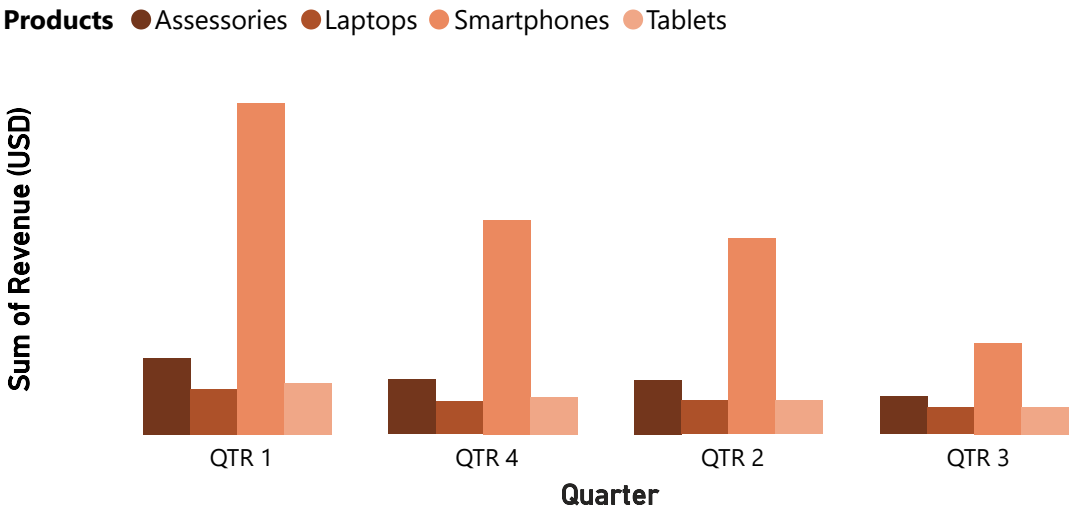
Sum of Revenue (USD) by Quarter and Rank Levels



Sum of Revenue (USD) by Quarter and Region



Sum of Revenue (USD) by Quarter and Products



Sum of Revenue (USD) by Quarter and Rank

