

# CHOCOLATE SAMPLE ANALYSIS DASHBOARD

Month, Year

All



\$44,692,389

Total Revenue

\$33.48K

Highest Sales

3784002

Total Quantity Sold


\$2.25

Least Sales

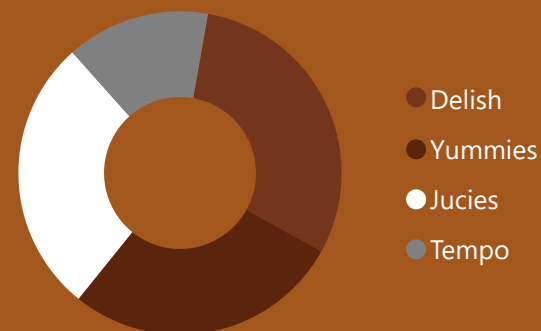
\$20,239,868.51

Total Profit/Loss

## Profit/Loss of Amount by Geo



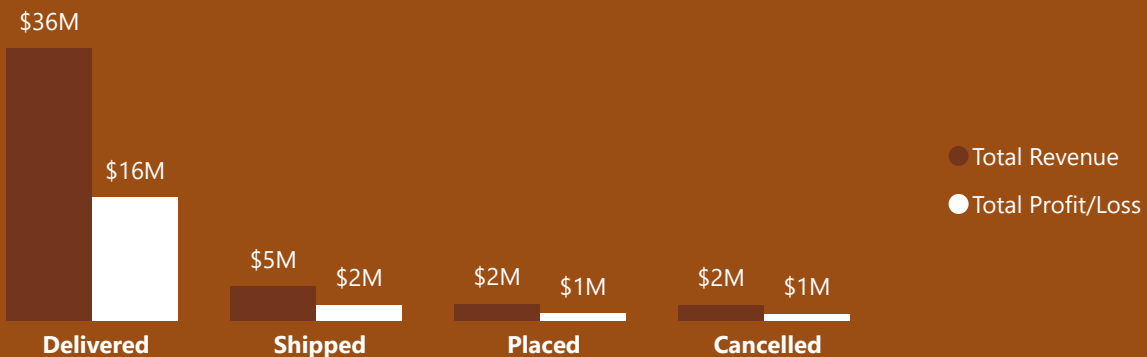
## Total Revenue by Team



## Total Revenue by Category



## Total Revenue and Total Profit/Loss Per Order Status



## Total Profit/Loss by Boxes

