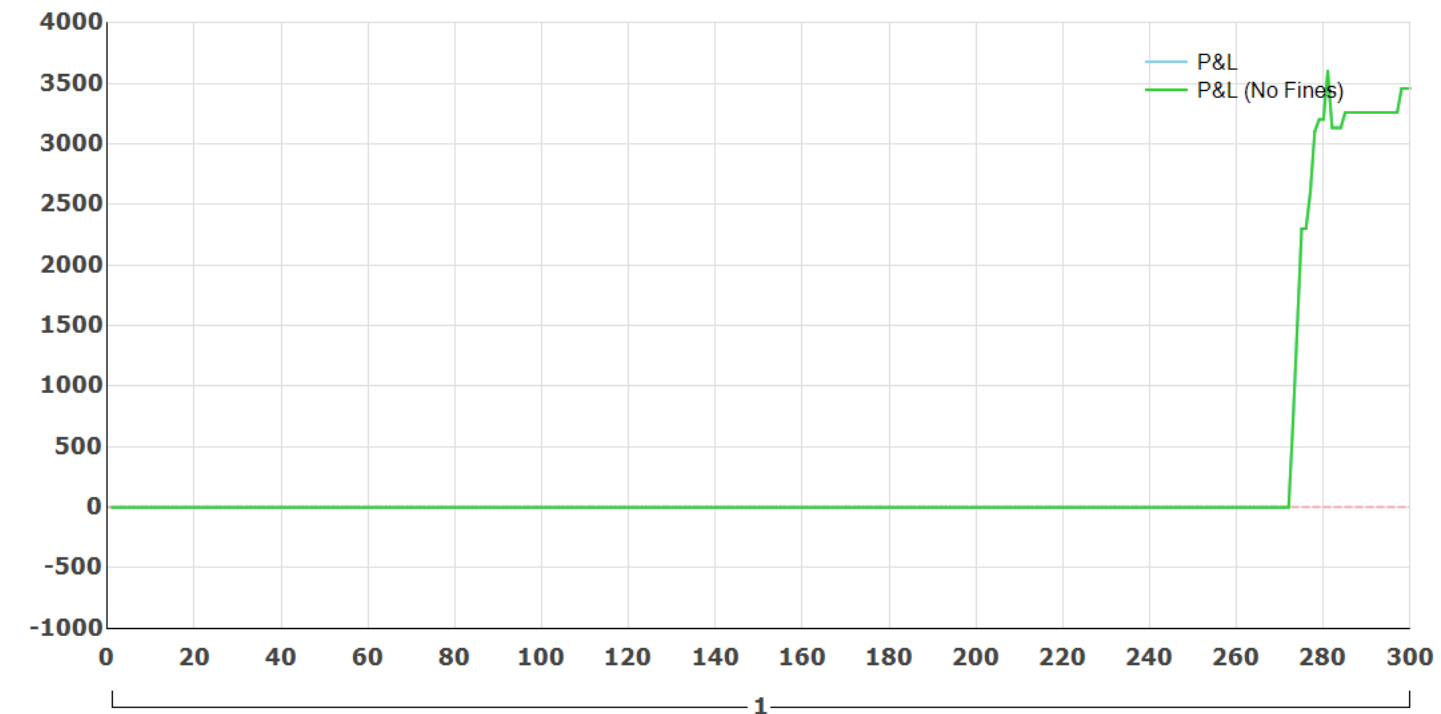


# RIT Performance Report

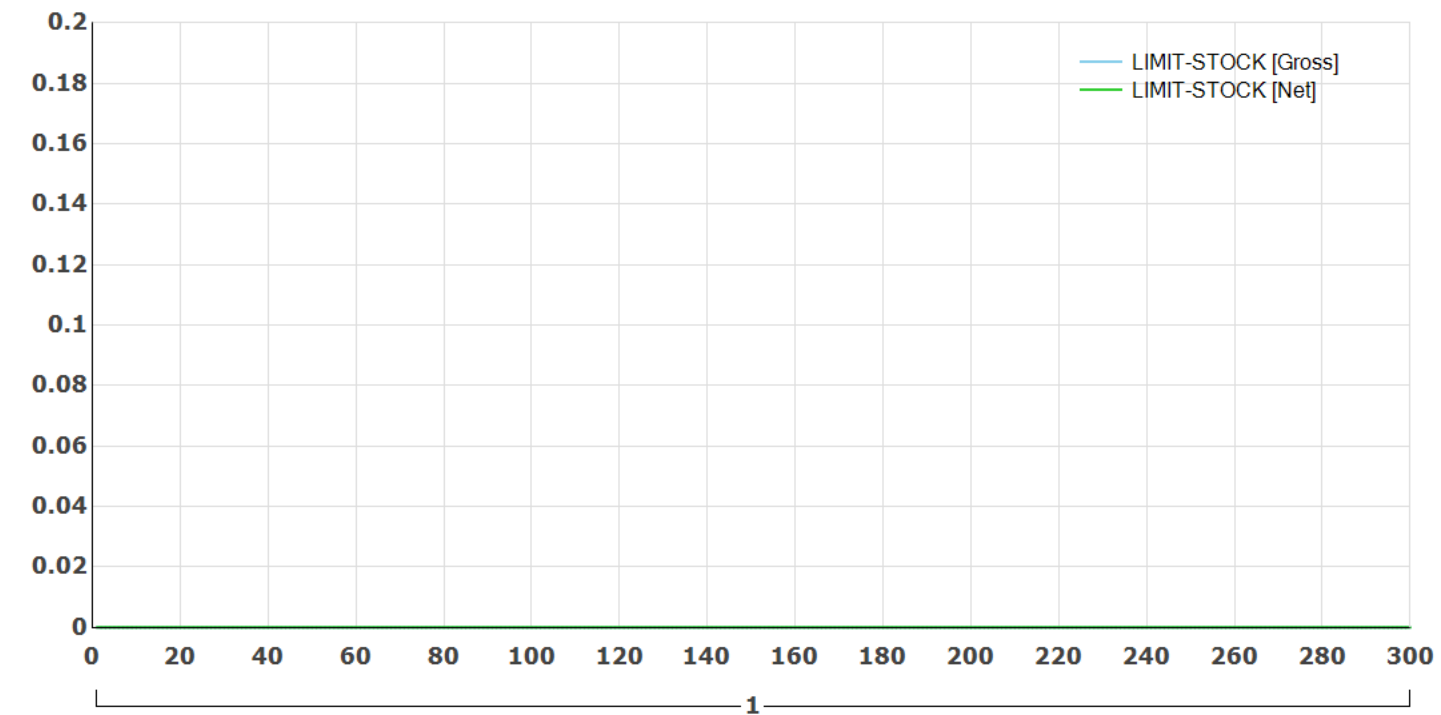
Trader: 123412  
Simulation: Algo 1 Trading Case



## Trader P&L Chart



## Trading Limit Chart

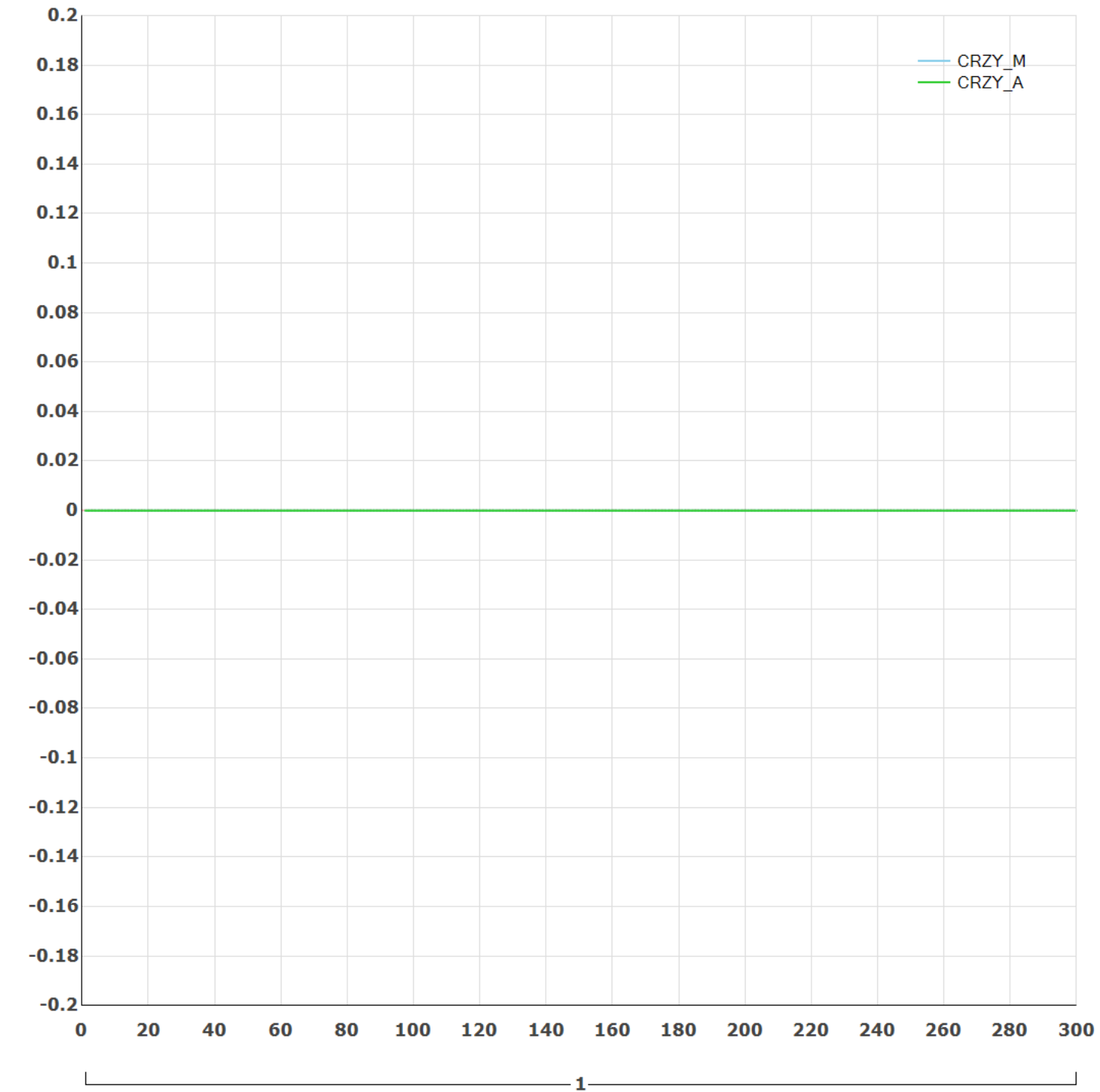


# RIT Performance Report

Trader: 123412  
Simulation: Algo 1 Trading Case



## Position Chart

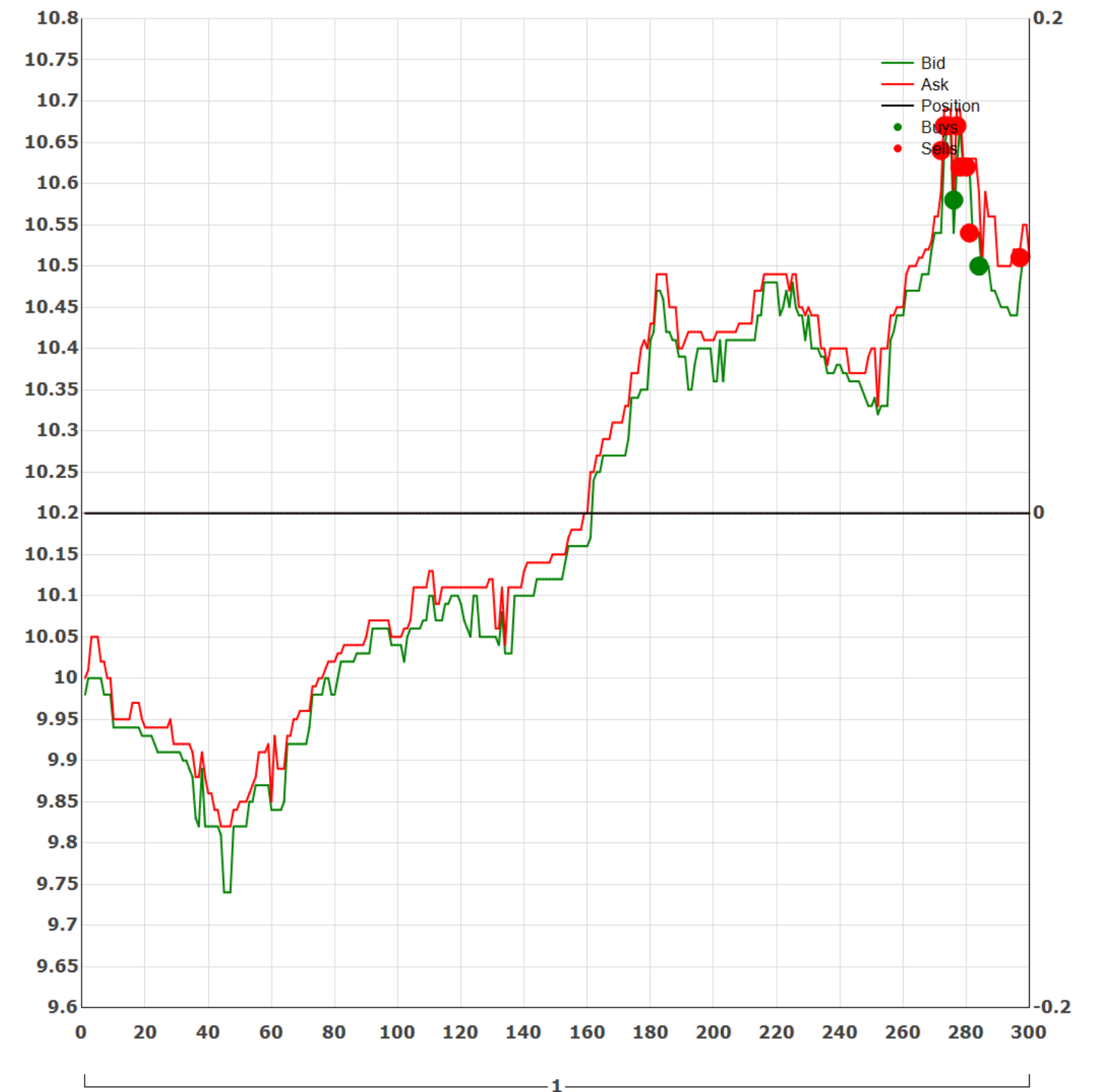


# RIT Performance Report

Trader: 123412  
Simulation: Algo 1 Trading Case



CRZY\_M Chart

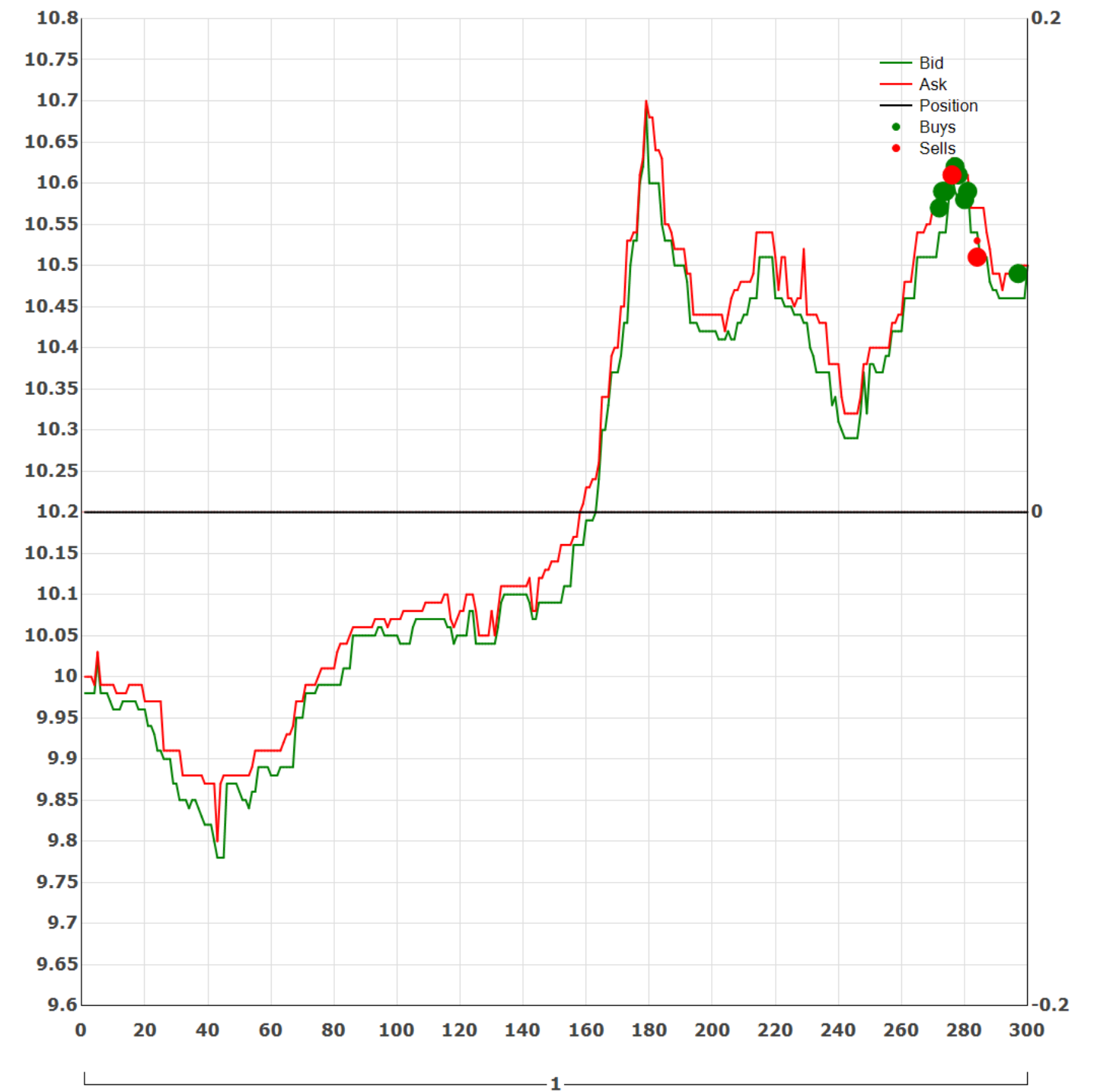


# RIT Performance Report

Trader: 123412  
Simulation: Algo 1 Trading Case



CRZY\_A Chart



# RIT Performance Report

Trader: 123412  
Simulation: Algo 1 Trading Case



## P&L Summary

My P&L	Simulation Average	Simulation Median	Simulation Min	Simulation Max	Simulation Traders
3,458.00	14,871.50	14,871.50	3,458.00	26,285.00	2

## Security P&L Summary

Ticker	Realized P&L	Unrealized P&L	Commissions	Rebates	Total Volume	Buy Volume	Sell Volume	Buy VWAP	Sell VWAP
CRZY_M	3,458.00	0.00	0.00	0.00	100,000.00	20,000.00	80,000.00	10.5400	10.6179
CRZY_A			0.00	0.00	100,000.00	80,000.00	20,000.00	10.5800	10.5613
TOTAL	3,458.00	0.00	0.00	0.00					

## Security Orders Summary

Ticker	Submitted Orders	Active Buy Volume	Active Buy VWAP	Active Sell Volume	Active Sell VWAP	Passive Buy Volume	Passive Buy VWAP	Passive Sell Volume	Passive Sell VWAP	Passive:Active Volume	Trades	Average Trade Value	Final Position
CRZY_M	10	20,000.00	10.5400	80,000.00	10.6179	0.00	0.0000	0.00	0.0000	0.00	12	88,352.67	0
CRZY_A	10	80,000.00	10.5800	20,000.00	10.5613	0.00	0.0000	0.00	0.0000	0.00	11	96,147.82	0
TOTAL	20										23		

## Trading Limit Fines Summary

Name	Gross Limit	Net Limit	Gross Limit Fines	Net Limit Fines
LIMIT-STOCK	25,000.00	25,000.00	0.00	0.00
TOTAL			0.00	0.00

# RIT Performance Report

Trader: 123412

Simulation: Algo 1 Trading Case



## Case Info

Parameter	Value
Simulation Name	Algo 1 Trading Case
Periods	1
Ticks/Period	300
Stop-Loss Limit	0
API Enabled	True
RTD Enabled	True
Trade At Settled Enabled	False

## Security Info

Parameter	CRZY_M	CRZY_A
Ticker	CRZY_M	CRZY_A
Type	STOCK	STOCK
Start Period	1	1
Stop Period	1	1
Unit Multiplier	1	1
Fee Type	PER_UNIT	PER_UNIT
Fee	0	0
API Orders/Second	100	100
Maximum Price	25	25
Minimum Price	0	0
Min Trade Size	0	0
Max Trade Size	10000	10000
Limits	LIMIT-STOCKx1	LIMIT-STOCKx1
Display Units	share	share
Quoted Decimals	2	2
Short Allowed	True	True
Limit Order Rebate	0	0

## Connections

IP
142.198.112.43