



YOUTH RISK BEHAVIOR SURVEY

Substance Risk Behaviors

Sexual Risk Behaviors

Mental Health Risk Behaviors

Violence Risk Behaviors

National Statistics

Tried Cigarettes

Tried Cocaine

Tried Ecstasy

Tried Hallucinogens

Tried Heroin

Tried Inhalants

Tried Marijuana

Tried Methamphetamine

Tried Pain Meds

Tried Vaping

Frequent Alcohol Use

Frequent Cigarette Use

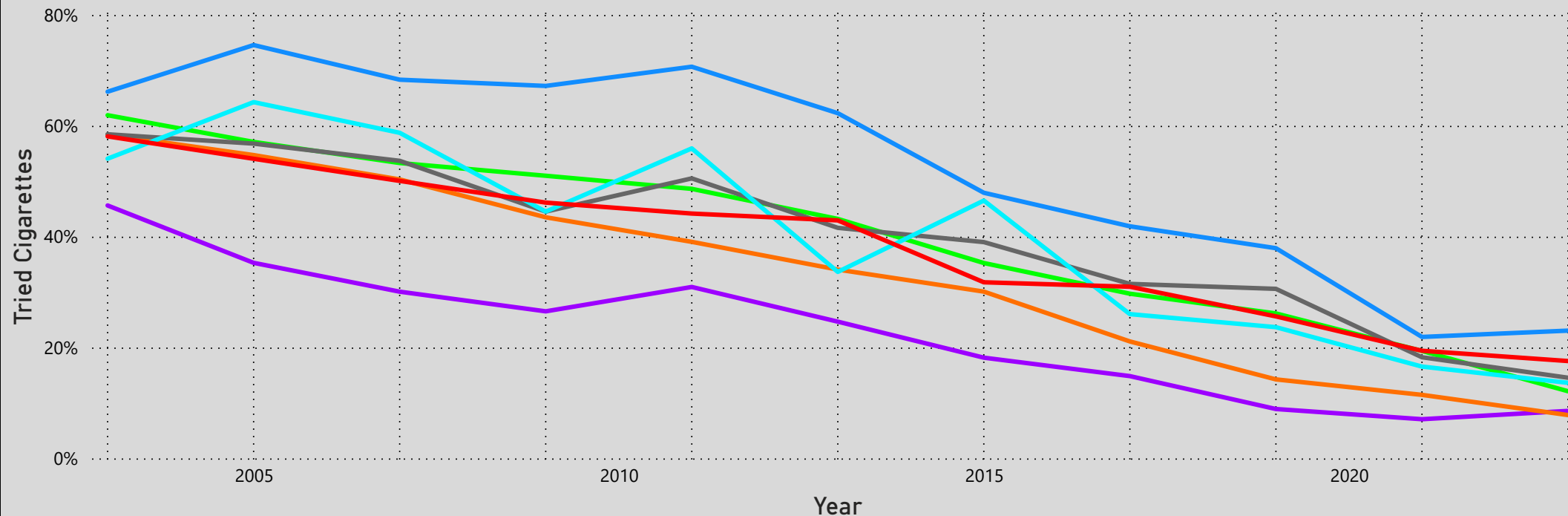
Frequent Marijuana Use

Frequent Smokeless Tobacco Use

Frequent Vaping

20-Year or Available Data Substance Use Trends

Race ● American Indian/Alaska Native ● Asian ● Black or African American ● Hispanic/Latino ● Multiple Races (Non-Hispanic) ● Native Hawaiian/Other Pacific Islander ● White



Race

Sex

Sexual Identity



YOUTH RISK BEHAVIOR SURVEY

Substance Risk Behaviors

Sexual Risk Behaviors

Mental Health Risk Behaviors

Violence Risk Behaviors

National Statistics

Alcohol/Drug and Sex

Condom Use

Dating Violence

Have Had Sex

Forced Dating Intimacy

Had an HIV Test

Forced Intimacy

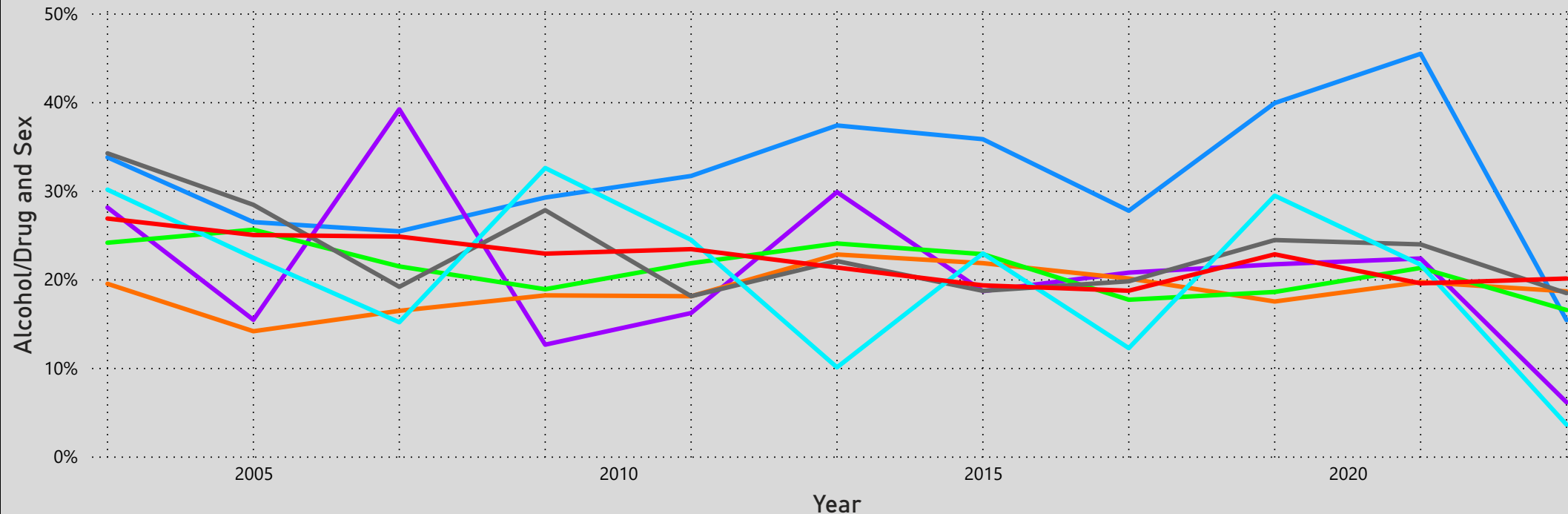
Forced Sex

Sex with ≥ 4 Partners

Had an STD Test

20-Year or Available Data Sexual Behavior Trends

Race ● American Indian/Alaska Native ● Asian ● Black or African American ● Hispanic/Latino ● Multiple Races (Non-Hispanic) ● Native Hawaiian/Other Pacific Islander ● White



Race

Sex

Sexual Identi...



YOUTH RISK BEHAVIOR SURVEY

Substance Risk Behaviors

Sexual Risk Behaviors

Mental Health Risk Behaviors

Violence Risk Behaviors

National Statistics

Current Mental Health

Felt Sad or Hopeless

Considered Suicide

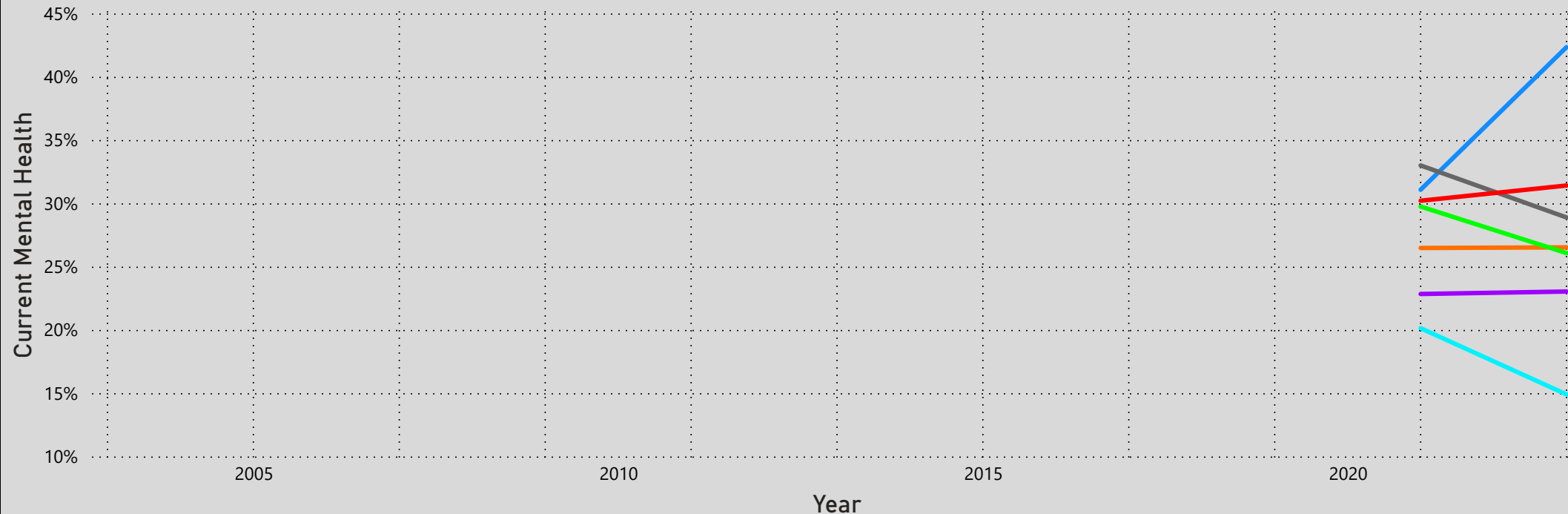
Made a Suicide Plan

Attempted Suicide

Injurious Suicide Attempt

20-Year or Available Data Mental Health Trends

Race ● American Indian/Alaska Native ● Asian ● Black or African American ● Hispanic/Latino ● Multiple Races (Non-Hispanic) ● Native Hawaiian/Other Pacific Islander ● White



Race

Sex

Sexual Identi...



YOUTH RISK BEHAVIOR SURVEY

Substance Risk Behaviors

Sexual Risk Behaviors

Mental Health Risk Behaviors

Violence Risk Behaviors

National Statistics

Bullied at School

Electronically bullied

School Absence for Safety

Physical Fight

Physical Fight at School

Had Weapon at School

Weapon Threat/Injury at School

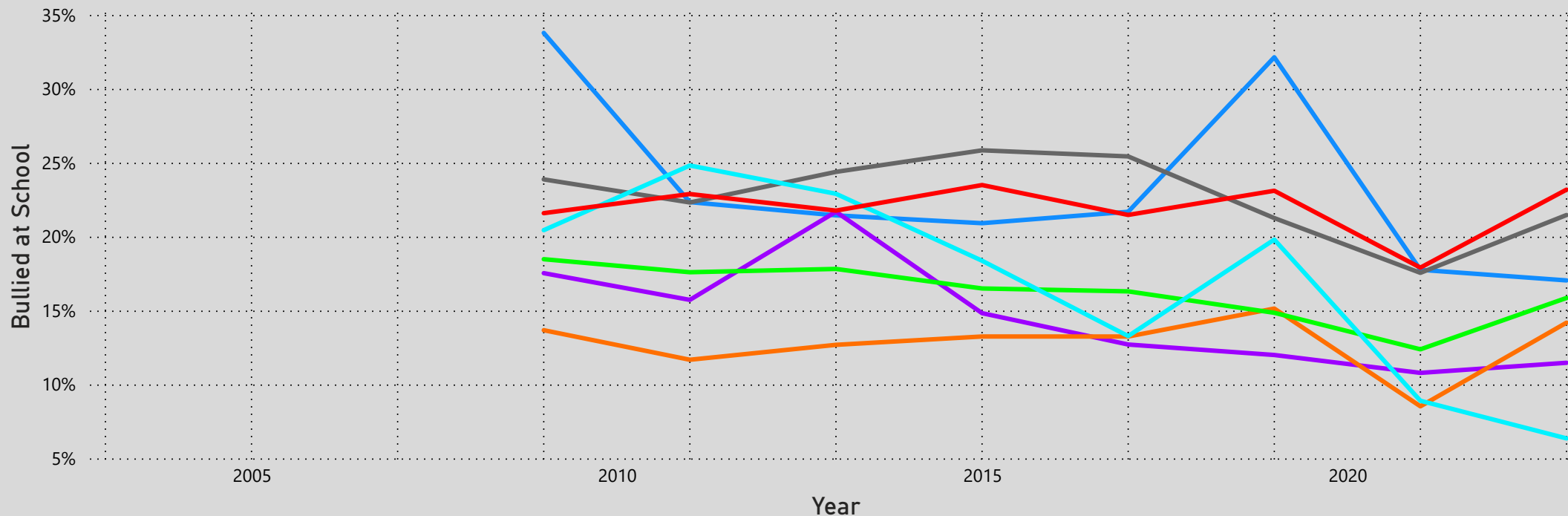
Carried a Gun

Parent/Guardian Emotional Abuse

Parent/Guardian Physical Abuse

20-Year or Available Data Physical and Emotional Violence Exposure Trends

Race ● American Indian/Alaska Native ● Asian ● Black or African American ● Hispanic/Latino ● Multiple Races (Non-Hispanic) ● Native Hawaiian/Other Pacific Islander ● White



Race

Sex

Sexual Identity



YOUTH RISK BEHAVIOR SURVEY

Substance Risk Behaviors

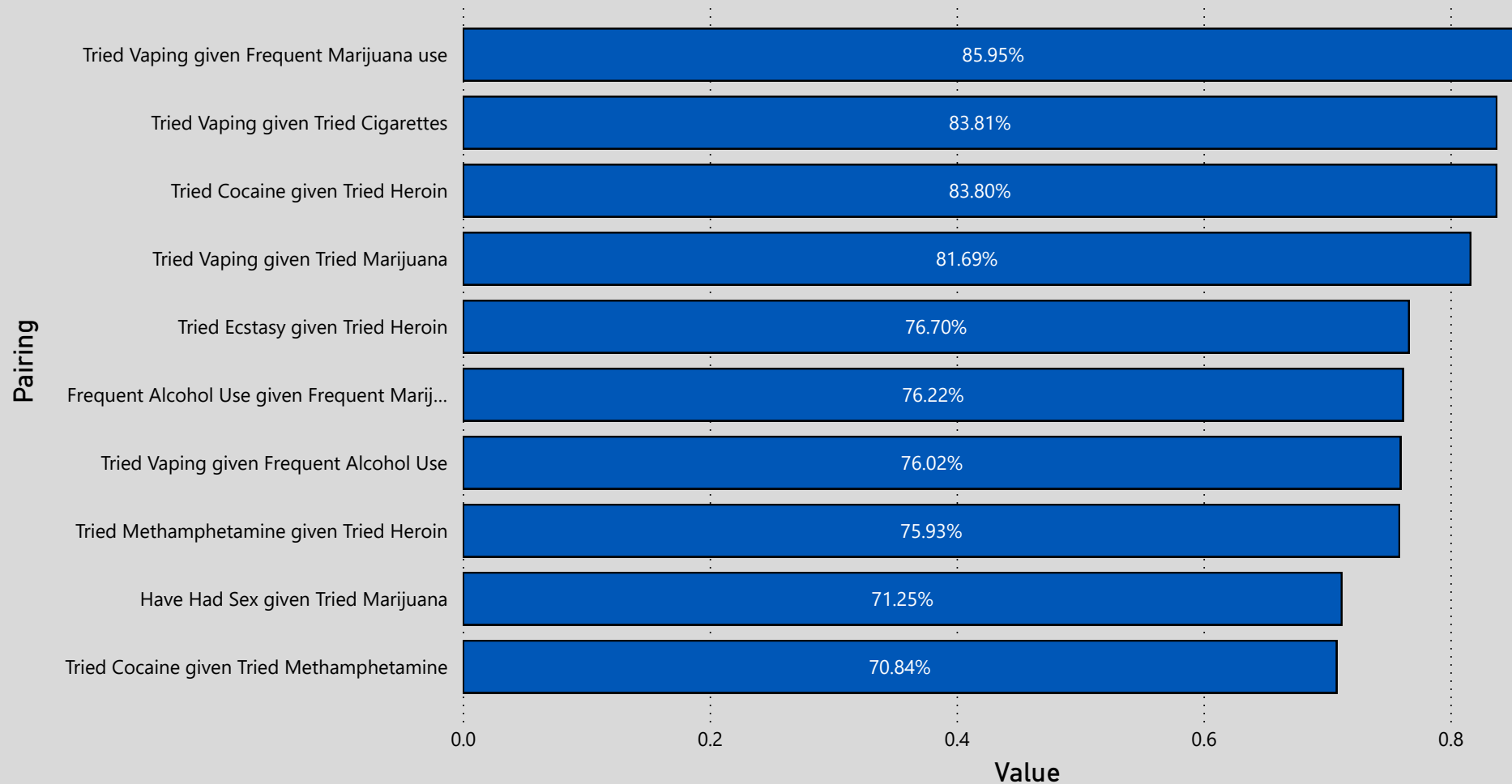
Sexual Risk Behaviors

Mental Health Risk Behaviors

Violence Risk Behaviors

National Statistics

Top 10 Pairings by Conditional Probability, Risk Ratio, and Odds Ratio



What is the probability that the risk behavior is taken given that the other risk behavior has already been taken?

Odds Ratio

Probability

Risk Ratio