




Your market is
DECLINING

Prepared for GUILHERME RODRIGUES | Sep 27, 2021



How to interpret this data

 Last 30-day period (as of 09/26/2021)

 All data is Worldwide

 Both app stores included

Market Size

 **2.7M**

New Users

apptopia



3.3M

Daily Active Users (DAU)

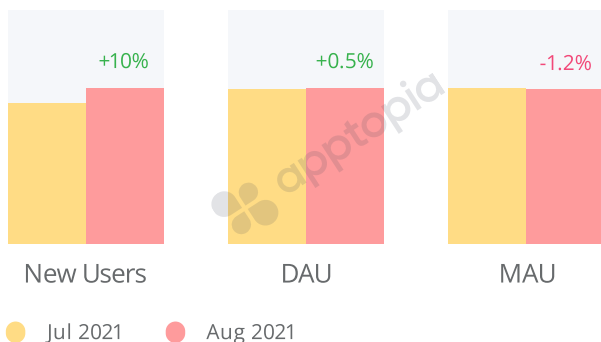
apptopia



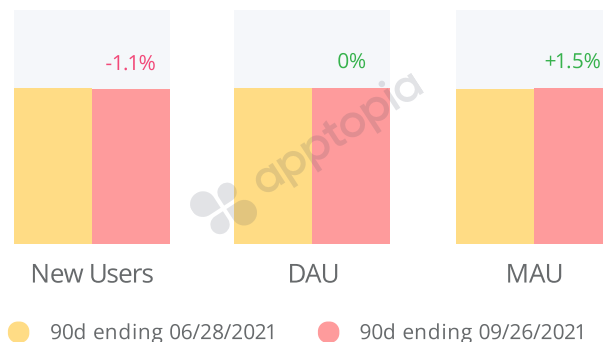
9.2M

Monthly Active Users (MAU)

Recent MoM Growth




90-day Growth



New Users Growth

See how Downloads are growing in your market versus the average for your primary category.

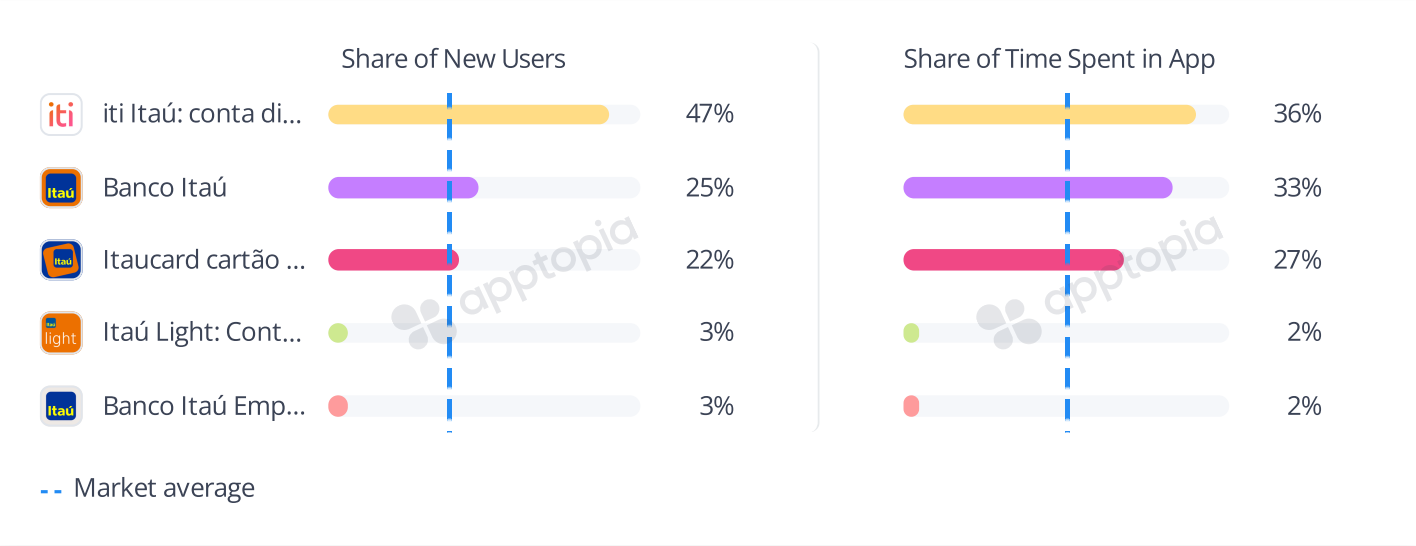


Your Market **Outperformed**
Category Avg by
26.0%

Competitor Highlights Quick facts about the top players in the market.



Market Share Understand which players are performing above or below market average.



Competitive Positioning Uncover your users' sentiment about your app compared to other players.



Join the top businesses that trust Apptopia



Not included in this report

- Country breakdown
- Historical data back to Jan 2015
- Revenue and sessions metrics
- Cross app usage

Product resources

- [Solutions for Brands & Publishers >](#)
- [How accurate is our data? >](#)
- [API Documentation >](#)
- [Pricing >](#)

Additional insights

- [Reports & Guides >](#)
- [Free Insights >](#)
- [Case Studies >](#)
- [Blog >](#)



Talk to an app intelligence specialist

