

Distribution analysis

Choose variable to plot:

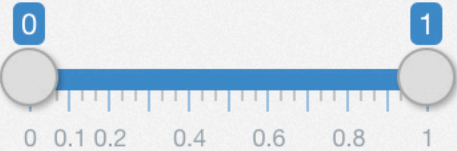
FAS ▲

FAS

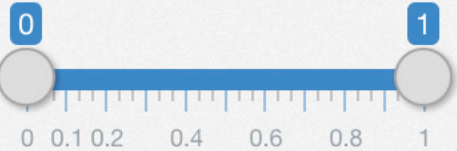
Traceability

% present taxa

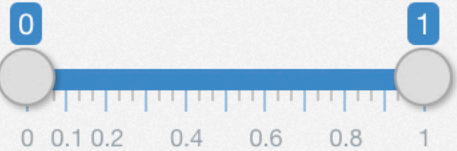
FAS cutoff:



Traceability cutoff:



% of present taxa:



Label size

18

▲▼

Download

Download plot

