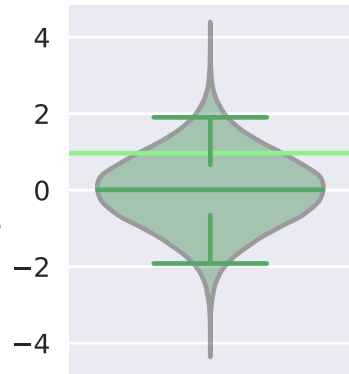


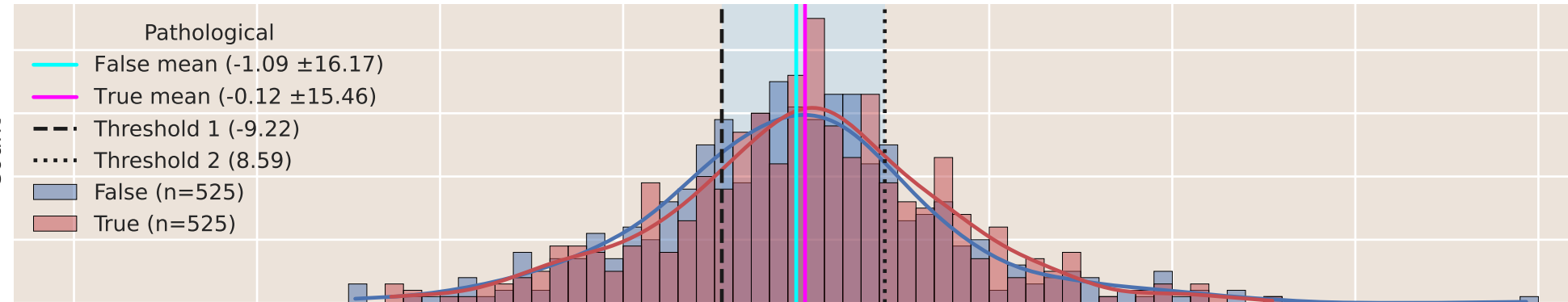
Mean Gap Difference
[years]



Observed (0.97)

Sampled

Count



-80

-60

-40

-20

0

20

40

60

80

Decoded Age - Chronological Age [years]

Pathological

False mean (-1.09 ± 16.17)

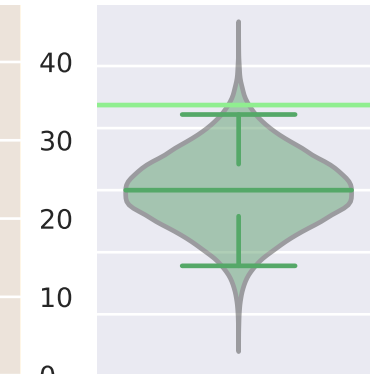
True mean (-0.12 ± 15.46)

Threshold 1 (-9.22)

Threshold 2 (8.59)

False (n=525)

True (n=525)



Observed (53.43)

Sampled

Balanced Accuracy
[%]