


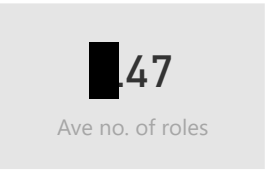

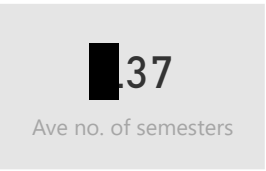

Student Participation

STUDENT RETENTION

Leadership program	Count	%
LeaderShip		26.26%
Counselling		11.62%
Clubs		22.62%
StudyGroups		11.88%
FriendshipGroups		6.87%
StudentCouncil		5.83%
TransitionProgram		3.95%
FAQ Support		7.53%
Sport		2.43%
Chaplaincy		0.99%

No. of programs involved	Count	%
1		71.91%
2		19.22%
3		6.87%
4		1.32%
5		0.67%

Role type	Count	%
Volunteer		55.42%
Paid		22.42%
Honorarium		5.83%
Event Volunteer		5.79%
Experiential Learning		4.71%
Volunteer/Subsidy		2.43%
Unknown TS Role Type		1.28%
Intern - Work Integrated Learning		1.02%
Chaplaincy Role		0.99%
21C POD		0.09%
Evaluation		0.02%



Period

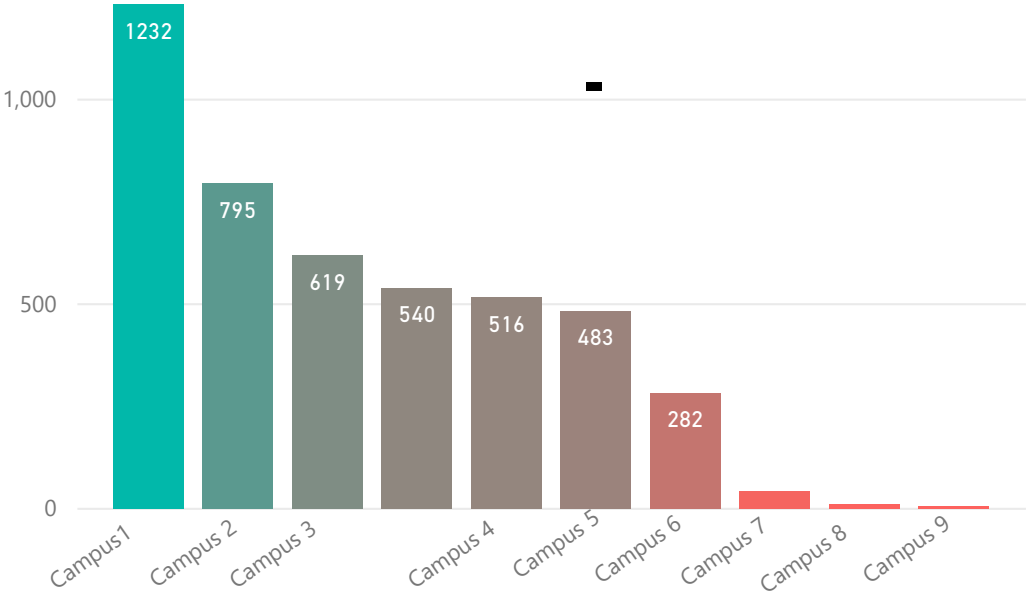
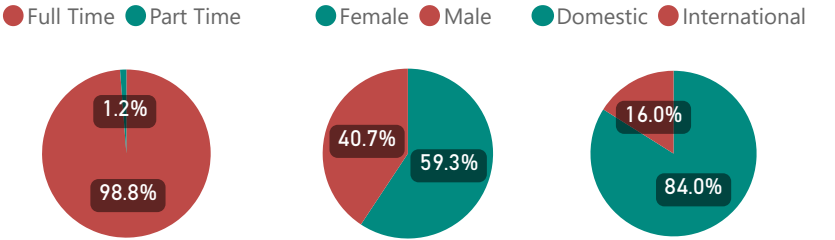
Program

Course level

All

All

All



Responsible unit	Count	%
School of		21.84%
School of		13.67%
School of		12.92%
School of		12.75%
School of		12.12%
School of		11.32%
School of		4.80%
School of		3.95%
School of		3.87%
Graduate School		2.47%
The Institute		0.17%
College		0.07%
Institute For		0.02%

Student Participation

STUDENT RETENTION

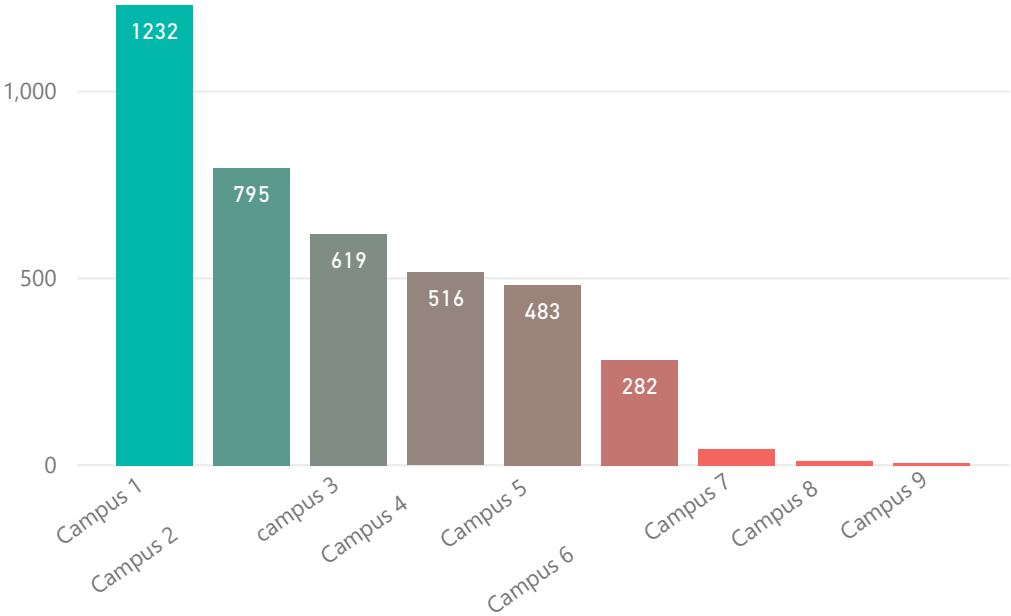
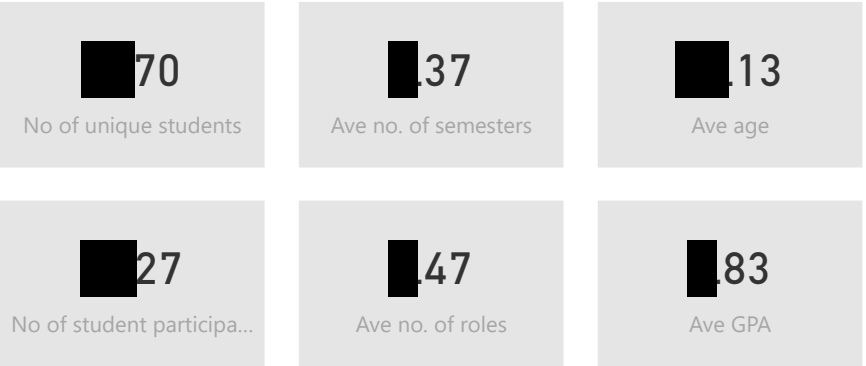
Leadership program	Count	%
Leadership	1	26.26%
Clubs	1	22.62%
StudyGroups	1	11.88%
Counselling	1	11.62%
FAQ Support	1	7.53%
FriendshipGroups	1	6.87%
StudentCouncil	1	5.83%
TransitionProgram	1	3.95%
Sport	1	2.43%

Age group	Count	%
Under 21	1	45.99%
21 to 24	1	20.77%
25 to 29	1	16.92%
30 to 39	1	10.50%
40 to 49	1	3.62%
50 & above	1	2.20%

Language spoken at home	Count	%
English	1	63.13%
Non English	1	36.88%

Language Spoken at Home (Detail)	Count	%
English	1	63.13%
Arabic	1	5.28%
Vietnamese	1	3.60%
Hindi	1	2.80%
Bengali	1	2.63%

Period	Program	Course level
All	All	All



Gender	Count	%
Female	1	59.29%
Male	1	40.71%

International/Domestic	Count	%
Domestic	1	83.95%
International	1	16.05%

Indigenous	Count	%
Non Indigenous	1	97.75%
Indigenous	1	2.25%

First in family	Count	%
Yes	1	50.13%
No	1	43.35%
Unknown	1	6.53%

Disability	Count	%
No Disability	1	76.43%
(N/A - Filter out)	1	16.18%
Disability	1	7.40%

SES Label	Count	%
Medium SES	1	47.65%
Low SES	1	24.75%
(Overseas or N/A)	1	15.63%
High SES	1	11.98%