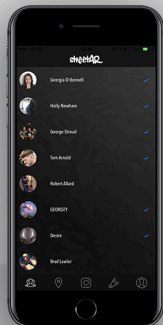




USERS



ONCE LOGGED IN OR AFTER CREATING AN ACCOUNT A USER WILL BE PRESENTED THE USERS PAGE, HERE THEY CAN SCROLL THROUGH THE MOST RECENTLY SIGNED UP USERS AND BE ABLE TO FOLLOW THEM. WHEN FOLLOWING A USER, THE EXPLORE FEED WILL ADJUST AND SHOW THAT USER'S IMAGES.

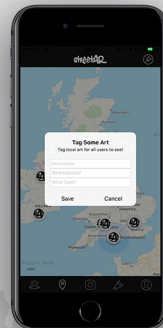


TAG

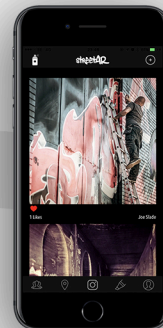


ON THE MAP TAG PAGE, A USER WILL BE ABLE TO SEE TAGGED ART FROM ALL OF STREETAR'S USERS.

ALSO, BY CLICKING THE ADD PIN ON THE TOP RIGHT A USER CAN ADD THEIR FAVOURITE ART TO THE MAP FOR EVERYONE TO SEE AND FIND.



EXPLORE



THE EXPLORE PAGE IS WHERE ALL OF STREETAR'S USERS CAN POST THEIR FAVOURITE STREET ART AND THEIR OWN STREET ART IN AN INSTAGRAM ESQUE FEED.

USERS ARE ABLE TO LIKE AND DISLIKE THESE IMAGES.



DRAW

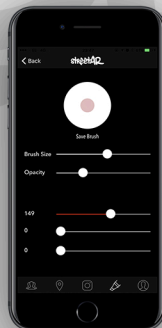


DRAW IS WHERE A USER CAN CREATE DIGITAL STREET ART.

A USER IS ABLE TO DRAW ANYTHING, WITH THE OPTION TO DRAW ON PHOTOS AND SURROUNDING ENVIRONMENTS AND THEN SHARE WITH STREETAR'S USERS TO SEE WHAT THEY THINK!



CUSTOMISE



THE CUSTOMISE BRUSH TOOL ALLOWS A USER TO COMPLETELY CUSTOMISE THEIR BRUSHES TO CREATE DIFFERENT EFFECTS WITHIN THEIR DRAWINGS,

OFFERING DIFFERENT STYLES OF ART. FOR EXAMPLE, A USER CAN CHANGE OPACITY, CUSTOM COLOURS AND BRUSH SIZES.



PROFILE



THE USER'S PROFILE PAGE SHOWS THEIR CHOSEN PROFILE IMAGE, ABOUT SECTION AND THE PHOTOS THEY'VE UPLOADED.

A USER IS THEN ABLE TO HIT THE SETTINGS BUTTON AND CHANGE THEIR PROFILE IMAGE AND ABOUT SECTION WHEN NEEDED.