

# Quality Dashboard

Total Task

131K

Samples

9860

Sampling%

7,53%

Defects

1984

Defect %

20,12%

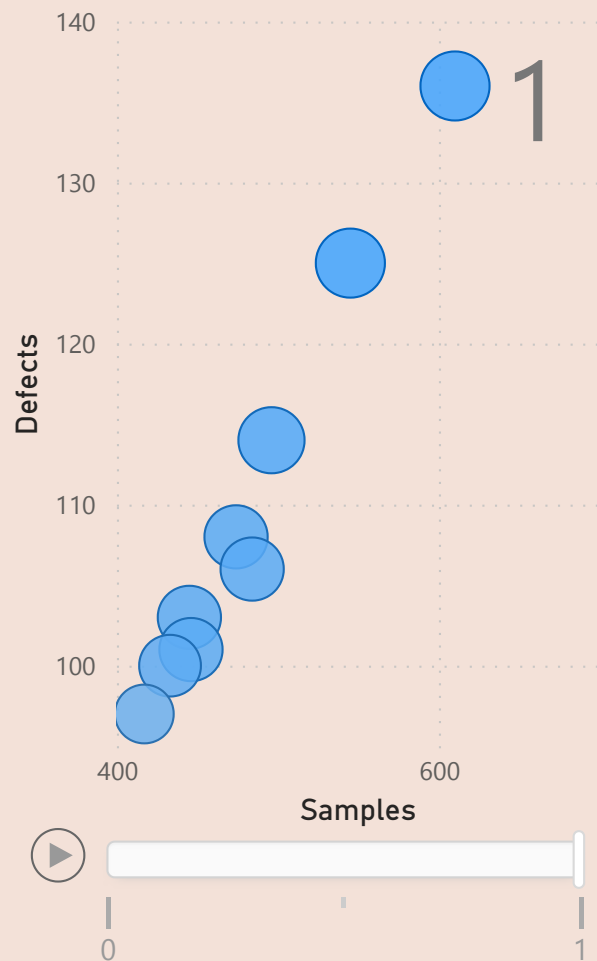
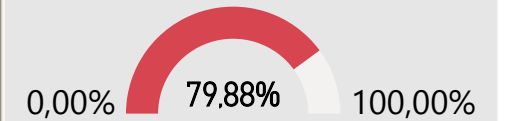
Fatal Errors

801

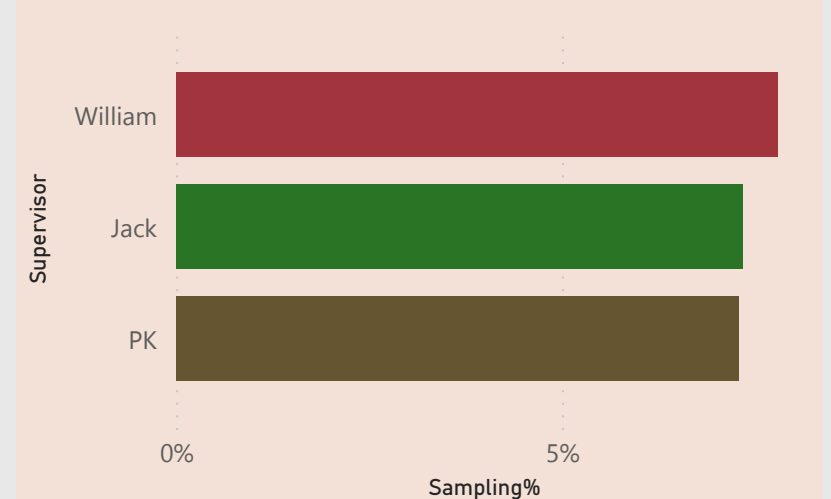
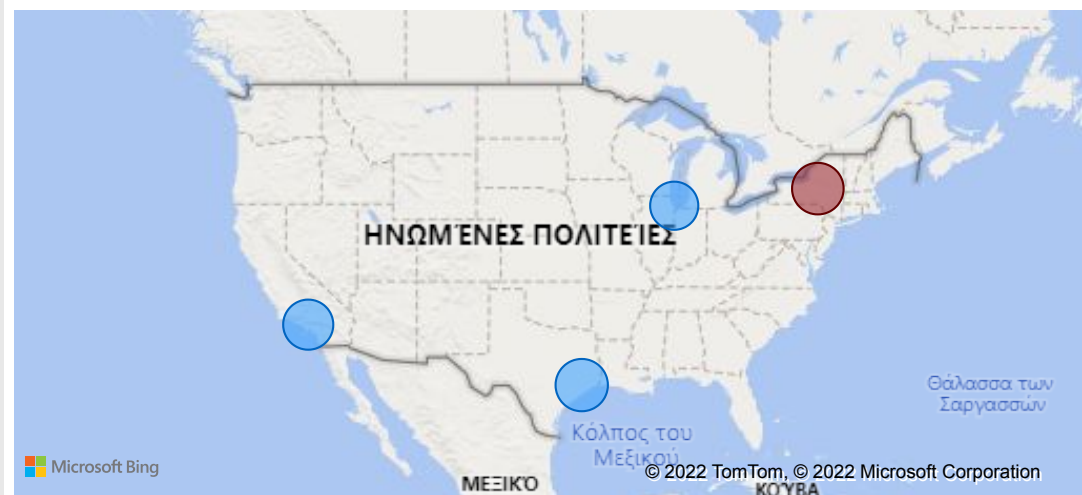
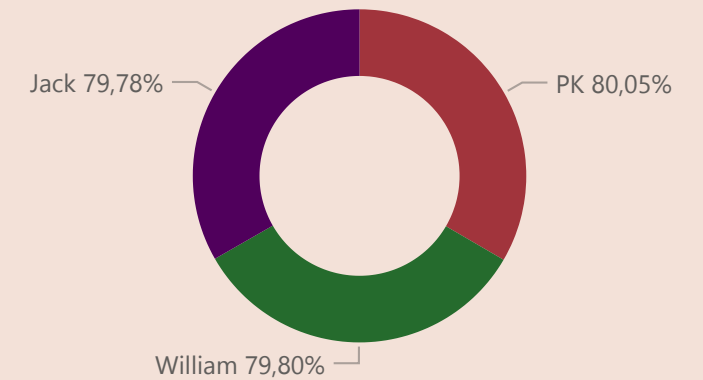
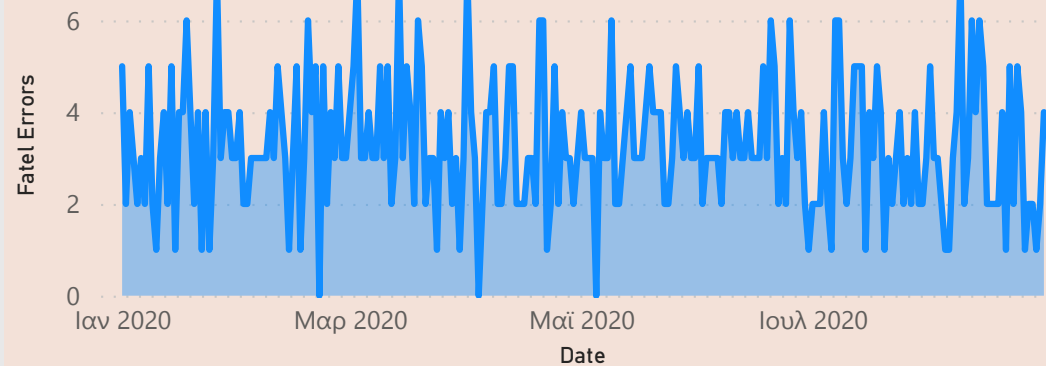
Fatal Errors%

8,12%

Quality Score



Fatal Errors by Month



**Quality Score** 79,33% 81,04%

EMP Name

Dalton Shaw

Sachin Sier...

Maude Ro...

Mildred Frye

Dan Weeks

Haleema Z...

Reef Tran

0%

50%

100%

Quality Score

# Employee Performance

Jack Supervisor	Dan Weeks EMP Name	14702 Total Task	7,28% Sampling%	20,17% Defect%	8,12% Fatal Error%	79,83% Quality Score
Jack Supervisor	Haleema Zamora EMP Name	14379 Total Task	7,41% Sampling%	20,26% Defect%	6,85% Fatal Error%	79,74% Quality Score
PK Supervisor	Maude Rowland EMP Name	14529 Total Task	6,92% Sampling%	19,90% Defect%	8,46% Fatal Error%	80,10% Quality Score
PK Supervisor	Mildred Frye EMP Name	14822 Total Task	7,35% Sampling%	20,11% Defect%	8,54% Fatal Error%	79,89% Quality Score
PK Supervisor	Sachin Sierra EMP Name	14337 Total Task	7,63% Sampling%	19,84% Defect%	7,77% Fatal Error%	80,16% Quality Score
William Supervisor	Dalton Shaw EMP Name	14720 Total Task	7,60% Sampling%	18,96% Defect%	7,69% Fatal Error%	81,04% Quality Score
William Supervisor	Elana Montoya EMP Name	14794 Total Task	7,59% Sampling%	20,66% Defect%	7,39% Fatal Error%	79,34% Quality Score
William Supervisor	Henrietta O'Connor EMP Name	14075 Total Task	8,32% Sampling%	20,67% Defect%	8,88% Fatal Error%	79,33% Quality Score
William Supervisor	Reef Tran EMP Name	14541 Total Task	7,72% Sampling%	20,48% Defect%	9,35% Fatal Error%	79,52% Quality Score