

# Cucumber Report

Jan 23, 2025, 3:57:23 PM

Start : Jan 23, 3:55:27.121 PM

End : Jan 23, 3:57:17.054 PM

Duration : 1 m 49.933 s

Features

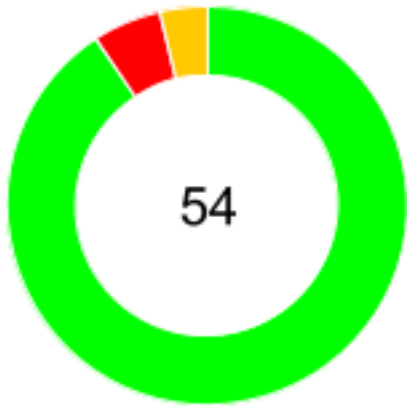
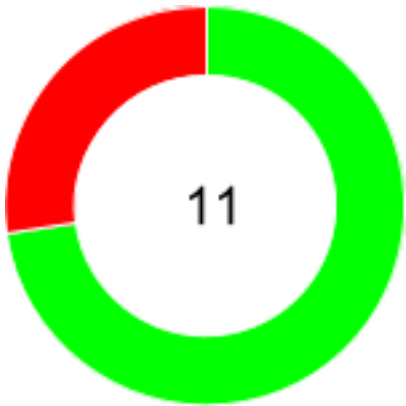
Scenarios

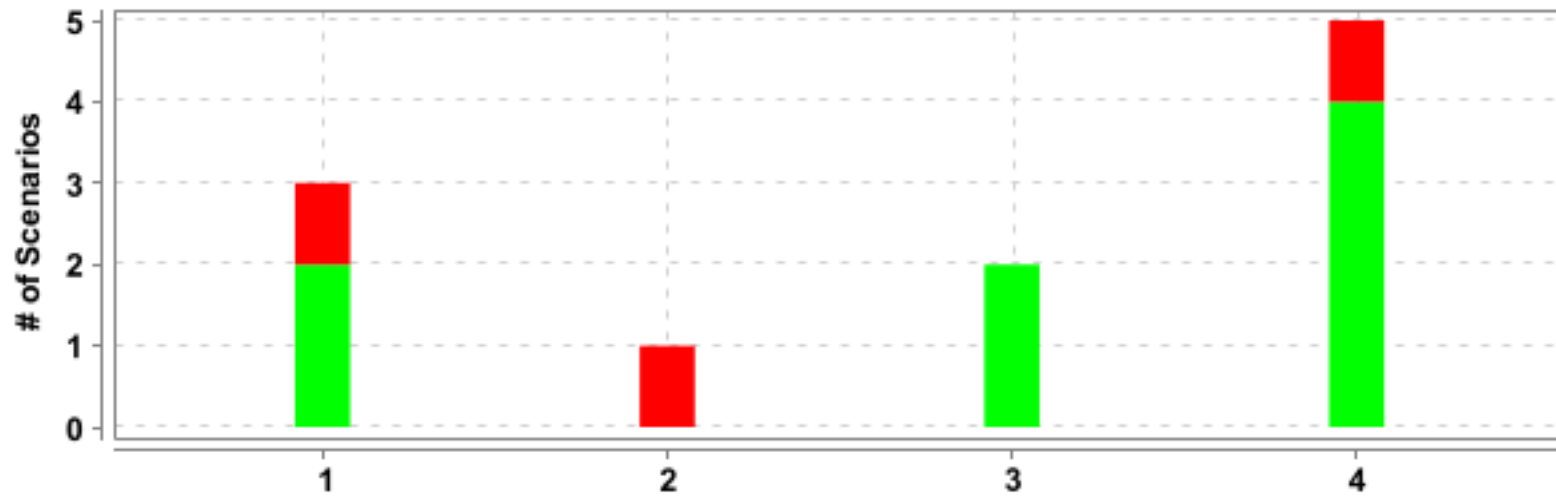
Steps

PASSED - 1  
FAILED - 3  
SKIPPED - 0

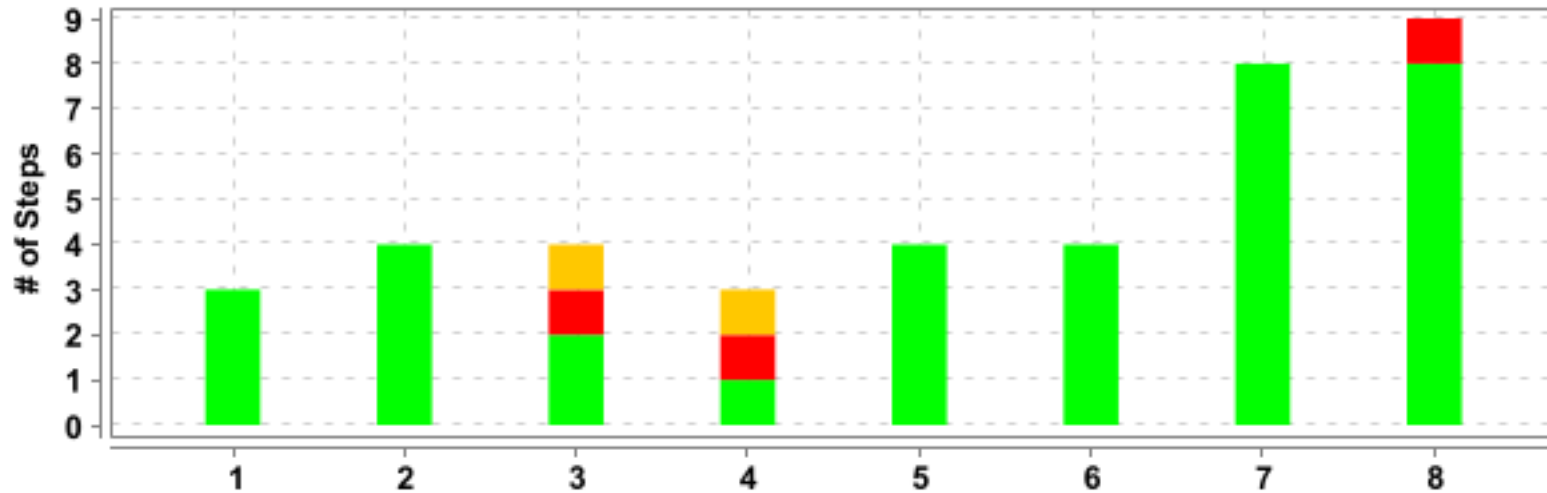
PASSED - 8  
FAILED - 3  
SKIPPED - 0

PASSED - 49  
FAILED - 3  
SKIPPED - 2

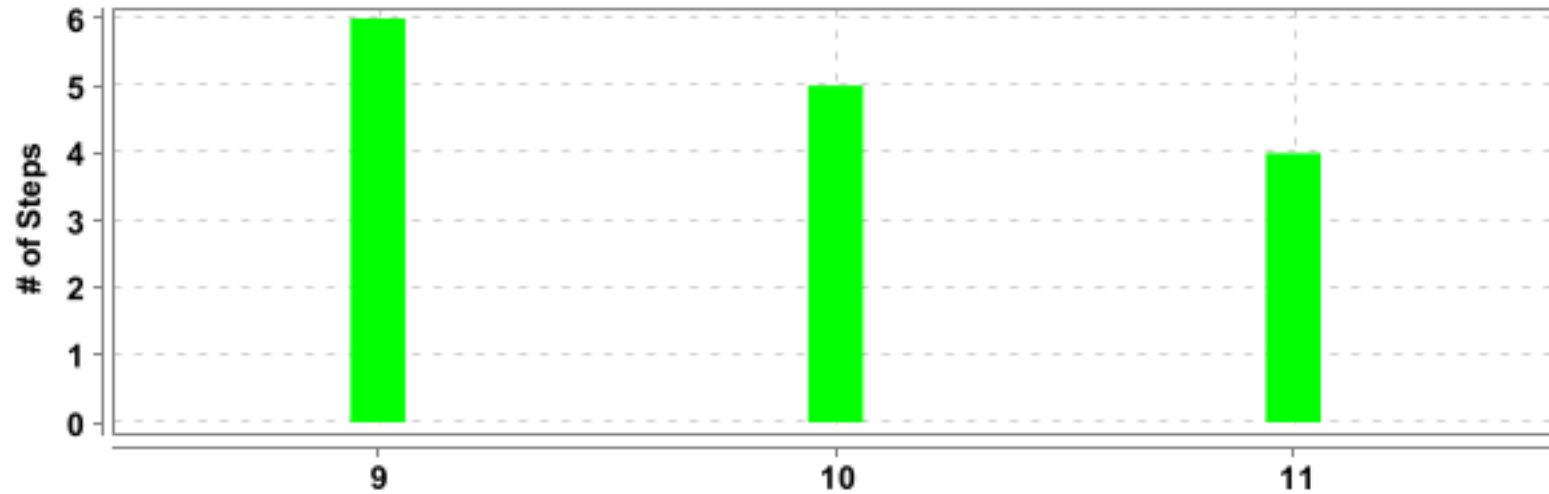




#	Feature Name	T	P	F	S	Duration
1	User Login	3	2	1	0	19.195 s
2	Geolocation Functionality	1	0	1	0	5.720 s
3	User importing a URL to Web view option	2	2	0	0	16.006 s
4	User add product to the basket and goes to checkout page.	5	4	1	0	1 m 8.928 s


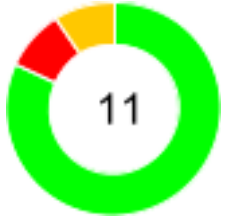


#	Feature Name	Scenario Name	T	P	F	S	Duration
1	<u>User Login</u>	<u>Successful login with valid credentials</u>	3	3	0	0	6.071 s
2	<u>User Login</u>	<u>Successful login with invalid credentials</u>	4	4	0	0	9.367 s
3	<u>User Login</u>	<u>Successful login with invalid credentials - problematic account</u>	4	2	1	1	3.713 s
4	<u>Geolocation Functionality</u>	<u>As a User, I should be able to see the proper values in the Geolocation menu option</u>	3	1	1	1	5.720 s
5	<u>User importing a URL to Web view option</u>	<u>Successful importing of URL to Web view menu option</u>	4	4	0	0	10.085 s
6	<u>User importing a URL to Web view option</u>	<u>Unsuccessful importing of URL to Web view menu option</u>	4	4	0	0	5.907 s
7	<u>User add product to the basket and goes to checkout page.</u>	<u>Remove the selection of the second product</u>	8	8	0	0	11.974 s
8	<u>User add product to the basket and goes to checkout page.</u>	<u>Check buy process of the 2nd product with proper basket value</u>	9	8	1	0	36.934 s

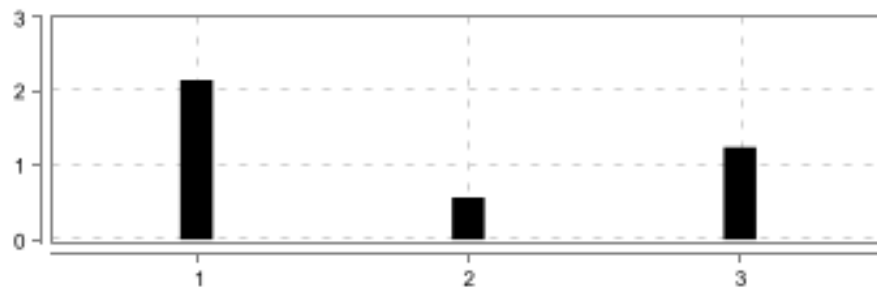



#	Feature Name	Scenario Name	T	P	F	S	Duration
9	<u>User add product to the basket and goes to checkout page.</u>	<u>Check buy process of the 3rd product with not proper basket value</u>	6	6	0	0	8.959 s
10	<u>User add product to the basket and goes to checkout page.</u>	<u>Select the second product and the go back to all products</u>	5	5	0	0	5.772 s
11	<u>User add product to the basket and goes to checkout page.</u>	<u>Verify sorting</u>	4	4	0	0	5.241 s

**User Login**

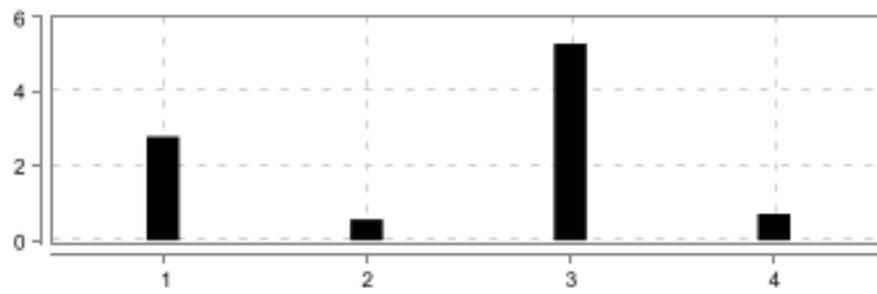

<b>FAILED</b>	<b>DURATION - 19.195 s</b>	Scenarios		Steps	
/ 3:55:27.121 PM // 3:55:46.316 PM /		Total - 3		Total - 11	
		Pass - 2		Pass - 9	
		Fail - 1		Fail - 1	
		Skip - 0		Skip - 1	

**Successful login with valid credentials**

<div>PASSED</div> <div>DURATION - 6.071 s</div>		<div></div>	<div>Steps</div> <div>Total - 3</div> <div>Pass - 3</div> <div>Fail - 0</div> <div>Skip - 0</div>	<div></div>
<div>/ 3:55:27.130 PM // 3:55:33.201 PM /</div>				
<div>User Login</div>				
<div>@Smoke @Regression @SuccessfullyLogin @Login</div>				

#	Step / Hook Details	Status	Duration
1	When I launch the app and I use the standard user	PASSED	2.153 s
2	And I click the log in button	PASSED	0.566 s
3	Then I should be successfully logged in and I should see the product header	PASSED	1.246 s

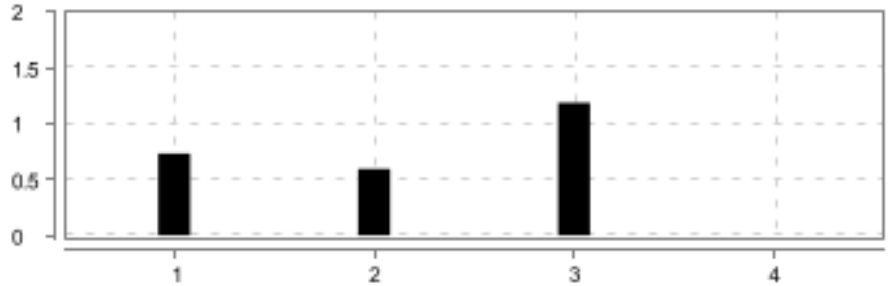

**Successful login with invalid credentials**

<div><div>PASSED</div><div>DURATION - 9.367 s</div></div>		<div></div>	<div><div>Steps</div><div>Total - 4</div><div>Pass - 4</div><div>Fail - 0</div><div>Skip - 0</div></div>	<div></div>
/ 3:55:33.222 PM // 3:55:42.589 PM /				
User Login				
@Smoke @Regression @Login @ErrorMessage				

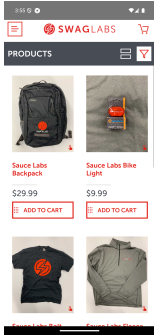
#	Step / Hook Details	Status	Duration
1	When I launch the app and I use the locked user	PASSED	2.789 s
2	And I click the log in button	PASSED	0.567 s

#	Step / Hook Details	Status	Duration
3	When I should not be successfully logged in and I should not be able to see the product header	PASSED	5.290 s
4	Then I should see a an error message about the locked account	PASSED	0.717 s



### Successful login with invalid credentials - problematic account

<b>FAILED</b> DURATION - 3.713 s / 3:55:42.603 PM // 3:55:46.316 PM / User Login @Smoke @Regression @Login @ErrorMessage			Steps Total - 4 Pass - 2 Fail - 1 Skip - 1	
---	--	--	--	---

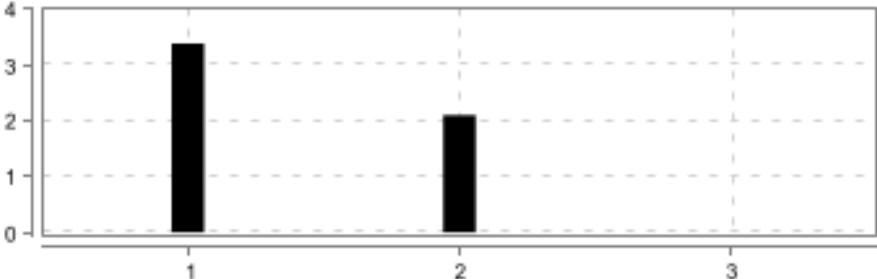

#	Step / Hook Details	Status	Duration
1	When I launch the app and I use the problematic user	PASSED	0.732 s
2	And I click the log in button	PASSED	0.594 s
3	When I should not be successfully logged in and I should not be able to see the product header java.lang.AssertionError: The card should be visible after successful login. at org.junit.Assert.fail(Assert.java:89) at org.junit.Assert.assertTrue(Assert.java:42) at org.junit.Assert.assertFalse(Assert.java:65) at stepDefinitions.LoginSteps.testUnsuccessfullyLogin(LoginSteps.java:31) at ?.I should not be successfully logged in and I should not be able to see the product header(file:///C:/Users/a932987/Downloads/sample-app-mobile-2.7.1/sample-app-mobile-2.7.1/Betsson_assignment_18_1_25/src/test/java/features/01_login.feature:25) * Not displayable characters are replaced by '?'.	FAILED	1.187 s
4	Then I should see a an error message about the problematic account	SKIPPED	0.000 s
	AFTER - hooks.Hooks.takeScreenshot(io.cucumber.java.Scenario)	PASSED	1.197 s
	Successful login with invalid credentials - problematic account		

#	Step / Hook Details	Status	Duration
			

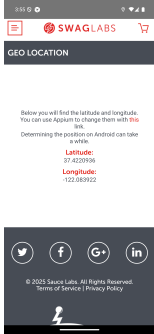
### Geolocation Functionality

<b>FAILED</b>	DURATION - 5.720 s	Scenarios Total - 1 Pass - 0 Fail - 1 Skip - 0		Steps Total - 3 Pass - 1 Fail - 1 Skip - 1	
/ 3:55:46.346 PM // 3:55:52.066 PM /					

### As a User, I should be able to see the proper values in the Geolocation menu option

<b>FAILED</b>	DURATION - 5.720 s		Steps Total - 3 Pass - 1 Fail - 1 Skip - 1	
/ 3:55:46.346 PM // 3:55:52.066 PM /				
Geolocation Functionality				
@Smoke @Regression				

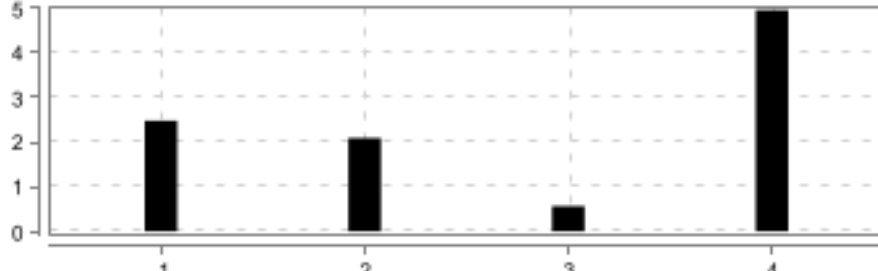
#	Step / Hook Details	Status	Duration
1	And I click the Geolocation menu option	PASSED	3.383 s
2	Then I should see Longitude value equals to "37.4219983"	FAILED	2.100 s
	org.junit.ComparisonFailure: The Latitude value is not correct for the particular user. expected:<37.42[20936]> but was:<37.42[19983]> at org.junit.Assert.assertEquals(Assert.java:117) at stepDefinitions.GeolocationSteps.checkLongitudeValue(GeolocationSteps.java:18) at ?.I should see Longitude value equals to "37.4219983"(file:///C:/Users/a932987/Downloads/sample-app-mobile-2.7.1/sample-app-mobile-2.7.1/Betsson_assignment_18_1_25/src/test/java/features/02_menu_Geolocation.feature:10)		

#	Step / Hook Details	Status	Duration
	* Not displayable characters are replaced by '?'. And I should see Latitude value equals to "-122.084"	SKIPPED	0.000 s
3	AFTER - hooks.Hooks.takeScreenshot(io.cucumber.java.Scenario) As a User, I should be able to see the proper values in the Geolocation menu option	PASSED	0.232 s
			

## User importing a URL to Web view option

PASSED	DURATION - 16.006 s	Scenarios Total - 2 Pass - 2 Fail - 0 Skip - 0	2	Steps Total - 8 Pass - 8 Fail - 0 Skip - 0	8
/ 3:55:52.086 PM // 3:56:08.092 PM /					

## Successful importing of URL to Web view menu option

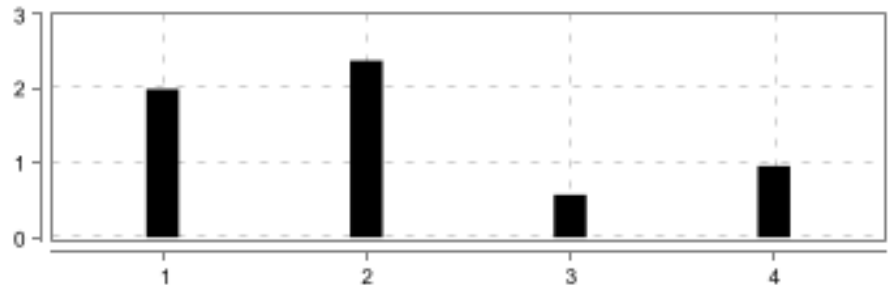

PASSED	DURATION - 10.085 s		4
/ 3:55:52.086 PM // 3:56:02.171 PM /			
User importing a URL to Web view option			
@Regression			

#	Step / Hook Details	Status	Duration
1	When I click the Web view menu option	PASSED	2.476 s
2	And I add a URL to the field	PASSED	2.088 s




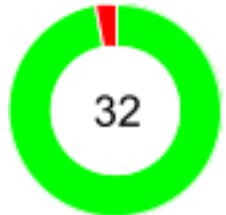
#	Step / Hook Details	Status	Duration
3	And I click the go to site button	PASSED	0.563 s
4	Then I should be able to redirect to the particular URL	PASSED	4.954 s

### Unsuccessful importing of URL to Web view menu option

<div>PASSED</div> <div>DURATION - 5.907 s</div>	<div></div>	<div>Steps</div> <div>Total - 4</div> <div>Pass - 4</div> <div>Fail - 0</div> <div>Skip - 0</div>	<div></div>
<div>/ 3:56:02.185 PM // 3:56:08.092 PM /</div>			
<div>User importing a URL to Web view option</div>			
<div>@Regression</div>			

#	Step / Hook Details	Status	Duration
1	When I click the Web view menu option	PASSED	1.994 s
2	And I add an invalid URL to the field	PASSED	2.376 s
3	And I click the go to site button	PASSED	0.573 s
4	Then I should see an error message about the invalid URL	PASSED	0.961 s

### User add product to the basket and goes to checkout page.

<div>FAILED</div> <div>DURATION - 1 m 8.928 s</div>		<div>Scenarios</div> <div>Total - 5</div> <div>Pass - 4</div> <div>Fail - 1</div> <div>Skip - 0</div>	<div></div>	<div>Steps</div> <div>Total - 32</div> <div>Pass - 31</div> <div>Fail - 1</div> <div>Skip - 0</div>	<div></div>
/ 3:56:08.126 PM // 3:57:17.054 PM /					

### Remove the selection of the second product


<div>PASSED</div> <div>DURATION - 11.974 s</div>	<div><table border="1"><thead><tr><th>Step</th><th>Duration (s)</th></tr></thead><tbody><tr><td>1</td><td>0.2</td></tr><tr><td>2</td><td>1.7</td></tr><tr><td>3</td><td>1.8</td></tr><tr><td>4</td><td>4.6</td></tr><tr><td>5</td><td>1.3</td></tr><tr><td>6</td><td>0.3</td></tr><tr><td>7</td><td>1.8</td></tr><tr><td>8</td><td>0.2</td></tr></tbody></table></div>	Step	Duration (s)	1	0.2	2	1.7	3	1.8	4	4.6	5	1.3	6	0.3	7	1.8	8	0.2	<div>Steps</div> <div>Total - 8</div> <div>Pass - 8</div> <div>Fail - 0</div> <div>Skip - 0</div>	<div><div>8</div></div>
Step		Duration (s)																			
1		0.2																			
2		1.7																			
3	1.8																				
4	4.6																				
5	1.3																				
6	0.3																				
7	1.8																				
8	0.2																				
<div>/ 3:56:08.126 PM // 3:56:20.100 PM /</div>																					
<div>User add product to the basket and goes to checkout page.</div>																					
<div>@Smoke @Regression</div>																					

#	Step / Hook Details	Status	Duration
1	When I click to menu	PASSED	0.207 s
2	And I choose the all items option	PASSED	1.721 s
3	And I click to the second product	PASSED	1.850 s
4	And I scroll down and click to the add to card button	PASSED	4.593 s
5	And I click to the basket in order to see my second product selected and the number 1 of it	PASSED	1.306 s
6	Then I should see the remove button	PASSED	0.278 s
7	When I click to remove button and the product should be disappeared from the list	PASSED	1.808 s
8	Then I click to the basket in order to see my selected product and the number -1 as a basket value	PASSED	0.200 s

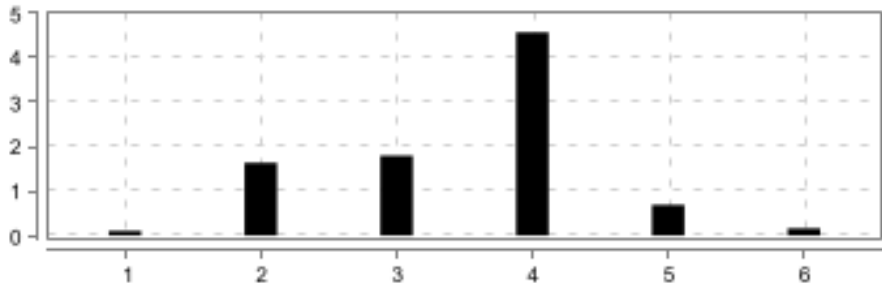

### Check buy process of the 2nd product with proper basket value

<div>FAILED</div>	<div>DURATION - 36.934 s</div>	<div><table border="1"><thead><tr><th>Step</th><th>Duration (s)</th></tr></thead><tbody><tr><td>1</td><td>0.5</td></tr><tr><td>2</td><td>1.6</td></tr><tr><td>3</td><td>1.8</td></tr><tr><td>4</td><td>4.4</td></tr><tr><td>5</td><td>0.4</td></tr><tr><td>6</td><td>0.4</td></tr><tr><td>7</td><td>1.2</td></tr><tr><td>8</td><td>10.6</td></tr><tr><td>9</td><td>15.2</td></tr></tbody></table></div>	Step	Duration (s)	1	0.5	2	1.6	3	1.8	4	4.4	5	0.4	6	0.4	7	1.2	8	10.6	9	15.2	<div>Steps</div> <div>Total - 9</div> <div>Pass - 8</div> <div>Fail - 1</div> <div>Skip - 0</div>	<div><div>9</div></div>
Step	Duration (s)																							
1	0.5																							
2	1.6																							
3	1.8																							
4	4.4																							
5	0.4																							
6	0.4																							
7	1.2																							
8	10.6																							
9	15.2																							
<div>/ 3:56:20.115 PM // 3:56:57.049 PM /</div>																								
<div>User add product to the basket and goes to checkout page.</div>																								
<div>@Smoke @Regression</div>																								

#	Step / Hook Details	Status	Duration
1	When I click to menu	PASSED	0.532 s
2	And I choose the all items option	PASSED	1.649 s
3	And I click to the second product	PASSED	1.781 s
4	And I scroll down and click to the add to card button	PASSED	4.453 s
5	Then I should see the remove button	PASSED	0.670 s
6	And I click to the basket in order to see my selected product and the number 1 as a basket value	PASSED	0.374 s
7	When I click to checkout button	PASSED	1.253 s

#	Step / Hook Details	Status	Duration
8	And I fill the required fields and click the finish button	PASSED	10.785 s
9	And I should see the successful message of my purchase  org.junit.ComparisonFailure: The success message of the checkout is not the expected expected:<[THANK YOU FOR YOU ORDER]> but was:<[]> at org.junit.Assert.assertEquals(Assert.java:117) at stepDefinitions.ProductsSteps.checkTheSuccessfulMsgOfThePurchase(ProductsSteps.java:67) at ?.I should see the successful message of my purchase(file:///C:/Users/a932987/Downloads/sample-app-mobile-2.7.1/sample-app-mobile-2.7.1/Betsson_assignment_18_1_25/src/test/java/features/04_products.feature:25) * Not displayable characters are replaced by '?'.  AFTER - hooks.Hooks.takeScreenshot(io.cucumber.java.Scenario)	FAILED	15.179 s
	Check buy process of the 2nd product with proper basket value  	PASSED	0.255 s

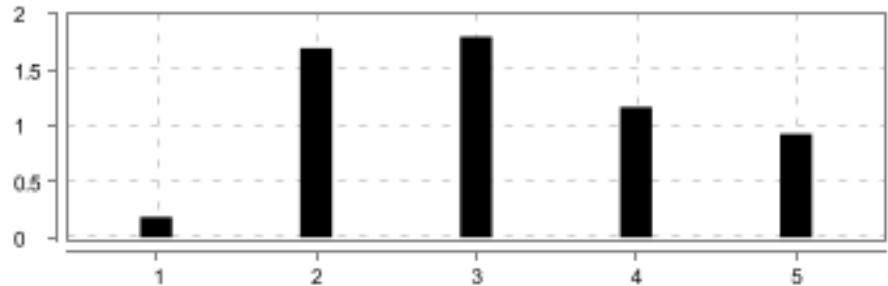

## Check buy process of the 3rd product with not proper basket value

PASSED	DURATION - 8.959 s		Steps Total - 6 Pass - 6 Fail - 0 Skip - 0	
/ 3:56:57.058 PM // 3:57:06.017 PM /				
User add product to the basket and goes to checkout page.				
@Smoke @Regression				

#	Step / Hook Details	Status	Duration
1	When I click to menu	PASSED	0.103 s
2	And I choose the all items option	PASSED	1.636 s
3	And I click to the third product	PASSED	1.796 s
4	And I scroll down and click to the add to card button	PASSED	4.570 s

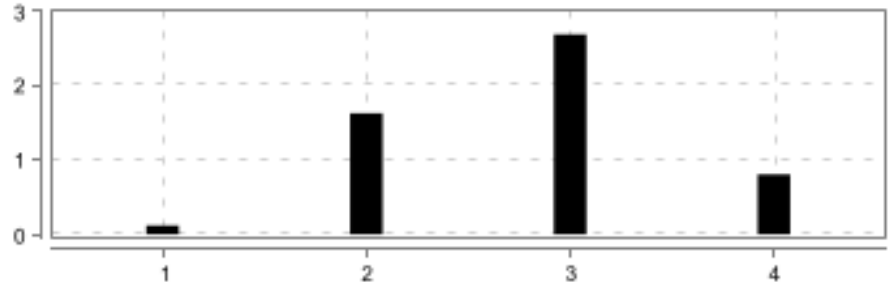

#	Step / Hook Details	Status	Duration
5	Then I should see the remove button	PASSED	0.690 s
6	And I click to the basket in order to see my second product and the number 2 as a basket value	PASSED	0.160 s

### Select the second product and the go back to all products

PASSED	DURATION - 5.772 s		Steps Total - 5 Pass - 5 Fail - 0 Skip - 0	
/ 3:57:06.035 PM // 3:57:11.807 PM /				
User add product to the basket and goes to checkout page.				
@Smoke @Regression				

#	Step / Hook Details	Status	Duration
1	When I click to menu	PASSED	0.181 s
2	And I choose the all items option	PASSED	1.696 s
3	And I click to the second product	PASSED	1.798 s
4	When I click the back to products button	PASSED	1.167 s
5	Then I should be able to see the second product	PASSED	0.926 s

### Verify sorting

PASSED		DURATION - 5.241 s			Steps Total - 4 Pass - 4 Fail - 0 Skip - 0			
/ 3:57:11.813 PM // 3:57:17.054 PM /								
User add product to the basket and goes to checkout page.								
@Smoke @Regression								

#	Step / Hook Details	Status	Duration
1	When I click to menu	PASSED	0.121 s
2	And I choose the all items option	PASSED	1.628 s
3	And I click to sorting icon	PASSED	2.686 s
4	Then I see the price with "7.99" should be sorted as first	PASSED	0.805 s