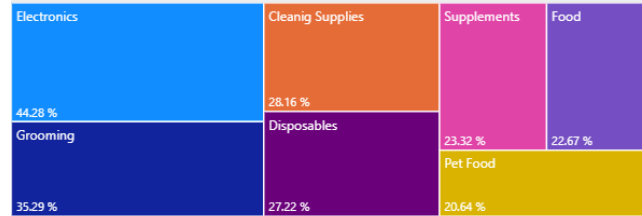


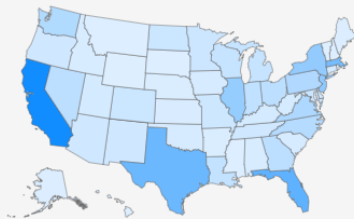
Executive Summary

Description All	24.40K Count of Description	\$1.55M Total Sales	\$427.34K Total Profit (Baseline)	27.50 % Profit %
--------------------	--------------------------------	------------------------	--------------------------------------	---------------------

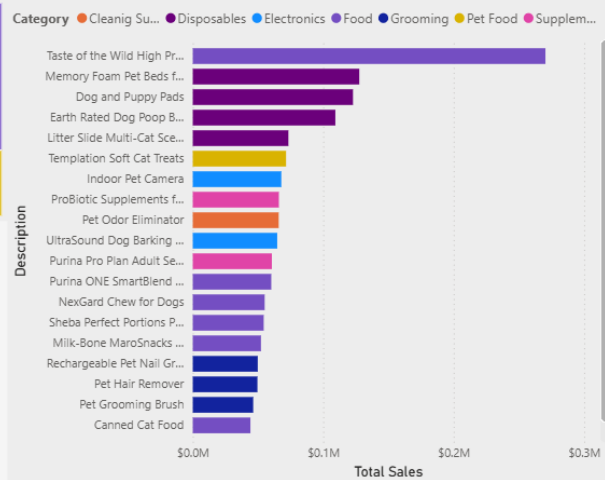
Profit % by Category



Total Sales by State



Total Sales by Description and Category



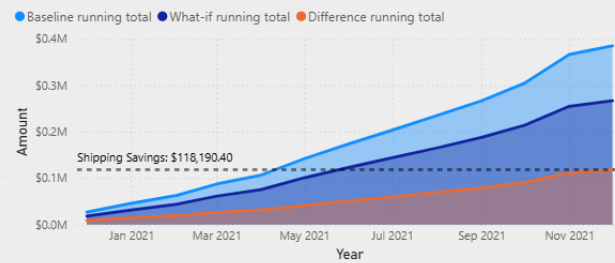
Shipping Metrics

What-if quantity 11	\$385.15K Shipping (Baseline)	\$266.96K Shipping (What-if)	\$118.19K Shipping (Difference)
------------------------	----------------------------------	---------------------------------	------------------------------------

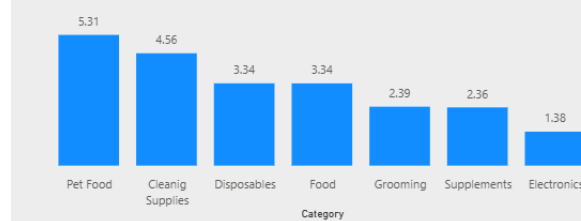
Impact of Shipped Quantity on Shipping Costs by Product



Impact of Shipped Quantity on Shipping Costs



Average Quantity by Category



Shipping Cost by State and Region

