

10781

Total number of cars

22 733

Average Price

20 462

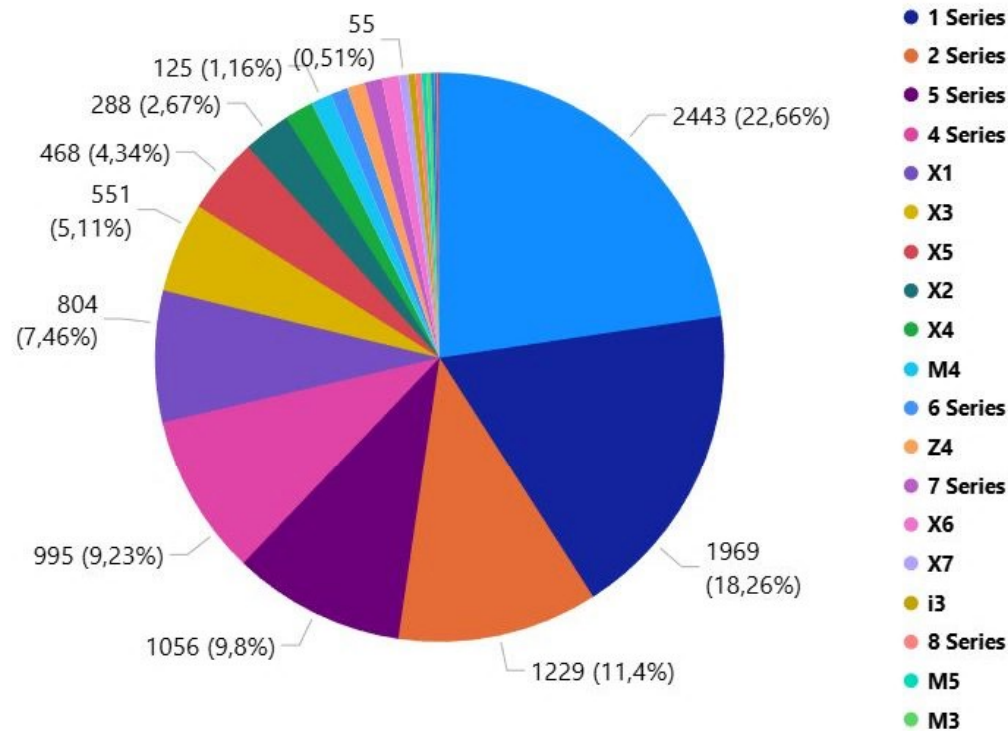
Median Price

25 497

Average Mileage

Model	Number of Models	AVG Price	AVG Mileage	Median Price by Model
3 Series	2443	19 880,86	31 858,37	18 299,00
1 Series	1969	15 821,67	27 916,20	14 800,00
2 Series	1229	19 539,37	17 042,60	19 980,00
5 Series	1056	22 537,43	30 761,41	22 996,50
4 Series	995	22 498,42	21 786,54	21 975,00
X1	804	19 816,56	25 390,62	19 042,50
X3	551	27 758,31	26 768,93	29 357,00
X5	468	39 651,20	24 837,01	44 151,00
X2	288	28 486,66	4 426,24	27 989,50
X4	179	32 721,34	20 409,89	34 995,00
M4	125	43 274,23	10 622,00	43 480,00
6 Series	108	24 354,37	31 685,21	22 854,00
Z4	108	27 001,94	14 817,60	30 995,00
7 Series	106	36 934,32	23 687,27	37 224,50
X6	106	43 838,61	19 614,04	40 207,00
X7	55	69 842,76	5 271,07	69 146,00
i3	43	18 667,12	30 856,49	19 300,00
8 Series	39	63 997,79	3 832,90	61 898,00
M5	29	57 760,00	14 752,86	63 980,00
M3	27	30 229,78	40 023,56	31 000,00
M2	21	43 140,33	4 656,86	44 990,00
i8	17	57 012,59	17 193,18	57 870,00
M6	8	32 190,00	36 553,63	33 823,50
Z3	7	5 826,43	52 318,71	3 995,00

Number of Models



Models

- 3 Series
- 1 Series
- 2 Series
- 5 Series
- 4 Series
- X1
- X3
- X5
- X2
- X4
- M4
- 6 Series
- Z4
- 7 Series
- X6
- X7
- i3
- 8 Series
- M5
- M3

Sheet 1

Sheet 2

Sheet 3

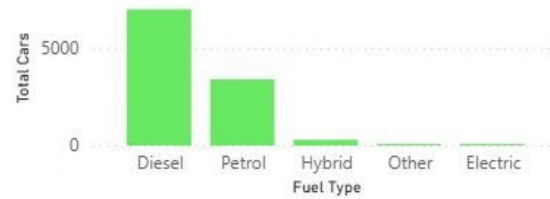
Insights



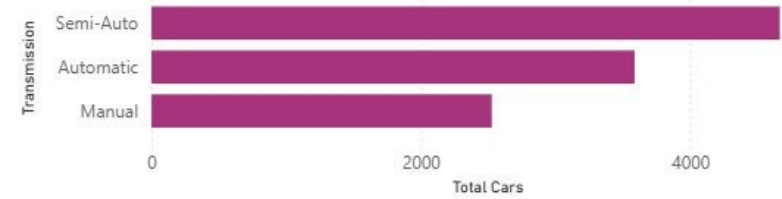
### Age of the car



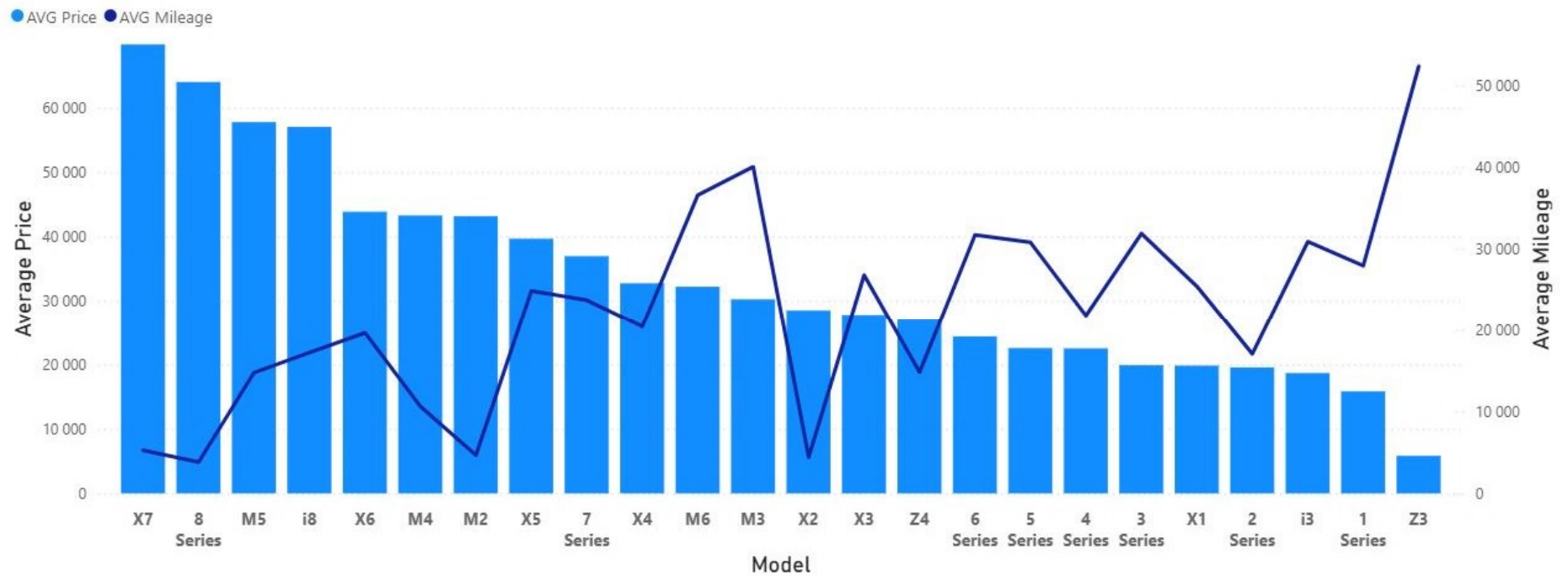
### Total Cars by Fuel Type



### Transmission Types Count



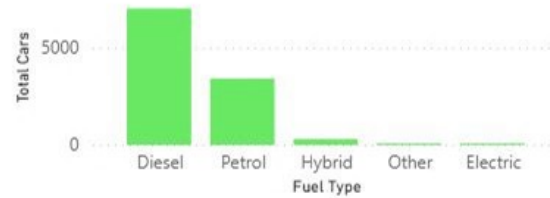
### Average Price and Average Mileage by Model



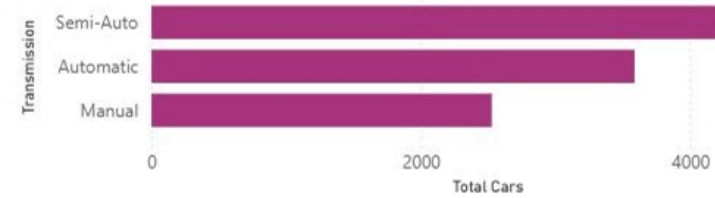
### Age of the car



### Total Cars by Fuel Type

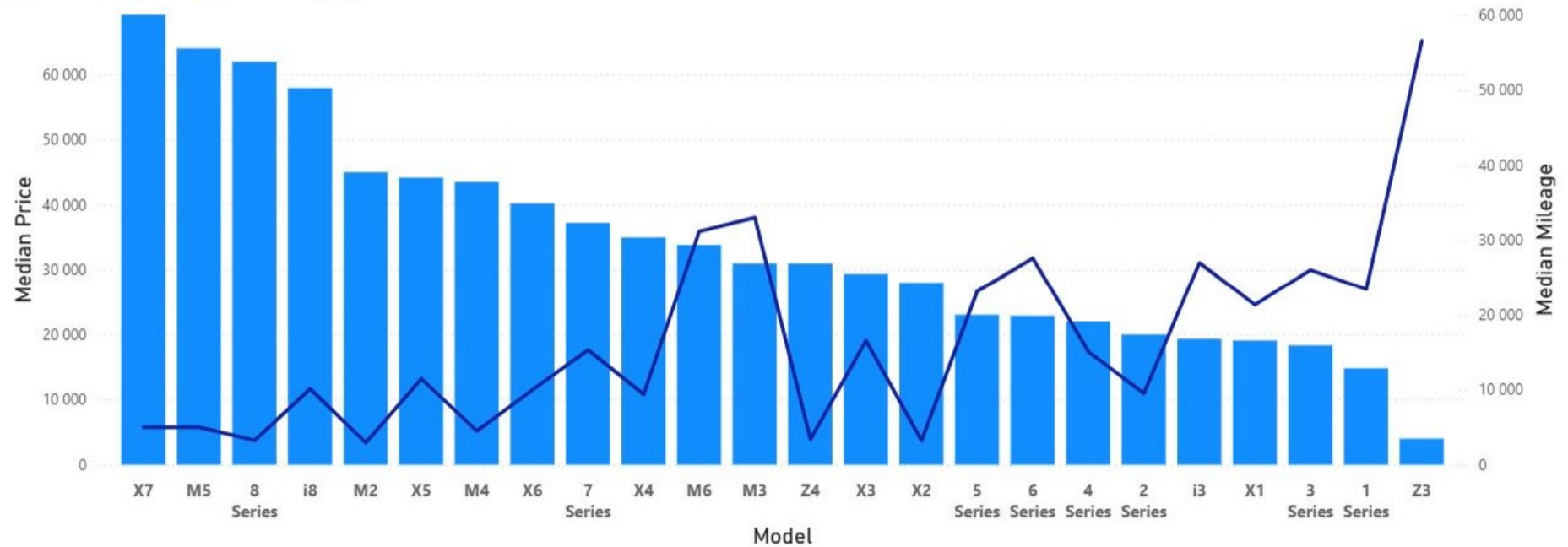


### Transmission Types Count



### Median Price and Median Mileage by Model

● Median Price by Model ● Median Mileage by Model



# Conclusions and Insights

The most common models are the 3 Series, 1 Series, 2 Series, 5 Series, and 4 Series. The most expensive models, by average and median value, are the X7, 8 Series, and M5.

Cars are predominantly from 2014–2020. Peak in 2019 and 2017. Older models (1996–2000) are rare (1–4 units per year).

Diesel dominates (7,027 units, 65%), followed by Petrol (3,417, 32%), and Hybrid is rare (298). Semi-Auto (4,666) and Automatic (3,588) are more popular than Manual (2,527). However, cars older than 16 years are mostly Petrol and Manual.

Low Mileage correlates with high Price. The Average Price falls as Mileage increases.

\*\*\*