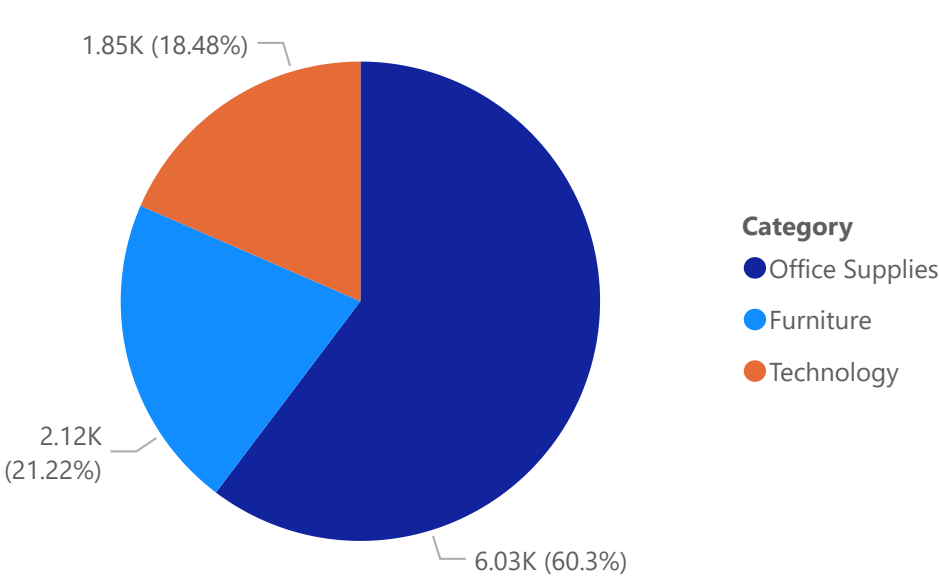
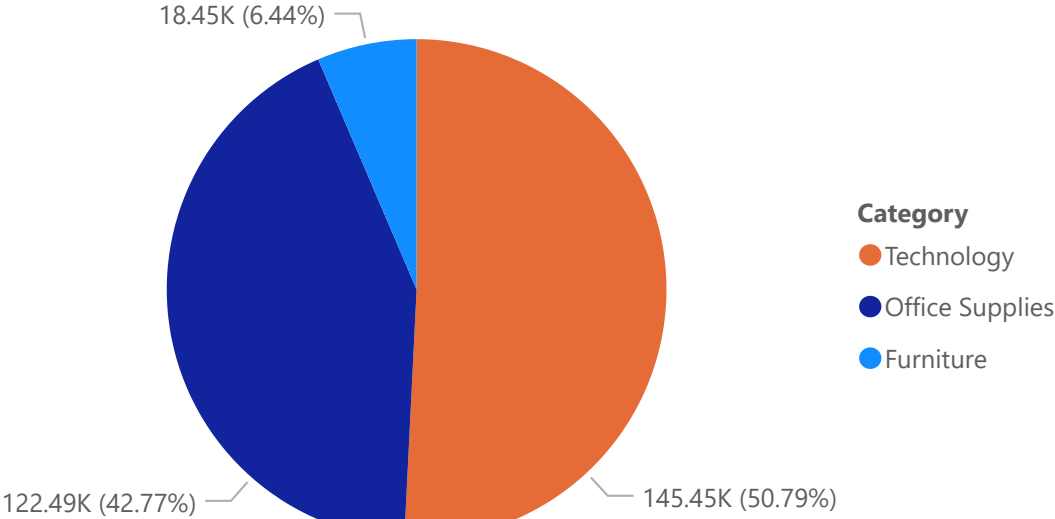


Count of State by Category

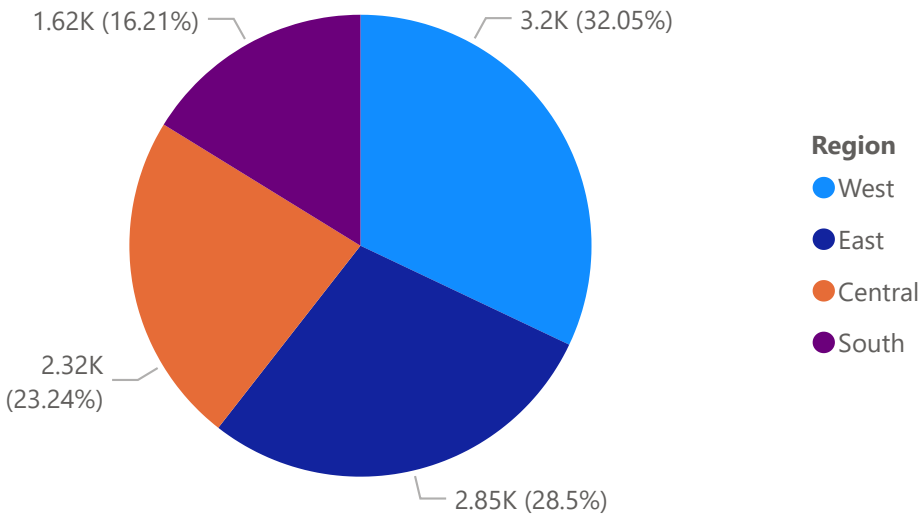


Profit by Category

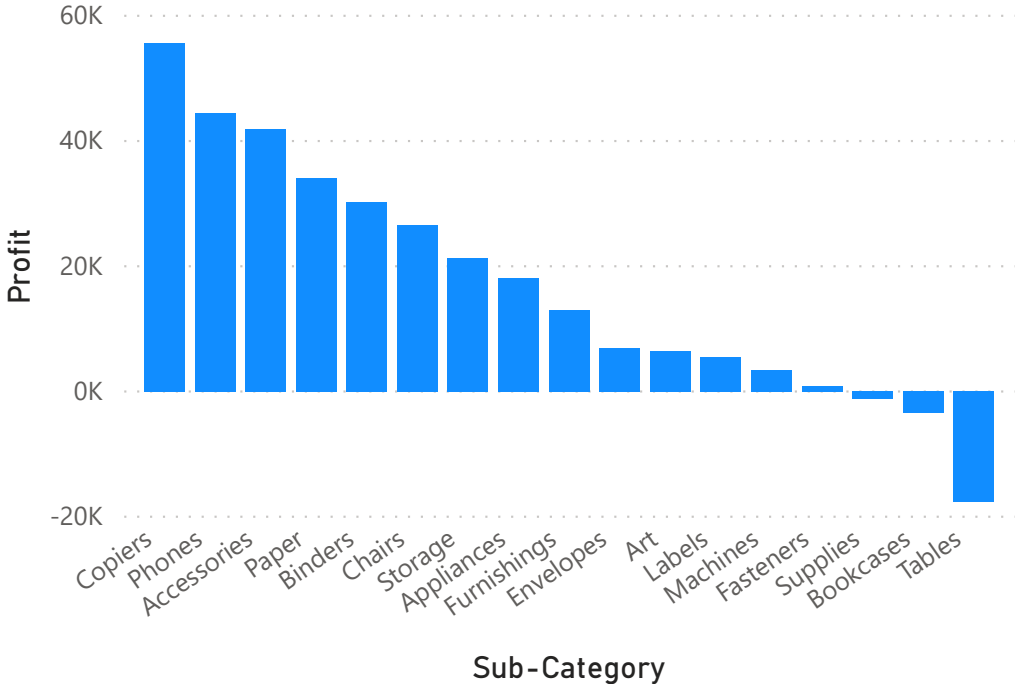


Customer Name	Sales	Year
Raymond Buch	14,203.28	2018
Tom Ashbrook	13,723.50	2018
Hunter Lopez	10,522.55	2018
Seth Vernon	8,459.94	2018
Grant Thornton	8,167.42	2018
Helen Wasserman	8,166.35	2018
Todd Sumrall	6,702.29	2018
Rick Wilson	6,193.45	2018
Pete Kriz	5,979.14	2018
Karen Ferguson	5,825.46	2018

Count of State by Region



Profit by Sub-Category



Customer Name	Profit	Year
Raymond Buch	6,780.90	2018
Hunter Lopez	5,045.86	2018
Tom Ashbrook	4,599.21	2018
Helen Wasserman	1,946.69	2018
Rick Wilson	1,660.84	2018
Pete Kriz	1,617.40	2018
Seth Vernon	1,570.39	2018
Todd Sumrall	1,218.01	2018
Grant Thornton	-3,825.34	2018

Customer Name	Profit	Year
Grant Thornton	-3,825.34	2018
Sharelle Roach	-3,391.41	2018
Henry Goldwyn	-2,971.38	2018
Nathan Cano	-2,330.27	2018
David Bremer	-1,136.72	2018
Skye Norling	-1,130.44	2018
Dan Campbell	-1,129.12	2018
Tom Prescott	-1,060.80	2018
Dean percer	-1,031.13	2018
Joseph Airdo	-1,031.01	2018